



Donald W. Reynolds Razorback Stadium North End Zone Addition and Stadium Updates

**JUNE 2016** 

DONALD W. REYNOLDS RAZORBACK STADIUM



## **Athletic Department current financial position:**

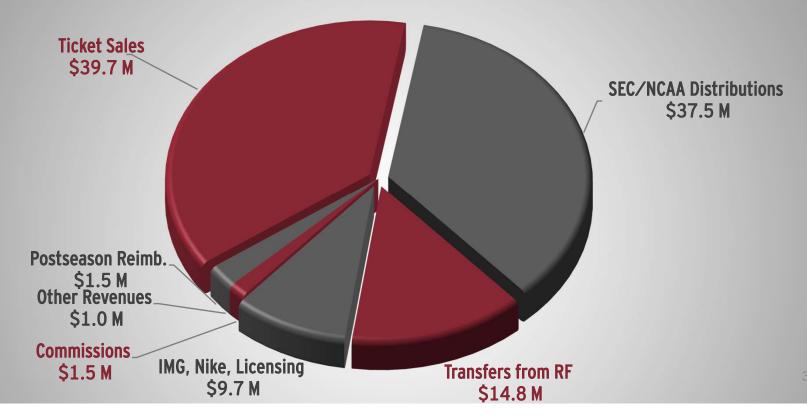
- The Department of Athletics is in the strongest financial position in our history
- Athletic revenues are over \$100M and projected to remain strong
- Athletic debt is low and on an accelerated payback schedule
- Financial reserves have been established

### **Razorback Athletics:**

- Fiscally sound and self supporting
- No student fees or direct University funding
- > Provide funding back to campus
- > Position to strategically invest in Athletic projects and initiatives

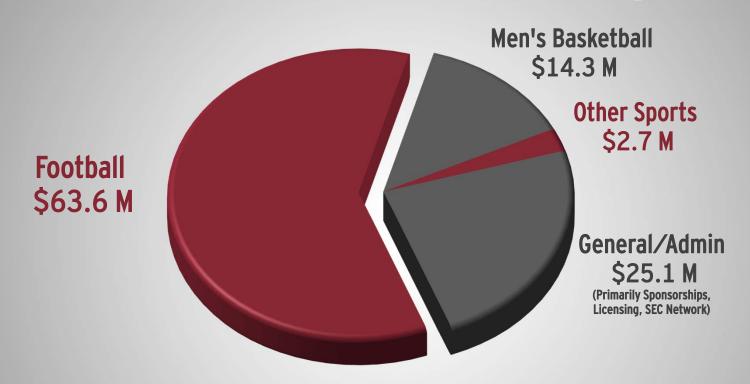


## 2016-17 ATHLETIC REVENUE BUDGET - \$105.7M





## 2016-17 ATHLETIC REVENUE BUDGET - \$105.7M



## ATHLETIC DEPARTMENT DEBT

	2016	2022	<u>2028</u>
TOTAL DEBT	\$56M	\$13M	\$ 0
ANNUAL DEBT SERVICE	\$10M	\$ 4M	\$ 0

Over next six years, Athletics will retire debt from the 2000 stadium renovation and expansion; and the Fred W. Smith Football Center project.

Funding of \$6M becomes available in 2022 to support new debt service.



SEC Athletic Program \$292.7M \$23.9M  SEC Athletic Program \$275.8M \$22.0M  SEC Athletic Program \$207.6M \$15.0M  SEC Athletic Program \$159.2M \$19.9M  SEC Athletic Program \$151.3M \$11.8M  SEC Athletic Program \$116.5M \$9.1M  SEC Athletic Program \$100.2M \$11.7M  SEC Athletic Program \$99.4M \$11.4M  SEC Athletic Program \$95.2M \$14.2M  SEC Athletic Program \$95.2M \$5.8M  SEC Athletic Program \$91.5M \$7.5M  SEC Athletic Program \$91.5M \$7.5M  SEC Athletic Program \$91.5M \$7.5M  SEC Athletic Program \$90.5M \$7.5M  SEC Athletic Program \$90.5M \$7.5M  SEC Athletic Program \$91.5M \$7.5M  SEC Athletic Program \$70.5M \$7.5M  SEC Athletic Program \$70.5M \$7.0M  Arkansas \$50.5M \$9.9M  SEC Athletic Program \$10.6M \$1.1M			
SEC Athletic Program \$275.8M \$22.0M  SEC Athletic Program \$207.6M \$15.0M  SEC Athletic Program \$159.2M \$19.9M  SEC Athletic Program \$151.3M \$11.8M  SEC Athletic Program \$116.5M \$9.1M  SEC Athletic Program \$100.2M \$11.7M  SEC Athletic Program \$99.4M \$11.4M  SEC Athletic Program \$95.2M \$14.2M  SEC Athletic Program \$95.2M \$5.8M  SEC Athletic Program \$91.5M \$7.5M  SEC Athletic Program \$76.5M \$7.0M  Arkansas \$56.5M \$9.9M		TOTAL DEBT	DEBT SERVICE
SEC Athletic Program \$207.6M \$15.0M SEC Athletic Program \$159.2M \$19.9M SEC Athletic Program \$151.3M \$11.8M SEC Athletic Program \$116.5M \$9.1M SEC Athletic Program \$100.2M \$11.7M SEC Athletic Program \$99.4M \$11.4M SEC Athletic Program \$95.2M \$14.2M SEC Athletic Program \$95.2M \$5.8M SEC Athletic Program \$91.5M \$7.5M SEC Athletic Program \$91.5M \$7.5M SEC Athletic Program \$91.5M \$7.5M SEC Athletic Program \$91.5M \$7.0M Arkansas \$56.5M \$9.9M	SEC Athletic Program	\$292.7M	\$23.9M
SEC Athletic Program \$159.2M \$19.9M SEC Athletic Program \$151.3M \$11.8M SEC Athletic Program \$116.5M \$9.1M SEC Athletic Program \$100.2M \$11.7M SEC Athletic Program \$99.4M \$11.4M SEC Athletic Program \$95.2M \$14.2M SEC Athletic Program \$92.2M \$5.8M SEC Athletic Program \$91.5M \$7.5M SEC Athletic Program \$76.5M \$7.0M Arkansas \$56.5M \$9.9M	SEC Athletic Program	\$275.8M	\$22.0M
SEC Athletic Program \$151.3M \$11.8M  SEC Athletic Program \$116.5M \$9.1M  SEC Athletic Program \$100.2M \$11.7M  SEC Athletic Program \$99.4M \$11.4M  SEC Athletic Program \$95.2M \$14.2M  SEC Athletic Program \$92.2M \$5.8M  SEC Athletic Program \$91.5M \$7.5M  SEC Athletic Program \$76.5M \$7.0M  Arkansas \$56.5M \$9.9M	SEC Athletic Program	\$207.6M	\$15.0M
SEC Athletic Program \$116.5M \$ 9.1M SEC Athletic Program \$100.2M \$11.7M SEC Athletic Program \$ 99.4M \$11.4M SEC Athletic Program \$ 95.2M \$14.2M SEC Athletic Program \$ 92.2M \$ 5.8M SEC Athletic Program \$ 91.5M \$ 7.5M SEC Athletic Program \$ 76.5M \$ 7.0M Arkansas \$ 56.5M \$ 9.9M	SEC Athletic Program	\$159.2M	\$19.9M
SEC Athletic Program \$100.2M \$11.7M  SEC Athletic Program \$99.4M \$11.4M  SEC Athletic Program \$95.2M \$14.2M  SEC Athletic Program \$92.2M \$5.8M  SEC Athletic Program \$91.5M \$7.5M  SEC Athletic Program \$76.5M \$7.0M  Arkansas \$56.5M \$9.9M	SEC Athletic Program	\$151.3M	\$11.8M
SEC Athletic Program \$ 99.4M \$11.4M SEC Athletic Program \$ 95.2M \$14.2M SEC Athletic Program \$ 92.2M \$ 5.8M SEC Athletic Program \$ 91.5M \$ 7.5M SEC Athletic Program \$ 76.5M \$ 7.0M Arkansas \$ 56.5M \$ 9.9M	SEC Athletic Program	\$116.5M	\$ 9.1M
SEC Athletic Program \$ 95.2M \$14.2M SEC Athletic Program \$ 92.2M \$ 5.8M SEC Athletic Program \$ 91.5M \$ 7.5M SEC Athletic Program \$ 76.5M \$ 7.0M Arkansas \$ 56.5M \$ 9.9M	SEC Athletic Program	\$100.2M	\$11.7M
SEC Athletic Program \$ 92.2M \$ 5.8M SEC Athletic Program \$ 91.5M \$ 7.5M SEC Athletic Program \$ 76.5M \$ 7.0M Arkansas \$ 56.5M \$ 9.9M	SEC Athletic Program	\$ 99.4M	\$11.4M
SEC Athletic Program \$ 91.5M \$ 7.5M SEC Athletic Program \$ 76.5M \$ 7.0M Arkansas \$ 56.5M \$ 9.9M	SEC Athletic Program	\$ 95.2M	\$14.2M
SEC Athletic Program \$ 76.5M \$ 7.0M Arkansas \$ 56.5M \$ 9.9M	SEC Athletic Program	\$ 92.2M	\$ 5.8M
Arkansas \$ 56.5M \$ 9.9M	SEC Athletic Program	\$ 91.5M	\$ 7.5M
	SEC Athletic Program	\$ 76.5M	\$ 7.0M
SEC Athletic Program \$ 10.6M \$ 1.1M	Arkansas	\$ 56.5M	\$ 9.9M
	SEC Athletic Program	\$ 10.6M	\$ 1.1M

\*Source SEC Schools June 2016

### 2015 Football Season Ticket Sales

Suites	100% sold
South Outdoor Club	99% sold
South Indoor Club	99% sold
East Outdoor Club	99% sold
East Indoor Club	90% sold
Red Zone	99% sold
Stadium Lower Level	98% sold

# PRELIMINARY FINANCING PLANS



\$160M	Cost of North End Zone Addition and Stadium Updates
\$ 10M	Athletic funding of design and pre-construction
\$ 10M	Razorback Foundation reserves (if necessary)
\$ 20M	Commitments for capital contributions to new suites
\$120M	Bond proceeds paid back with Athletic revenues

No State Funding, No City/County Funding, No University Funding, No Student Fees

# PRELIMINARY FINANCING PLANS



### Structure of Bond Issue:

- > Bonds will be paid back over a 20-year period entirely with Athletic ticket sales revenues and additional revenues available from the payoff of current debt
- > The Department will save over \$40M compared to a 30-year amortization

## Requirements for Athletic Bond Issues and Pledged Revenues:

- Arkansas Department of Higher Education requirement that Athletic revenues should be no less than 120% of annual debt service
- Athletic bond indenture requirement that Athletic revenues should be no less than 115% of annual debt service
- > Total current Athletic revenues are over 900% of annual debt service
- Athletic revenues are currently well above, and are projected to remain well above, the required ratios

# PRELIMINARY FINANCING PLANS

	FOOTBALL TICKET SALES REVENUE	AVAILABLE FUNDS FROM RETIRING DEBT	TOTAL AVAILABLE FUNDS	PROJECT DEBT SERVICE
YEARS 1-5	\$10.2M		\$10.2M	\$4.2M
YEARS 6-20	\$10.2M	\$6.0M	\$16.2M	\$11.0M
20 YR TERM	\$204M	\$90M	\$294M	\$186M

Net revenues <u>after debt service payments</u> are projected to be over **\$5M** per year, and **\$108M** over the 20-year period.

These funds will allow us to continue providing a high level of support for our program, and to maintain the self-supporting financial model of Razorback Athletics.

## PRELIMINARY DESIGN NEZ ADDITION






## PRELIMINARY DESIGN NEZ ADDITION





## PRELIMINARY DESIGN NEZ ADDITION









Donald W. Reynolds Razorback Stadium North End Zone Addition and Stadium Updates

**JUNE 2016** 

DONALD W. REYNOLDS RAZORBACK STADIUM