

# KANSAS Baseball Game Notes

8 College World Series Appearances • 6 NCAA Super Regional Appearances 28 NCAA Tournament Appearances • 2 SEC Regular Season Titles • 4 SEC Western Division Titles

#### '17 SCHEDULE & RESULTS

FEBRUA	RY	
17	MIAMI (OHIO)	3 p.m.
18	MIAMI (OHIO)	Noon
19	MIAMI (OHIO)	1 p.m.
24	BRYANT	3 p.m.
25	BRYANT	2 p.m.
<b>26</b> 28	BRYANT at Louisiana Tech	1 p.m.
MARCH	at Louisidila fecil	6 p.m.
1	at Louisiana Tech	3 p.m.
3	vs. Arizona (Frisco, Texas)	4 p.m.
4	vs. Nebraska (Frisco, Texas)	7:30 p.m.
5	vs. Oklahoma St. (Frisco Texas)	3:30 p.m.
7	ULM	3 p.m.
8	ULM DUODE ISLAND	3 p.m.
10 11	RHODE ISLAND	3 p.m.
12	RHODE ISLAND RHODE ISLAND	2 p.m.
14	ALCORN ST.	1 p.m. 6:30 p.m.
15	ALCORN ST.	3 p.m.
17	MISSISSIPPI ST.*	6:30 p.m.
18	MISSISSIPPI ST.*	7 p.m.
19	MISSISSIPPI ST.*	1 p.m.
22	NEW ORLEANS	6 p.m.
24	at Missouri*	6:30 p.m.
25	at Missouri*	2 p.m.
26	at Missouri*	1 p.m.
29	GRAMBLING ST.	6:30 p.m.
31 <b>APRIL</b>	at Alabama*	6 p.m.
1	at Alabama*	7 p.m.
2	at Alabama*	3 p.m.
4	GRAND CANYON	6:30 p.m.
5	GRAND CANYON	3 p.m.
7	LSU*	6:30 p.m.
8	LSU*	6 p.m.
9	LSU*	1 p.m.
11 <b>13</b>	at Missouri St.	6:35 p.m.
14	GEORGIA* GEORGIA*	6:30 p.m.
15	GEORGIA*	6 p.m. 2 p.m.
18	MEMPHIS	6:30 p.m.
19	vs. Memphis (NLR, Ark.)	6:30 p.m.
21	at Auburn*	6 p.m.
22	at Auburn*	1 p.m.
23	at Auburn*	3 p.m.
25	vs. Kansas St. (Kansas City, Mo.)	6 p.m.
27	OLE MISS*	6 p.m.
28	OLE MISS*	6 p.m.
29 MAY	OLE MISS*	4 p.m.
4 4	at Tennessee*	6 p.m.
5	at Tennessee*	5 p.m.
6	at Tennessee*	Noon
12	VANDERBILT*	6:30 p.m.
13	VANDERBILT*	6 p.m.
14	VANDERBILT*	1 p.m.
18	at Texas A&M*	6:30 p.m.
19	at Texas A&M*	6:30 p.m.
20	at Texas A&M*	11 a.m.
May 23-28	SEC Tournament (Hoover, Ala.)	TBA
All	times Central; Home game in BOLD; * - S	EC Game



### FEBRUARY 17-19 vs. MIAMI (OHIO) REDHAWKS | BAUM STADIUM



#### **MIAMI (OHO) REDHAWKS**

0-0
NR
27-29
Danny Hayden
70-95 (3rd season)
70-95 (3rd Season)



#### ARKANSAS RAZORBACKS

Record	0-0
Ranking	NR
Last Season	26-29
Head Coach	Dave Van Horn
Career Record	1,135-564 (29th season)
Record at Arkansas	550-324 (15th Season)

#### **SERIES BY THE NUMBERS (2016 STATS)**

MIAMI	OFFENSE	ARKANSAS	MIAMI	PITCHING/DEFENSE	ARKANSAS
.264	Batting Avg	275	4.86	ERA	5.00
.436	Slugging Pct	416	490.1	Innings Pitched	484.0
.342	On-Base Pct	360	1	Complete Games	2
102	Doubles	90	14	Saves	9
18	Triples	13	1.47	Strikeout/Walk Ratio	1.90
63	Home Runs	49	.261	Opponent's Avg	273
188	Walks	222	78	Errors	63
53-of-81	Stolen Bases/Att	40-of-54	37	Double Plays	49

All-time Series: Arkansas leads 3-0 | Last 10 Meetings: Arkansas leads 3-0 | Last series: Arkansas won, 2 games to 0 (in Fayetteville, Ark.) In Austin, Texas: Arkansas leads 1-0 | In NCAA Tournament: Arkansas leads 1-0

#### PROBABLE PITCHERS

FRI: UM RHP Cole Gnetz vs. ARK RHP Blaine Knight SAT: UM LHP Zach Spears vs. ARK RHP Trevor Stephan SUN: UM RHP Grant Hartwig vs. ARK TBA

#### RAZORBACK NOTES

95 YEARS IN THE MAKING - The 2017 season will mark the 95th season of Razorback Baseball and 15th with head coach Dave Van Horn. Since Van Horn took over, the Hogs have reached the College World Series four times, including twice in the last five years.

**HEAD OF HIS CLASS -** In his career, Dave Van Horn has reached the College World Series six times, twice at Nebraska and four times at Arkansas. That total is the most for any current head coach in the SEC. Both Paul Mainieri of LSU and Kevin O'Sullivan of Florida have reached the College World Series five times.

**HOME SWEET HOME** - For the ninth straight year dating back to 2008, Arkansas will be opening the season at Baum Stadium. The opener against Miami (Ohio) will be the first of a six-game home

stretch to start the year. 17 of Arkansas' first 22 games this season will be inside Baum Stadium. The Hogs have won at least 20 games at home every year since 2006.

JOHNSON RETURNS TO HOME STATE - 2017 will mark the first season with the Razorbacks for new pitching coach Wes Johnson. A Sherwood, Arkansas native, Johnson takes over for long time pitching coach Dave Jorn, who stepped down last summer. Johnson spent one season at Mississippi State and four seasons at Dallas Baptist before arriving at Arkansas. Last season, with the Bulldogs, Johnson developed a pitching staff that improved its ERA by more than a full run and won 44 games, its most since 1997. Johnson helped developed All-American and MLB first round pick Dakota Hudson, who won nine games and had 115 strikeouts in 2016.





#### MLB (7)

Name	Years at Arkansa	as Club
Andrew Benintendi	2014-15	Boston
Brett Eibner	2008-10	Los Angeles Dodgers
Logan Forsythe	2006-08	Los Angeles Dodgers
Dallas Keuchel	2007-09	Houston
James McCann	2009-11	Detroit
Blake Parker	2004-06	Los Angeles Angels
Drew Smyly	2009-10	Seattle

#### **AAA (5)**

Name	Years at Arkan	sas Club
D.J. Baxendale	2010-12	Rochester (MIN)
Mike Bolsinger	2008-10	Buffalo (TOR)
Matt Reynolds	2010-12	Las Vegas (NYM)
Ryne Stanek	2011-13	Durham (TB)
Andy Wilkins	2008-10	Colorado Springs (MIL)

#### AA (5)

Name	Years at Arkansas	Club
Brian Anderson	2012-14	Jacksonville (MIA)
Barrett Astin	2011-13	Pensacola (CIN)
Jalen Beeks	2013-14	Portland (BOS)
Dominic Ficociello	2011-13	Erie (DET)
Nolan Sanburn	2011-12	Birmingham (CWS)

#### A-Advanced (1)

Name	Years at Ar	rkansas	Club
Jacob Morris	2011-13	Winston-Sal	em (CWS)

#### A (4)

Name	Years at Arkansas	<u>Club</u>
Trey Killian	2013-15	Asheville (COL)
Jackson Lowery	2014-15	Lansing (TOR)
Tyler Spoon	2013-15	Greenville (BOS)
Bobby Wernes	2014-15	Quad City (HOU)

#### A-Short (3)

Name	Years at Arkansas	Club
Clark Eagan	2014-16	West Virginia (PIT)
Zach Jackson	2014-16	Vancouver (TOR)
James Teague	2014-16	Aberdeen (BAL)

#### Rookie (3)

Name	Years at Arkansas	Club
Michael Bernal	2014-16	AZL Giants (SF)
Tucker Pennell	2015-16	AZL Padres (SD)
Doug Willey	2016	Orem (LAA)

#### **RAZORBACK NOTES (CONT'D)**

SHADDY AND BONFIELD LEAD CHARGE - Arkansas returns two of its best hitters for 2017 as Luke Bonfield and Carson Shaddy each led the team with eight home runs and hit well over .300 last season. Shaddy's bat has been one of Arkansas' strongest since 2015 as he has a combined .333 batting average over the last two seasons with 11 home runs and 54 RBIs.

KNIGHT GETS THE OPENING DAY NOD - Sophomore right-hander Blaine Knight will get the call to be the Opening Day starting pitcher Friday against Miami (Ohio). This is the sixth time in the last seven years that a right-hander will be the Opening Day starter for the Hogs and 11th under head coach Dave Van Horn. Of the last 14 Opening Day starters, 12 have been drafted. Last year's Opening Day stater, Dominic Taccolini went 7.0 innings against Central Michigan and gave up one earned run in the 6-1 victory.

**OH HAPPY OPENING DAY** - Arkansas has had nothing but success on Opening Day under head coach Dave Van Horn. Through his 14 seasons at the helm, Arkansas has never lost its first game of the season under Van Horn and have won all 14 games by an average of 5.5 runs.

**BRINGING THE NOISE -** For the 12th straight year, Arkansas placed in the top five in the nation in total and average attendance after the 2016 season. With 7,815 fans per game and despite playing just 34 home games, the Razorbacks continued to draw the fans, finishing fourth in average attendance. A total of 265,718 fans visited Baum Stadium during the 2016 season, good for fifth in the country.

**DRAFT STREAK CONTINUES -** For the 42nd-consecutive year, Arkansas had at least one player selected in the MLB Draft. There were six draftees in the 2016 MLB Draft, led by Zach Jackson, who was selected in the third round, No. 102 overall, by the Toronto Blue Jays. He was followed by Clark Eagan (9th round, Pittsburgh), Dominic Taccolini

(16th round, Toronto), Michael Bernal (29th round, San Francisco), Doug Willey (32nd round, Los Angeles Angels), and James Teague (37th round, Baltimore).

**CANNON BEHIND THE PLATE -** Sophomore catcher Grant Koch will provide one of the stronger bats in Arkansas' lineup this year, but his defense returns as one of the best in the SEC. Last year, Koch threw out 11 would be base stealers, which were the most among all freshman catchers. That total is the sixth-highest among returning catchers in the SEC.

BONAFIDE BONFIELD - Prior to the season, out-fielder Luke Bonfield was named to the preseason All-SEC second team by the league coaches. The New Jersey native is coming off his best season as a Razorback in 2016 and had one of the best bats in the league as he notched 14 multi-hit games and tied for the team high with nine multi-RBI games.

**EARLY RECOGNITION** - Seven Razorbacks have earned some early love by one of the top college baseball publications in the nation. D1Baseball. com listed what it thought were the best players in the nation at each position and seven Hogs earned one of those coveted spots. Carson Shaddy leads with the highest ranking at No. 13 in the second baseman's list.

#### **Pitchers**

No. 70 Blaine Knight No. 104 Isaiah Campbell No. 111 Trevor Stephan

#### Second Base

No. 13 Carson Shaddy

#### **Outfield**

No. 45 Luke Bonfield No. 98 Dominic Fletcher No. 144 Chad Spanberger

### SEC STANDINGS (2016 FINAL)

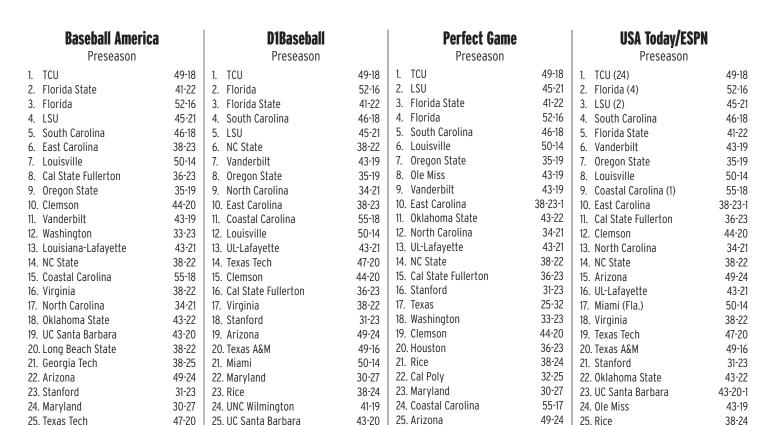
		Conference			Overall					
		W	L	Win%	GB	W	L	Win%	Last 10	Streak
Z	Mississippi State	21	9	0.700		44	18	0.706	6-4	L2
$\alpha$	Texas A&M	20	10	0.667	1.0	49	16	0.754	8-2	L1
Ш	LSU	19	11	0.633	2.0	45	21	0.682	6-4	L2
$\vdash$	Ole Miss	18	12	0.600	3.0	43	19	0.694	4-6	L3
S	Alabama	15	15	0.500	6.0	32	26	0.552	5-5	L2
Ш	Auburn	8	22	0.267	13.0	23	33	0.411	3-7	L3
≥	Arkansas	7	23	0.233	14.0	26	29	0.473	0-10	L13
Z	South Carolina	20	9	0.690		46	18	0.719	5-5	L2
$\alpha$	Florida	19	10	0.655	1.0	52	14	0.788	8-2	W2
Ш	Vanderbilt	18	12	0.600	2.5	43	19	0.694	6-4	L4
$\vdash$	Kentucky	15	15	0.500	5.5	32	25	0.561	4-6	L1
S	Georgia	11	19	0.367	9.5	27	30	0.474	5-5	L3
⋖	Missouri	9	21	0.300	11.5	26	30	0.464	2-8	L3
Ш	Tennessee	9	21	0.300	11.5	29	28	0.509	4-6	L1







### **National Polls**



Col	legiate	Baseball
	9	

Preseason		Preseason	
1. TCU	49-18	1. TCU	49-18
2. LSU	45-21	2. Florida	52-16
3. Florida	52-16	3. LSU	45-21
4. South Carolina	46-18	4. Florida State	41-22
5. Oregon State	35-19	5. South Carolina	46-18
6. Vanderbilt	43-19	6. Vanderbilt	43-19
7. Arizona	49-24	7. Oregon State	35-19
8. Miami (Fla.)	50-14	8. Louisville	50-14
9. Florida State	41-22	9. East Carolina	38-23-1
10. Cal State Fullerton	36-23	10. NC State	38-22
11. Louisville	50-14	11. Coastal Carolina	55-18
12. Clemson	44-20	12. North Carolina	34-21
13. East Carolina	38-23-1	13. Clemson	44-20
14. UL-Lafayette	43-21	14. Cal State Fullerton	36-23
15. North Carolina	34-21	15. UL-Lafayette	43-21
16. Virginia	38-22	16. Arizona	49-24
17. Long Beach State	38-22	17. Texas Tech	47-20
18. UC Santa Barbara	43-20-1	18. Miami (Fla.)	50-14
19. Coastal Carolina	55-18	19. Virginia	38-22
20. Texas A&M	49-16	20. Texas A&M	49-16
21. Washington	33-23	21. UC Santa Barbara	43-20-1
22. Ole Miss	43-19	22. Oklahoma State	43-22
23. Sam Houston State	42-22	23. Stanford	31-23
24. Stanford	31-23	24. Rice	38-24

36-23 | 25. Maryland

**NCBWA** 

### **Arkansas Week-By-Week in the Polls**

	BA	D1	PG	USA TODAY	CB	NCBWA
Preseason						
Week 1						
Week 2						
Week 3						
Week 4						
Week 5						
Week 6						
Week 7						
Week 8						
Week 9						
Week 10						
Week 11						
Week 12						
Week 13						
Week 14						
Week 15						
Final						

BA - Baseball America ESPN - USA Today/ESPN

CB - Collegiate Baseball

NCBWA - National Collegiate Baseball Writers Assocation

PG - Perfect Game

D1 - D1Baseball.com



25. Arizona State



30-27

### Head Coach Dave Van Horn





#### **PERSONAL**

Born: Sept. 17, 1960 Hometown: Kansas City, Mo. Alma Mater: Arkansas (1988)

Masters of Science: East Texas State Univ. (1992)

Wife: Karen

Children: Hollan, Mariel

Named Head Coach at Arkansas: June 21, 2002

#### **PLAYING HISTORY**

1982-1984Atlanta Braves Organization1982MLB Draft: 10th Rd (Braves)

1982 Arkansas

1980-1981 McLennan (Texas) CC

#### **COACHING HONORS**

2004	SEC Coach of the Year
2001	Baseball America National Coach of the Year
2001	BIG 12 Coach of the Year
2001	ABCA Midwest Region Coach of the Year
2000	ABCA Midwest Region Coach of the Year
1997	Southland Coach of the Year
1995	Southland Coach of the Year
1994	NCAA Division II Coach of the Year
1994	ABCA Central Region Coach of the Year

#### HALL OF FAME

2013	Inducted into Winnetonka HS HOF
2012	Inducted into Ban Johnson League HOF
2001	Inducted into Central Missouri State HOF

After finishing his 14th season at the helm of the Arkansas baseball program in 2015-16, head coach Dave Van Horn continues to elevate the Razorbacks to one of the nation's premier teams year in and year out. Over his 14 seasons as head Hog, Van Horn has led Arkansas to four College World Series appearances, 13 NCAA Tournament berths, one Southeastern Conference overall title, three SEC Western Division championships and a total of 550 wins.

The highly decorated coach has both individual and team honors throughout his 27-year coaching resume, beginning at Texarkana (Texas) Community College all the way through the present. Individually, he has been named national coach of the year twice, regional coach of the year twice and conference coach of the year four times. His teams have made six College World Series appearances, won five outright conference championships, a Division II National Championship and made 17 appearances in the NCAA Tournament. Van Horn is one of only 11 coaches in NCAA history to lead two programs to the College World Series.

Since joining the Razorbacks as head coach, Van Horn has led his teams to an SEC Championship, three SEC Western Division titles, 14 NCAA Tournament berths and four College World Series appearances. His players have earned 17 All-America honors, 24 All-SEC nods, 104 SEC Academic Honors Roll spots and 11 Capital One Academic All-District accolades. Not resting on his laurels, Van Horn has kept his competitive juices flowing as he seeks to bring a national championship to his alma mater.

With Van Horn's success over the years, fans have also flocked to Baum Stadium and last year was no different. In 2016, Arkansas finished fourth in the nation in average attendance (7,815) and fifth in total attendance (265,718). It's the fourth straight year that Arkansas has finished in the top-five nationally in attendance, while boasting one of the best stadiums in college baseball.

DVH AGAIN	IST 201 <sup>-</sup>		ONEN	TS
	W/L	Home	Away	Neutral
Alabama	25-22	14-7	9-12	2-3
Alcorn State	1-0	1-0		
Arizona	0-1			0-1
Auburn	24-18	12-9	12-9	
Bryant	1-1			1-1
Georgia	17-13	9-6	8-6	0-1
Grambling State	5-0	5-0		
Grand Canyon				
Kansas State	12-7	7-0	4-7	1-0
Louisiana Monroe	1-0			1-0
Louisiana State (LSU)	16-34	8-13	7-14	1-7
Louisiana Tech	14-3	6-1	5-2	3-0
Memphis	5-1		3-0	2-1
Miami (Ohio)	1-0			1-0
Mississippi State	21-23	10-11	10-11	1-1
Missouri	7-2	4-2	3-0	0-0
Missouri State	15-7	9-5	6-2	
Nebraska	3-5	2-2	1-3	
New Orleans	2-0	2-0		
Oklahoma State	5-4	2-3	2-1	1-0
Ole Miss	20-30	8-13	8-13	4-4
Rhode Island				
Tennessee	20-12	9-5	9-6	2-1
Texas A&M	9-8	5-4	3-4	1-0
Texas Tech	2-0			2-0
Vanderbilt	14-19	10-7	6-8	0-4

		VAN HO	RN'S C	AREER N	UMBERS		
<u>Year</u>	School	Record	Pct.	Conf.	Place	Tourn.	NCAA
1989	Texarkana CC	39-18	.684	NA	NA	NA	
1990	Texarkana CC	44-14	.759	NA	NA	NA	
1991	Texarkana CC	45-12	.789	NA	NA	NA	
1992	Texarkana CC	48-10	.827	NA	1st	NA	
1993	Texarkana CC	38-18	.678	NA	NA	NA	
	Totals	214-72	.748				
1994	Central Missouri State	51-11	.823	15-1	1st (Div.)	1st (4-1) No	CAA DII Champs
	Totals	51-11	.823	15-1		1 (4-1)	
1995	Northwestern State	37-15	.711	19-5	1st	DNP (0-2)	
1996	Northwestern State	34-27	.557	14-16	2nd (Div.)	2nd (3-2)	
1997	Northwestern State	35-23	.603	19-9	1st	DNP (0-2)	
	Totals	106-65	.620	52-30		3 (3-6)	
1998	Nebraska	24-20	.545	10-13	7th	DNQ	DNQ
1999	Nebraska	42-18	.700	16-9	5th	1st (4-0)	NCAA (1-2)
2000	Nebraska	51-17	.750	21-9	2nd	1st (5-1)	NCAA (4-2)
2001	Nebraska	50-16	.758	20-8	1st	1st (4-0)	CWS (5-2)
2002	Nebraska	47-21	.691	16-11	2nd	2nd (3-1)	CWS (5-3)
	Totals	214-92	.699	67-39		4 (16-2)	4 (15-9)
2003	Arkansas	35-22	.612	14-16	6th West	T-7th (0-2)	NCAA (1-2)
2004	Arkansas	45-24	.652	19-11	T-1st Overall	4th (2-2)	CWS (6-3)
2005	Arkansas	39-22	.636	13-17	T-5th West	T-7th (0-2)	NCAA (2-2)
2006	Arkansas	39-21	.650	18-12	2nd West	T-7th (0-2)	NCAA (1-2)
2007	Arkansas	43-21	.672	18-12	1st West	2nd (3-1)	NCAA (2-2)
2008	Arkansas	34-24	.586	14-15	4th West	DNQ	NCAA (0-2)
2009	Arkansas	41-24	.631	14-15	4th West	4th (2-2)	CWS (7-2)
2010	Arkansas	43-21	.672	18-12	2nd West	T-7th (0-2)	NCAA (3-3)
2011	Arkansas	40-22	.645	15-15	1st West	T-3rd (2-2)	NCAA (2-2)
2012	Arkansas	46-22	.676	16-14	T-2nd West	T-9th (0-2)	CWS (7-3)
2013	Arkansas	39-22	.639	18-11	2nd West	T-3rd (2-1)	NCAA (2-2)
2014	Arkansas	40-25	.615	16-14	4th West	T-3rd (3-2)	NCAA (2-2)
2015	Arkansas	40-25	.615	17-12	3rd West	T-5th (2-2)	CWS (5-3)
2016	Arkansas	26-29	.473	7-23	7th West	DNQ	DNQ
	Totals	550-324	.629	217-199		12 (16-22)	13 (40-30)
Career	Totals	1135-564	.668	351-269		39-31 (.557)	55-39 (.585)





### **\**

### **Numerical Roster**

No.	Player	Pos.	B/T	Yr.	Ht.	Wt.	Hometown/Previous School
3	Jared Gates	INF	L/R	Jr	6-0	190	Wichita, Kan. / Wichita Northwest HS / Iowa West. CC
4	Matt Burch	INF	L/R	Fr	5-8	175	Gurnee, III. / Warren Township HS
5	Cody Scroggins	RHP	R/R	So	6-0	185	Bentonville, Ark. / Bentonville HS
6	Hunter Wilson	INF	L/R	Jr	5-10	170	Spiro, Okla. / Spiro HS / Stephen F. Austin / Eastern Ok. St. JC
7	Jack Kenley	INF	L/R	Fr	6-0	180	Germantown, Tenn. / Houston HS
8	Eric Cole	OF	S/R	So	5-11	195	Southlake, Texas / Southlake Carroll HS
9	Jax Biggers	INF	L/R	So	5-11	175	Missouri City, Texas / Ridge Point HS / Cisco JC
10	Josh Alberius	RHP	R/R	R-Sr	5-11	180	Little Rock, Ark. / Little Rock Christian Academy
11	Keaton McKinney	RHP	R/R	Jr	6-5	225	Ankeny, Iowa / Centennial HS
12	Alex Ronnebaum	INF	L/R	Fr	6-4	195	Overland Park, Kan. / Blue Valley West HS
13	Jordan McFarland	INF/OF	R/R	Fr	6-3	220	Waterloo, III. / Waterloo HS
15	Jake Arledge	OF	R/R	Sr	5-9	180	Huntington Beach, Calif. / Panola JC
16	Blaine Knight	RHP	R/R	So	6-3	165	Bryant, Ark. / Bryant HS
17	Luke Bonfield	OF	R/R	Jr	6-3	215	Skillman, N.J. / IMG Academy
18	Anthony Dahl	RHP	R/R	So	6-4	200	Angleton, Texas / Brazoswood HS
20	Carson Shaddy	3B/C/OF	R/R	R-Jr	5-11	185	Fayetteville, Ark. / Fayetteville HS
21	Kacey Murphy	LHP	L/L	So	6-0	190	Rogers, Ark. / Rogers Heritage HS
24	Chad Spanberger	INF/OF	L/R	Jr	6-3	240	Granite City, III. / Granite City HS
	Dominic Taccolini	RHP	R/R	Sr	6-3	220	Sugar Land, Texas / Kempner HS
27	Evan Lee	LHP/OF	R/L	Fr	6-2	190	Bryant, Ark. / Bryant HS
28	Dominic Fletcher	OF	L/L	Fr	5-9	175	Cypress, Calif. / Cypress HS
	Angus Denton	RHP	R/R	Fr	5-11	160	Beebe, Ark. / Beebe HS
30	Brenden Heiss	RHP	R/R	Fr	6-1	190	Algonquin, III. / Jacobs HS
32	Matt Cronin	LHP	L/L	Fr	6-2	190	Navarre, Fla. / Navarre HS
33	Grant Koch	С	R/R	So	6-0	195	Fayetteville, Ark. / Fayetteville HS
34	Jake Reindl	RHP	R/R	So	6-1	200	Fayetteville Ark. / Shiloh Christian
35	Jacob Kostyshock	RHP	R/R	Fr	6-4	175	O'Fallon, Mo. / Francis Howell HS
36	Cannon Chadwick	RHP	R/R	Sr	6-0	195	Paris, Texas / Paris Junior College
	Weston Rogers	LHP	L/L	So	6-4	215	Springdale, Ark. / Har-Ber HS
38	Jordan Rodriguez	LHP	L/L	Sr	5-11	190	Houston, Texas / Alvin CC
39	Dylan Thompson	LHP	L/L	Fr	6-3	195	Little Rock, Ark. / Catholic HS
42	Jaxon Williams	INF	R/R	Fr	5-8	165	Rosenberg, Texas / B.F. Terry HS
	Sammy Blair	OF	R/R	Fr	5-9	175	Navasota, Texas / Navasota HS
	Alex Gosser	С	L/R	Sr	6-0	215	North Little Rock, Ark. / North Little Rock HS
45	Kevin Kopps	RHP	R/R	R-Fr	6-0	195	Sugar Land, Texas / George Ranch HS
46	Barrett Loseke	RHP	R/R	So	6-0	180	Tulsa, Okla. / Jenks HS
48	Trevor Stephan	RHP	R/R	Jr	6-5	225	Magnolia, Texas / Magnolia West HS / Hill College
49	Harrison Heffley	LHP	L/L	Fr	6-3	180	Rogers, Ark. / Rogers HS
50	Ben Bailey	С	L/R	Fr	5-10	180	North Little Rock, Ark. / North Little Rock HS
51	Lucas Krull	LHP	L/L	Fr	6-7	242	Shawnee, Kan. / Mill Valley HS
52	Jackson Rutledge	LHP	L/L	Fr	6-4	180	Benton, La. / Benton HS
	Noah Miller	RHP	R/R	Fr	6-4	180	Van Buren, Ark. / Van Buren HS
	Zack Plunkett	RHP/C	R/R	Jr	6-2	205	Hurst, Texas / TCU / L.D. Bell HS
54 55	Lack Fluitkett	11111/0	R/R	01	0 L	220	Olathe, Kan. / Olathe South HS

#### **Coaches and Support Staff**

Head Coach:2 Dave Van Horn, 15th Season (Arkansas, 1988)Assistant Coach:22 Tony Vitello, 4th Season (Missouri, 2002)

Assistant Coach: 40 Wes Johnson 1st Season (Arkansas-Monticello 1994)

Volunteer Assistant Coach: 14 Josh Elander, 1st Season (TCU, 2016)

Student Asst. Coaches: 1 Rick Nomura, 1st Season; 41 Cullen Gassaway, 1st Season

Director of Operations: Clay Goodwin, 10th Season (Arkansas, 2005)

Athletic Trainer: Corey Wood (East Carolina, 2008)

Strength & Conditioning Mike Strouhal (University of Saint Mary, 2003)
Managers: Michael McCann, Hayden Sutton, Zach Barr, Cale Petrie

#### **Pronunciation Guide**

Josh Alberius al-BEER-ee-us **Grant Koch** Cook Brenden Heiss HIGH-sss Jacob Kostyshock COST-ee-shock Barrett Loseke LOW-ski Rick Nomura NO-mura Jake Reindl RINE-dull Ronnie-Baum Alex Ronnebaum

Carson Shaddy Dominic Taccolini Josh Elander Tony Vitello shad-EE Dom-i-nick Tac-O-Lee-nee EE-Lander VIE-tell-oh



### 2016 Overall Statistics

2016 RECORD: 26-29 • HOME: 20-14 • AWAY: 3-15 • NEUTRAL: 3-0 • SEC: 7-23

Individual Hitting																									
# Player	AVG	GP	GS	AB	R	Н	2B	3B	HR	RBI	TB	SLG%	BB	HBP	S0	GDP	<b>OB</b> %	SF	SH	SB	ATT	P0	Α	Ε	FLD%
20 Carson Shaddy	.332	54	53	211	41	70	12	2	8	35	110	.521	23	3	52	4	.400	3	0	5	9	65	60	14	.899
17 Luke Bonfield	.304	49	48	171	29	52	11	0	8	39	87	.509	26	4	41	4	.402	3	0	0	2	42	0	1	.977
9 Clark Eagan	.298	55	55	225	37	67	8	2	7	37	100	.444	22	6	37	3	.370	4	3	5	6	213	42	7	.973
29 Cullen Gassaway	.289	42	39	142	18	41	7	1	0	24	50	.352	17	1	35	3	.362	3	2	2	2	295	17	4	.987
3 Michael Bernal	.274	54	54	201	37	55	9	1	8	37	90	.448	14	6	35	3	.338	1	1	0	1	81	175	12	.955
1 Rick Nomura	.272	54	52	195	41	53	14	1	4	28	81	.415	27	2	28	6	.361	3	2	6	8	120	161	6	.979
33 Grant Koch	.276	29	21	76	11	21	5	1	2	14	34	.447	11	2	19	2	.382	0	0	0	1	104	20	1	.992
27 Tucker Pennell	.265	46	40	136	16	36	10	0	2	12	52	.382	12	3	28	2	.338	0	3	2	3	320	55	6	.984
8 Eric Cole	.265	32	25	102	14	27	2	1	0	7	31	.304	13	1	24	0	.350	1	4	2	2	33	0	0	1.000
19 Austin Catron	.261	27	22	88	13	23	2	-1	2	16	33	.375	7	1	19	4	.313	3	2	1	2	23	1	1	.960
15 Jake Arledge	.245	40	28	106	28	26	6	3	2	11	44	.415	21	6	27	2	.393	2	1	7	7	42	3	0	1.000
24 Chad Spanberger	.225	33	28	102	11	23	4	0	6	17	45	.441	13	2	40	0	.325	0	1	0	1	36	0	0	1.000
7 Darien Simms	.214	27	4	28	12	6	0	0	0	3	6	.214	3	2	9	0	.333	0	2	6	6	6	0	0	1.000
5 Cody Scroggins	.204	28	16	49	7	10	0	0	0	6	10	.204	6	0	8	1	.291	0	4	4	4	15	23	2	.950
44 Alex Gosser	.150	11	5	20	3	3	0	0	0	2	3	.150	3	0	4	0	.250	1	0	0	0	17	0	0	1.000
26 Jack Benninghoff	.111	14	4	18	6	2	0	0	0	0	2	.111	4	0	7	0	.273	0	1	0	0	4	0	0	1.000
25 Dominic Taccolini	.000	1	1	0	0	0	0	0	0	0	0	.000	0	0	0	0	.000	0	0	0	0	8	10	1	.947
Totals	.275	55	55	1870	324	515	90	13	49	288	778	.416	222	39	413	34	.360	24	26	40	54	1452	620	63	.970
Opponents	.273	55	55	1844	317	503	91	8	38	283	724	.393	238	49	452	43	.367	19	33	60	98	1433	520	75	.963

LOB - Team (425), Opp (415). DPs turned - Team (49), Opp (43). Cl - Team (1), Koch, G. 1, Opp (1). IBB - Team (6), Eagan, C. 2, Spanberger C 1, Gassaway, C. 1, Shaddy, C. 1, Bernal, M. 1, Opp (5). Picked off - Spanberger C 2, Cole, E. 1, Bonfield, L. 1, Eagan, C. 1, Arledge, J. 1, Bernal, M. 1, Shaddy, C. 1.

Individual Pitching																									
# Player	ERA	W	L	APP	GS	CG	SHO	CB0	SV	IP	Н	R	ER	BB	S0	2B	3B	HR	AB	B/Avg	WP	HBP	BK	SFA	SHA
25 Dominic Taccolini	5.75	5	5	15	13	1	1	0	0	72.0	78	52	46	26	61	10	2	6	282	.277	7	7	0	4	6
36 Cannon Chadwick	1.76	1	0	8	0	0	0	1	0	15.1	13	4	3	4	10	2	0	0	54	.241	0	1	0	1	1
16 Blaine Knight	2.98	2	1	18	7	0	0	0	1	48.1	57	24	16	14	46	8	0	3	194	.294	0	1	2	2	4
46 Barrett Loseke	3.03	1	3	17	6	0	0	1	0	32.2	24	11	11	20	35	4	1	2	113	.212	7	3	0	0	2
14 Doug Willey	3.49	1	2	26	0	0	0	2	3	28.1	32	15	11	9	29	8	0	1	108	.296	0	3	0	2	0
55 Isaiah Campbell	3.69	3	1	13	6	0	0	0	0	31.2	31	19	13	11	23	4	0	4	121	.256	1	3	0	1	3
38 Jordan Rodriguez	3.86	0	1	25	0	0	0	1	1	18.2	11	9	8	10	16	2	0	3	63	.175	1	1	0	0	2
10 Josh Alberius	3.90	3	1	25	0	0	0	2	0	32.1	38	18	14	11	40	9	2	4	126	.302	2	4	0	1	2
32 Zach Jackson	5.09	3	4	18	5	1	1	0	4	53.0	47	34	30	40	66	8	0	3	196	.240	8	6	0	1	5
34 Jake Reindl	5.40	0	0	6	0	0	0	1	0	5.0	6	3	3	0	5	1	0	0	21	.286	1	0	0	0	0
5 Cody Scroggins	5.40	0	0	4	0	0	0	0	0	3.1	3	2	2	2	1	0	0	0	11	.273	2	1	0	0	0
37 Weston Rogers	5.85	1	1	11	5	0	0	1	0	20.0	20	13	13	6	17	1	1	3	75	.267	1	0	0	0	4
11 Keaton McKinney	6.66	1	5	13	12	0	0	0	0	52.2	58	46	39	34	31	14	1	4	205	.283	6	7	0	1	3
28 James Teague	6.82	3	4	18	1	0	0	0	0	30.1	33	25	23	20	30	7	1	2	110	.300	4	3	0	4	1
30 Hunter Hart	7.62	1	0	10	0	0	0	0	0	13.0	12	14	11	12	14	3	0	0	46	.261	7	3	0	1	0
18 Anthony Dahl	8.18	1	1	10	0	0	0	0	0	11.0	18	10	10	5	12	4	0	1	49	.367	0	2	0	1	0
21 Kacey Murphy	8.49	0	0	14	0	0	0	1	0	11.2	16	13	11	9	14	6	0	1	51	.314	0	3	0	0	0
13 Ty Harris	9.64	0	0	7	0	0	0	2	0	4.2	6	5	5	5	2	0	0	1	19	.316	2	1	0	0	0
Totals	5.00	26	29	55	55	2	4	2	9	484.0	503	317	269	238	452	91	8	38	1844	.273	49	49	2	19	33
Opponents	5.12	29	26	55	55	3	1	0	13	477.2	515	324	272	222	413	90	13	49	1870	.275	42	39	4	24	26

PB - Team (6), Pennell, T. 4, Koch, G. 2, Opp (11). Pickoffs - Team (13), Pennell, T. 4, Teague, J. 2, Loseke, B. 2, Alberius, J. 2, Rogers, W. 1, Koch, G. 1, Hart, H. 1, Opp (8). SBA/ATT - Pennell, T. (51-78), Taccolini, D (14-20), Koch, G. (8-19), Jackson, Z. (13-16), Knight, B. (6-12), McKinney, K. (5-10), Teague, J. (4-9), Willey, D. (4-7), Rogers, W. (4-5), Loseke, B. (2-4), Chadwick, C. (2-4), Campbell, I. (1-4), Hart, H. (2-3), Dahl, A. (1-2), Alberius, J. (1-1), Gosser, A. (1-1), Murphy, K. (1-1).

#	Player	С	P0	Α	Ε	FLD%	DPs	SBA	CSB	SBA%	PB	CI
15	Jake Arledge	45	42	3	0	1.000	0	0	0	.000	0	0
24	Chad Spanberger	36	36	0	0	1.000	0	0	0	.000	0	0
8	Eric Cole	33	33	0	0	1.000	0	0	0	.000	0	0
44	Alex Gosser	17	17	0	0	1.000	0	1	0	1.000	0	0
46	Barrett Loseke	8	4	4	0	1.000	0	2	2	.500	0	0
55	Isaiah Campbell	8	2	6	0	1.000	0	1	3	.250	0	0
14	Doug Willey	6	5	1	0	1.000	1	4	3	.571	0	0
7	Darien Simms	6	6	0	0	1.000	0	0	0	.000	0	0
30	Hunter Hart	5	1	4	0	1.000	1	2	1	.667	0	0
26	Jack Benninghoff	4	4	0	0	1.000	0	0	0	.000	0	0
10	Josh Alberius	4	1	3	0	1.000	0	1	0	1.000	0	0
37	Weston Rogers	4	0	4	0	1.000	0	4	1	.800	0	0
21	Kacey Murphy	3	2	1	0	1.000	1	1	0	1.000	0	0
18	Anthony Dahl	1	0	1	0	1.000	0	1	1	.500	0	0
33	Grant Koch	125	104	20	1	.992	1	8	11	.421	2	1
29	Cullen Gassaway	316	295	17	4	.987	28	0	0	.000	0	0
27	Tucker Pennell	381	320	55	6	.984	4	51	27	.654	4	0
1	Rick Nomura	287	120	161	6	.979	35	0	0	.000	0	0
17	Luke Bonfield	43	42	0	1	.977	0	0	0	.000	0	0

Position Player Fielding											
# Player	С	P0	Α	Ε	FLD%	DPs	SBA	CSB	SBA%	PB	CI
9 Clark Eagan	262	213	42	7	.973	18	0	0	.000	0	0
19 Austin Catron	25	23	-1	1	.960	2	0	0	.000	0	0
3 Michael Bernal	268	81	175	12	.955	36	0	0	.000	0	0
5 Cody Scroggins	40	15	23	2	.950	3	0	0	.000	0	0
25 Dominic Taccolini	19	8	10	1	.947	0	14	6	.700	0	0
32 Zach Jackson	10	2	7	1	.900	1	13	3	.813	0	0
20 Carson Shaddy	139	65	60	14	.899	5	0	0	.000	0	0
38 Jordan Rodriguez	8	2	5	1	.875	0	0	0	.000	0	0
16 Blaine Knight	8	4	3	1	.875	0	6	6	.500	0	0
28 James Teague	7	2	4	1	.857	0	4	5	.444	0	0
11 Keaton McKinney	13	3	7	3	.769	0	5	5	.500	0	0
36 Cannon Chadwick	4	0	3	1	.750	0	2	2	.500	0	0
34 Jake Reindl	0	0	0	0	.000	0	0	0	.000	0	0
13 Ty Harris	0	0	0	0	.000	0	0	0	.000	0	0
Totals	2135	1452	620	63	.970	49	60	38	.612	6	1
Opponents	2028	1433	520	75	.963	43	40	14	.741	11	1

Hitting minimums - 1 Games 2.5 AB/Game Pitching minimums - 1 Games 20% of Games 1.0 IP/Game







### 2016 SEL Statistics

**2016 SEC RECORD:** 7-23 • **HOME:** 5-10 • **AWAY:** 2-13

Ind	ividual Hitting																									
#	Player	AVG	GP	GS	AB	R	Н	2B	3B	HR	RBI	TB	SLG%	BB	HBP	S0	GDP	<b>OB</b> %	SF	SH	SB	ATT	P0	Α	Ε	FLD%
29	Cullen Gassaway	.303	23	21	76	8	23	6	0	0	10	29	.382	7	0	20	0	.361	0	2	1	1	143	7	2	.987
20	Carson Shaddy	.286	30	30	119	17	34	7	1	2	14	49	.412	13	0	34	1	.356	0	0	4	6	39	24	7	.900
3	Michael Bernal	.282	29	29	110	18	31	3	1	4	17	48	.436	7	4	23	2	.347	0	0	0	1	44	84	7	.948
1	Rick Nomura	.278	30	30	115	19	32	10	0	1	12	45	.391	11	1	19	4	.344	1	0	3	3	62	92	3	.981
9	Clark Eagan	.278	30	30	126	19	35	3	1	5	17	55	.437	8	3	24	2	.333	1	0	0	0	131	30	6	.964
17	Luke Bonfield	.262	29	28	103	13	27	3	0	4	16	42	.408	17	0	26	3	.367	0	0	0	1	31	0	1	.969
27	Tucker Pennell	.250	27	26	84	8	21	3	0	1	7	27	.321	7	2	21	1	.323	0	1	0	0	188	32	6	.973
26	Jack Benninghoff	1.000	2	0	1	0	1	0	0	0	0	1	1.000	0	0	0	0	1.000	0	0	0	0	0	0	0	.000
19	Austin Catron	.353	10	8	34	7	12	1	1	1	5	18	.529	1	0	10	1	.361	1	0	1	1	0	0	0	.000
24	Chad Spanberger	.258	20	18	62	7	16	1	0	3	8	26	.419	6	1	24	0	.333	0	0	0	1	27	0	0	1.000
8	Eric Cole	.250	13	9	40	2	10	1	0	0	0	11	.275	4	0	9	0	.318	0	0	1	1	13	0	0	1.000
5	Cody Scroggins	.250	15	11	32	4	8	0	0	0	4	8	.250	3	0	6	0	.314	0	2	3	3	5	11	2	.889
44	Alex Gosser	.231	6	3	13	1	3	0	0	0	2	3	.231	1	0	2	0	.267	1	0	0	0	9	0	0	1.000
33	Grant Koch	.196	16	10	46	3	9	3	0	1	6	15	.326	3	0	13	1	.245	0	0	0	1	32	9	0	1.000
15	Jake Arledge	.179	21	14	56	9	10	3	1	0	4	15	.268	7	0	19	2	.266	1	1	3	3	24	3	0	1.000
7	Darien Simms	.100	12	3	20	2	2	0	0	0	1	2	.100	1	1	9	0	.182	0	0	2	2	5	0	0	1.000
Tot Opp	als oonents	.264 .301	30 30	30 30	1037 1020	137 211	274 307	44 58	5 5	22 24	123 189	394 447	.380 .438	96 156	12 29	259 234	17 20	.332 .403	5 16	6 13	18 36	24 57	774 795	324 297	37 31	.967 .972

LOB - Team (224), Opp (249). DPs turned - Team (24), Opp (24). IBB - Team (1), Gassaway, C. 1, Opp (5). Picked off - Bonfield, L. 1, Bernal, M. 1, Shaddy, C. 1, Spanberger C 1, Eagan, C. 1.

Individual Pitching																									
# Player	ERA	W	L	APP	GS	CG	SHO	CB0	SV	IP	Н	R	ER	BB	S0	2B	3B	HR	AB	B/Avg	WP	HBP	BK	SFA	SHA
32 Zach Jackson	5.98	2	3	11	5	1	1	0	1	40.2	38	30	27	33	50	7	0	2	155	.245	7	4	0	1	0
11 Keaton McKinney	6.75	1	5	9	8	0	0	0	0	37.1	42	33	28	25	27	11	1	3	149	.282	6	4	0	1	1
25 Dominic Taccolini	7.49	2	5	10	9	1	1	0	0	45.2	64	44	38	20	35	9	2	6	192	.333	7	6	0	4	5
36 Cannon Chadwick	0.00	0	0	1	0	0	0	0	0	2.2	2	0	0	0	0	0	0	0	10	.200	0	0	0	0	0
34 Jake Reindl	0.00	0	0	1	0	0	0	0	0	0.2	0	0	0	0	1	0	0	0	2	.000	0	0	0	0	0
16 Blaine Knight	1.78	0	1	9	2	0	0	0	0	25.1	30	13	5	8	25	4	0	2	104	.288	0	1	1	2	1
10 Josh Alberius	2.70	1	1	13	0	0	0	0	0	16.2	20	9	5	6	19	8	0	2	63	.317	1	1	0	1	2
18 Anthony Dahl	3.00	0	0	3	0	0	0	0	0	3.0	2	1	1	0	3	0	0	1	10	.200	0	0	0	0	0
55 Isaiah Campbell	3.86	0	1	7	1	0	0	0	0	16.1	17	12	7	7	10	3	0	1	66	.258	0	1	0	1	0
46 Barrett Loseke	4.50	0	2	9	4	0	0	0	0	18.0	15	9	9	13	22	2	1	1	63	.238	4	2	0	0	1
38 Jordan Rodriguez	4.70	0	1	13	0	0	0	0	0	7.2	4	5	4	6	7	0	0	2	25	.160	0	1	0	0	2
5 Cody Scroggins	5.40	0	0	4	0	0	0	0	0	3.1	3	2	2	2	1	0	0	0	11	.273	2	1	0	0	0
14 Doug Willey	6.75	1	1	12	0	0	0	0	0	14.2	22	14	11	6	16	6	0	1	58	.379	0	3	0	2	0
28 James Teague	10.19	0	3	9	1	0	0	0	0	17.2	25	21	20	16	12	4	1	1	67	.373	1	3	0	3	1
30 Hunter Hart	12.27	0	0	2	0	0	0	0	0	3.2	5	6	5	6	3	2	0	0	14	.357	1	1	0	1	0
21 Kacey Murphy	16.88	0	0	4	0	0	0	0	0	2.2	10	5	5	3	3	2	0	0	17	.588	0	0	0	0	0
37 Weston Rogers	18.00	0	0	2	0	0	0	0	0	1.0	3	2	2	1	0	0	0	1	6	.500	0	0	0	0	0
13 Ty Harris	45.00	0	0	2	0	0	0	0	0	1.0	5	5	5	4	0	0	0	1	8	.625	1	1	0	0	0
Totals	4.45	17	12	29	29	2	2	1	8	255.0	264	143	126	132	211	38	4	17	974	.271	20	32	2	8	13
Opponents	4.79	12	17	29	29	1	1	1	6	252.0	268	154	134	102	209	47	3	23	979	.274	22	29	1	12	16

PB - Team (3), Pennell, T. 2, Koch, G. 1, Opp (3). Pickoffs - Team (7), Pennell, T. 2, Loseke, B. 2, Alberius, J. 2, Koch, G. 1, Opp (5). SBA/ATT - Pennell, T. (33-51), Jackson, Z. (11-14), Taccolini, D (10-13), Knight, B. (3-6), Koch, G. (3-6), Teague, J. (1-5), Willey, D. (2-5), McKinney, K. (3-5), Hart, H. (2-3), Loseke, B. (2-3), Campbell, I. (1-1), Chadwick, C. (1-1), Dahl, A. (0-1).

Position Player Fielding											
# Player	С	P0	Α	Ε	FLD%	DPs	SBA	CSB	SBA%	PB	CI
33 Grant Koch	41	32	9	0	1.000	1	3	3	.500	1	0
24 Chad Spanberger	27	27	0	0	1.000	0	0	0	.000	0	0
15 Jake Arledge	27	24	3	0	1.000	0	0	0	.000	0	0
8 Eric Cole	13	13	0	0	1.000	0	0	0	.000	0	0
44 Alex Gosser	9	9	0	0	1.000	0	0	0	.000	0	0
32 Zach Jackson	7	2	5	0	1.000	1	11	3	.786	0	0
46 Barrett Loseke	6	3	3	0	1.000	0	2	1	.667	0	0
7 Darien Simms	5	5	0	0	1.000	0	0	0	.000	0	0
10 Josh Alberius	4	1	3	0	1.000	0	0	0	.000	0	0
38 Jordan Rodriguez	4	1	3	0	1.000	0	0	0	.000	0	0
16 Blaine Knight	4	2	2	0	1.000	0	3	3	.500	0	0
55 Isaiah Campbell	3	1	2	0	1.000	0	1	0	1.000	0	0
14 Doug Willey	2	2	0	0	1.000	0	2	3	.400	0	0
18 Anthony Dahl	1	0	1	0	1.000	0	0	1	.000	0	0
29 Cullen Gassaway	152	143	7	2	.987	14	0	0	.000	0	0
1 Rick Nomura	157	62	92	3	.981	16	0	0	.000	0	0
27 Tucker Pennell	226	188	32	6	.973	3	33	18	.647	2	0
17 Luke Bonfield	32	31	0	1	.969	0	0	0	.000	0	0

Posi	Position Player Fielding												
#	Player	C	P0	Α	Ε	FLD%	DPs	SBA	CSB	SBA%	PB	CI	
9	Clark Eagan	167	131	30	6	.964	10	0	0	.000	0	0	
3	Michael Bernal	135	44	84	7	.948	19	0	0	.000	0	0	
25	Dominic Taccolini	15	6	8	1	.933	0	10	3	.769	0	0	
20	Carson Shaddy	70	39	24	7	.900	1	0	0	.000	0	0	
5	Cody Scroggins	18	5	11	2	.889	0	0	0	.000	0	0	
11	Keaton McKinney	7	2	4	1	.857	0	3	2	.600	0	0	
28	James Teague	3	1	1	1	.667	0	1	4	.200	0	0	
37	Weston Rogers	0	0	0	0	.000	0	0	0	.000	0	0	
36	Cannon Chadwick	0	0	0	0	.000	0	1	0	1.000	0	0	
19	Austin Catron	0	0	0	0	.000	0	0	0	.000	0	0	
30	Hunter Hart	0	0	0	0	.000	0	2	1	.667	0	0	
26	Jack Benninghoff	0	0	0	0	.000	0	0	0	.000	0	0	
34	Jake Reindl	0	0	0	0	.000	0	0	0	.000	0	0	
13	Ty Harris	0	0	0	0	.000	0	0	0	.000	0	0	
21	Kacey Murphy	0	0	0	0	.000	0	0	0	.000	0	0	
Tota	ls	1135	774	324	37	.967	24	36	21	.632	3	0	
Opp	onents	1123	795	297	31	.972	24	18	6	.750	3	0	

Hitting minimums - 1 Games 2.5 AB/Game Pitching minimums - 1 Games 20% of Games 1.0 IP/Game




A

### Friday Starter

### #16 BLAINE KNIGHT

RHP • 6-3 • 165 • SOPHOMORE BRYANT, ARKANSAS BRYANT HS



CAREER HIGHS										
Category	High	Opponent (Last)	Date							
Innings	5.0	Central Michigan	2/20/16							
Longest Start	5.0	Central Michigan	2/20/16							
Shortest Start	2.0	2x (at Ok. St.)	3/29/16							
Longest Relief	4.1	W. Illinois	3/12/16							
Hits	7	E. Illinois	3/5/16							
Runs	5	2x (at LSU)	5/7/16							
Earned Runs	5	E. Illinois	3/5/16							
Walks	2	2x (at LSU)	5/7/16							
Strikeouts	8	at LSU	5/7/16							

	CAREER VS. 2017 OPPONENTS												
Team	ERA	W-L	G-GS	ΙP	Н	R	ER	BB-K					
Oklahoma St.	12.85	0-0	2-1	2.1	4	3	3	1-1					
ULM	0.00	0-0	1-1	3.0	1	0	0	1-3					
Miss. St.	2.25	0-0	1-1	4.0	5	2	1	1-1					
Missouri	3.00	0-0	1-0	3.1	4	1	1	1-2					
Grambling	0.00	0-0	1-0	2.0	3	0	0	0-0					
Alabama	4.29	0-0	1-1	4.2	4	2	2	1-4					
LSU	0.00	0-0	1-0	3.2	6	5	0	2-8					
Ole Miss	0.00	0-0	1-0	4.0	3	0	0	1-6					
Texas A&M	4.29	0-1	2-0	2.1	3	2	1	0-1					

#### 2016 HIGHLIGHTS

- Made 18 appearances on the mound, good for third-highest on the team.
- Was part of the opening weekend rotation against Central Michigan.
- Compiled a 2.98 ERA, the lowest ERA among Razorback pitchers with 10 or more appearances.
- Had one save in his 11 relief appearances.
- Struck out 46 batters and walked just 14 over his 48.1 innings of work.
- Ranked third on the team in strikeouts.
- Improved in SEC action with a 1.78 ERA over 25.1 innings.
- His ERA was the lowest on team among pitchers with 10 innings or more in SEC play.
- Gave up just five earned runs in nine conference appearances and struck out 25 batters.
- Made first collegiate start vs. Central Michigan (Feb. 20), going 5.0 innings and giving up just two earned runs, while striking out three in his first career win.
- Seven of his final nine appearances came in relief.
- Had stretch of eight-straight games without giving up an earned run.
- During the eight-game stretch, he only allowed one unearned run on 11 hits and struck out 14.
- Had one of the best outings of the year at No. 13 LSU, going 3.2 innings out of the bullpen and striking out a season-high eight batters.
- Picked up only save against No. 18 Oklahoma State, getting final out on three pitches.
- Never allowed more than two walks in an outing.
- Recorded five or more strikeouts vs. Western Illinois (March 12), at No. 14 Ole Miss (April 8), and at No. 13 LSU (May 7).

#### KNIGHT'S CAREER APPEARANCES

Blaine Knight 2016 Game-By-Game (Freshman) (18 Appearances, 7 Starts)

Date	Opponent	IP	реагалеса, Н	R-ER	BB	K	Result
2/20/16	Central Michigan*	5.0	4	2-2	0	3	W, 1-0
2/27/16	vs. #9 Houston*	2.0	4	1-1	1	3	ND
3/5/16	Eastern Illinois*	3.1	7	5-5	1	4	ND
3/12/16	Western Illinois	4.1	3	0-0	2	5	W, 2-0
3/16/16	Grambling St.	2.0	3	0-0	0	0	ND
3/29/16	at #16 Oklahoma St.*	2.0	4	3-3	1	1	ND
4/2/16	Missouri	3.1	4	1-1	1	2	ND
4/8/16	at #14 Ole Miss	4.0	3	0-0	1	6	ND
4/12/16	ULM*	3.0	1	0-0	1	3	ND
4/16/16	#2 Florida	1.0	2	1-0	1	1	ND
4/19/16	#25 Creighton	1.0	1	0-0	0	2	ND
4/23/16	at #12 Kentucky	2.1	3	0-0	1	2	ND
4/26/16	#18 Oklahoma St.	0.1	0	0-0	0	0	ND
4/30/16	#2 Texas A&M	1.0	1	0-0	0	0	ND
4/30/16	#2 Texas A&M	1.1	2	2-1	0	1	L, 2-1
5/7/16	at #13 LSU	3.2	6	5-0	2	8	ND
5/15/16	Alabama*	4.2	4	2-2	1	4	ND
5/21/16	at #4 Mississippi St.*	4.0	5	2-1	1	1	ND
TOTALS	18 G, 7 GS	48.1	57	24-16	14	46	2-1
	2/20/16 2/27/16 3/5/16 3/12/16 3/16/16 3/29/16 4/2/16 4/16/16 4/16/16 4/19/16 4/23/16 4/23/16 4/30/16 4/30/16 5/7/16 5/15/16 5/21/16	2/20/16 Central Michigan* 2/27/16 vs. #9 Houston* 3/5/16 Eastern Illinois* 3/12/16 Western Illinois 3/16/16 Grambling St. 3/29/16 at #16 Oklahoma St.* 4/2/16 Missouri 4/8/16 at #14 Ole Miss 4/12/16 ULM* 4/16/16 #2 Florida 4/19/16 #25 Creighton 4/23/16 at #12 Kentucky 4/26/16 #18 Oklahoma St. 4/30/16 #2 Texas A&M 4/30/16 #2 Texas A&M 5/7/16 at #13 LSU 5/15/16 Alabama* 5/21/16 at #4 Mississisppi St.*	Date         Opponent         IP           2/20/16         Central Michigan*         5.0           2/27/16         vs. #9 Houston*         2.0           3/5/16         Eastern Illinois*         3.1           3/12/16         Western Illinois         4.1           3/16/16         Grambling St.         2.0           3/29/16         at #16 Oklahoma St.*         2.0           4/2/16         Missouri         3.1           4/8/16         at #14 Ole Miss         4.0           4/12/16         ULM*         3.0           4/12/16         #2 Florida         1.0           4/19/16         #25 Creighton         1.0           4/23/16         #12 Kentucky         2.1           4/26/16         #18 Oklahoma St.         0.1           4/30/16         #2 Texas A&M         1.0           4/30/16         #2 Texas A&M         1.0           4/30/16         #2 Texas A&M         1.1           5/7/16         at #13 LSU         3.2           5/15/16         Alabama*         4.2           5/21/16         at #4 Mississippi St.*         4.0	Date         Opponent         IP         H           2/20/16         Central Michigan*         5.0         4           2/27/16         vs. #9 Houston*         2.0         4           3/5/16         Eastern Illinois*         3.1         7           3/12/16         Western Illinois         4.1         3           3/16/16         Grambling St.         2.0         3           3/29/16         at #16 Oklahoma St.*         2.0         4           4/2/16         Missouri         3.1         4           4/8/16         at #14 Ole Miss         4.0         3           4/12/16         ULM*         3.0         1           4/16/16         #2 Florida         1.0         2           4/19/16         #25 Creighton         1.0         1           4/23/16         #12 Kentucky         2.1         3           4/26/16         #18 Oklahoma St.         0.1         0           4/30/16         #2 Texas A&M         1.0         1           4/30/16         #2 Texas A&M         1.0         1           4/30/16         #2 Texas A&M         1.0         1           4/30/16         #3 Lybia         3.2         6 <th>2/20/16         Central Michigan*         5.0         4         2-2           2/27/16         vs. #9 Houston*         2.0         4         1-1           3/5/16         Eastern Illinois*         3.1         7         5-5           3/12/16         Western Illinois         4.1         3         0-0           3/16/16         Grambling St.         2.0         3         0-0           3/29/16         at #16 Oklahoma St.*         2.0         4         3-3           4/2/16         Missouri         3.1         4         1-1           4/8/16         at #14 Ole Miss         4.0         3         0-0           4/12/16         ULM*         3.0         1         0-0           4/12/16         #2 Florida         1.0         2         1-0           4/19/16         #25 Creighton         1.0         2         1-0           4/29/16         #18 Oklahoma St.         0.1         0-0         0           4/23/16         at #12 Kentucky         2.1         3         0-0           4/23/16         bill 8 Oklahoma St.         0.1         0         0-0           4/30/16         #2 Texas A&amp;M         1.0         1         0-0</th> <th>Date         Opponent         IP         H         R-ER         BB           2/20/16         Central Michigan*         5.0         4         2-2         0           2/27/16         vs. #9 Houston*         2.0         4         1-1         1           3/5/16         Eastern Illinois*         3.1         7         5-5         1           3/12/16         Western Illinois         4.1         3         0-0         2           3/16/16         Grambling St.         2.0         3         0-0         0           3/29/16         at #16 Oklahoma St.*         2.0         4         3-3         1           4/2/16         Missouri         3.1         4         1-1         1           4/8/16         at #14 Ole Miss         4.0         3         0-0         1           4/12/16         ULM*         3.0         1         0-0         1           4/16/16         #2 Florida         1.0         2         1-0         1           4/19/16         #25 Creighton         1.0         1         0-0         0           4/23/16         at #12 Kentucky         2.1         3         0-0         1           4/26/16<th>Date         Opponent         IP         H         R-ER         BB         K           2/20/16         Central Michigan*         5.0         4         2-2         0         3           2/27/16         vs. #9 Houston*         2.0         4         1-1         1         3           3/5/16         Eastern Illinois*         3.1         7         5-5         1         4           3/12/16         Western Illinois         4.1         3         0-0         2         5           3/16/16         Grambling St.         2.0         3         0-0         0         0           3/29/16         at #16 Oklahoma St.*         2.0         4         3-3         1         1           4/2/16         Missouri         3.1         4         1-1         1         2           4/8/16         at #14 Ole Miss         4.0         3         0-0         1         6           4/12/16         ULM*         3.0         1         0-0         1         3           4/16/16         #2 Florida         1.0         2         1-0         1         1           4/19/16         #25 Creighton         1.0         1         0-0         &lt;</th></th>	2/20/16         Central Michigan*         5.0         4         2-2           2/27/16         vs. #9 Houston*         2.0         4         1-1           3/5/16         Eastern Illinois*         3.1         7         5-5           3/12/16         Western Illinois         4.1         3         0-0           3/16/16         Grambling St.         2.0         3         0-0           3/29/16         at #16 Oklahoma St.*         2.0         4         3-3           4/2/16         Missouri         3.1         4         1-1           4/8/16         at #14 Ole Miss         4.0         3         0-0           4/12/16         ULM*         3.0         1         0-0           4/12/16         #2 Florida         1.0         2         1-0           4/19/16         #25 Creighton         1.0         2         1-0           4/29/16         #18 Oklahoma St.         0.1         0-0         0           4/23/16         at #12 Kentucky         2.1         3         0-0           4/23/16         bill 8 Oklahoma St.         0.1         0         0-0           4/30/16         #2 Texas A&M         1.0         1         0-0	Date         Opponent         IP         H         R-ER         BB           2/20/16         Central Michigan*         5.0         4         2-2         0           2/27/16         vs. #9 Houston*         2.0         4         1-1         1           3/5/16         Eastern Illinois*         3.1         7         5-5         1           3/12/16         Western Illinois         4.1         3         0-0         2           3/16/16         Grambling St.         2.0         3         0-0         0           3/29/16         at #16 Oklahoma St.*         2.0         4         3-3         1           4/2/16         Missouri         3.1         4         1-1         1           4/8/16         at #14 Ole Miss         4.0         3         0-0         1           4/12/16         ULM*         3.0         1         0-0         1           4/16/16         #2 Florida         1.0         2         1-0         1           4/19/16         #25 Creighton         1.0         1         0-0         0           4/23/16         at #12 Kentucky         2.1         3         0-0         1           4/26/16 <th>Date         Opponent         IP         H         R-ER         BB         K           2/20/16         Central Michigan*         5.0         4         2-2         0         3           2/27/16         vs. #9 Houston*         2.0         4         1-1         1         3           3/5/16         Eastern Illinois*         3.1         7         5-5         1         4           3/12/16         Western Illinois         4.1         3         0-0         2         5           3/16/16         Grambling St.         2.0         3         0-0         0         0           3/29/16         at #16 Oklahoma St.*         2.0         4         3-3         1         1           4/2/16         Missouri         3.1         4         1-1         1         2           4/8/16         at #14 Ole Miss         4.0         3         0-0         1         6           4/12/16         ULM*         3.0         1         0-0         1         3           4/16/16         #2 Florida         1.0         2         1-0         1         1           4/19/16         #25 Creighton         1.0         1         0-0         &lt;</th>	Date         Opponent         IP         H         R-ER         BB         K           2/20/16         Central Michigan*         5.0         4         2-2         0         3           2/27/16         vs. #9 Houston*         2.0         4         1-1         1         3           3/5/16         Eastern Illinois*         3.1         7         5-5         1         4           3/12/16         Western Illinois         4.1         3         0-0         2         5           3/16/16         Grambling St.         2.0         3         0-0         0         0           3/29/16         at #16 Oklahoma St.*         2.0         4         3-3         1         1           4/2/16         Missouri         3.1         4         1-1         1         2           4/8/16         at #14 Ole Miss         4.0         3         0-0         1         6           4/12/16         ULM*         3.0         1         0-0         1         3           4/16/16         #2 Florida         1.0         2         1-0         1         1           4/19/16         #25 Creighton         1.0         1         0-0         <







### Saturday Starter



# #48 TREVOR STEPHAN

RHP • 6-5 • 225 • JUNIOR MAGNOLIA, TEXAS HILL COLLEGE



#### BIO

#### **HILL COLLEGE**

Selected as a NTJCAC first team All-Conference player ... Went 8-1 with five saves as a sophomore ... Posted a 2.88 earned run average with 88 strikeouts compared to 22 walks in 68.2 innings ... Helped lead Hill to a 39-21 record and a third-place finish at the NJCAA Region V tournament ... Played first base and third base at West High School in Magnolia, Texas.

#### IN THE DRAFT

2016 - Boston Red Sox, 18th round (538 overall)

#### **PERSONAL**

Son of Bill and Ashley Stephan  $\dots$  Has one brother, Mitch  $\dots$  Majoring in sport management.



### By The Numbers



In May......0-0 In June ......0-0

MULTIPLE-HIT GAMES												
Name	2	3	4	5+	Total							
Jake Arledge	-	-	-	-	-							
Jax Biggers	-	-	-	-	-							
Luke Bonfield	-	-	-	-	-							
Eric Cole	-	-	-	-	-							
Dominic Fletcher	-	-	-	-	-							
Grant Koch	-	-	-	-	-							
Jordan McFarland	-	-	-	-	-							
Carson Shaddy	-	-	-	-	-							
Chad Spanberger	-	-	-	-	-							

#### **CAREER MULTIPLE-HIT GAMES** Name 2014 2015 2016 2017 Total Jake Arledge 5

Jax Biggers Luke Bonfield 14 14 Eric Cole 8 Dominic Fletcher 7 Grant Koch Jordan McFarland Carson Shaddy 21 26 Chad Spanberger

### **MULTIPLE-RBI GAMES**

Name	2	3	4	5+	Tota
Jake Arledge	-	-	-	-	
Jax Biggers	-	-	-	-	
Luke Bonfield	-	-	-	-	
Eric Cole	-	-	-	-	
Dominic Fletcher	-	-	-	-	
Grant Koch	-	-	-	-	
Jordan McFarland	-	-	-	-	
Carson Shaddy	-	-	-	-	
Chad Spanberger	-	-	-	-	

### **HITTING STREAKS**

Name	CURRENT	2017	CAREER
Jake Arledge			5
Jax Biggers			
Luke Bonfield			8
Eric Cole			4
Dominic Fletcher			
Grant Koch			2
Jordan McFarland			
Carson Shaddy			11
Chad Spanberger			4

KEACHED BASE										
CURRENT	2017	CAREER								
		13								
		12								
		9								
		2								
		11								
		8								

HOME RUNS										
Career Home Runs	S0L0	2R	3R	GS	Total					
Jake Arledge	1	1	-	-	2					
Jax Biggers	-	-	-	-	-					
Luke Bonfield	2	4	2	-	8					
Eric Cole	-	-	-	-	-					
Dominic Fletcher	-	-	-	-	-					
Grant Koch	1	-	1	-	2					
Jordan McFarland	-	-	-	-	-					
Carson Shaddy	4	4	-	-	8					
Chad Spanberger	4	1	1	-	6					
BREAKDOWN										

lotal	0
At Baum Stadium	0
On The Road	0
At Neutral Site	0
Vs. RHP	0
Vs. LHP	0
w/ 0 Outs	0
w/ 1 Out	0
w/ 2 Outs	0
Solo	0
Two-Run	0
Three-Run	0
Grand Slam	0
Back-To-Back	0
Pinch-Hit	0
Walk-Off	0
Before the 7th Inning	0
7th Inning and Beyond	0
Opponent Total	0
Last HR Given Up	
Longest Stretch Without HR Allowed	0
Current Streak of No HR Allowed	0

#### **HOME RUN TRACKER**

Player	Date	Opp.	On base-outs







## By The Numbers



STAF	RTER!	S GA	ME	-BY	-GAN	1E	
Opponent	W-L	ΙP	Н	R	ER	ВВ	K
Miami (Ohio)							
Miami (Ohio)							
Miami (Ohio)							
Bryant							
Bryant							
Bryant							
@ La. Tech							
@ La. Tech							
vs. Arizona							
vs. Nebraska							
vs. Oklahoma St.							
ULM							
ULM							
Rhode Island							
Rhode Island							
Rhode Island							
Alcorn St.							
Alcorn St.							
Mississippi St.							
Mississippi St.							
Mississippi St.							
New Orleans							
@ Missouri							
@ Missouri							
@ Missouri							
Grambling St.							
Alabama							
@ Alabama							
@ Alabama							
Grand Canyon							
Grand Canyon							
LSU							
LSU							
LSU							
@ Missouri St.							
Georgia							
Georgia							
Georgia							
Memphis							
vs. Memphis							
@ Auburn							
@ Auburn							
@ Auburn							
vs. Kansas St.							
Ole Miss							
Ole Miss							
Ole Miss							
a Tennessee							
Tennessee							
Tennessee							
Vanderbilt							
Vanderbilt							
Vanderbilt							
@Texas A&M							
@Texas A&M							
@Texas A&M							

BUL	LPEN	GA	ME-	·BY-	GAN	1E	
Opponent	W-L-S	ΙP	Н	R	ER	ВВ	K
Miami (Ohio)							
Miami (Ohio)							
Miami (Ohio)							
Bryant							
Bryant							
Bryant							
@ La. Tech							
@ La. Tech							
vs. Arizona							
vs. Nebraska							
vs. Oklahoma St.							
ULM							
ULM							
Rhode Island							
Rhode Island							
Rhode Island							
Alcorn St.							
Alcorn St.							
Mississippi St.							
Mississippi St.							
Mississippi St.							
New Orleans							
@ Missouri							
@ Missouri							
@ Missouri							
Grambling St.							
@ Alabama							
@ Alabama							
@ Alabama							
Grand Canyon							
Grand Canyon							
LSU							
LSU							
LSU							
@ Missouri St.							
Georgia							
Georgia							
Georgia							
Memphis							
vs. Memphis							
@ Auburn							
@ Auburn							
@ Auburn							
vs. Kansas St.							
Ole Miss							
Ole Miss							
Ole Miss							
@ Tennessee							
@ Tennessee @ Tennessee							
Wanderbilt							
Vanderbilt Vanderbilt							
Vanderbilt @Texas A&M							
@Texas A&M							
@Texas A&M							
⊕ ιτλα3 AαIVI							

RECORD PER STARTER		
Pitcher (Total Starts)		Record
QUALITY STARTS		
Pitcher (Total Starts)	QS	Record
RUN SUPPORT		
Pitcher (Total Starts)	Runs	Per Start







## Game-By-Game Batting Order

**2016 RECORD:** 26-29 • HOME: 20-14 • AWAY: 3-15 • NEUTRAL: 3-0 • SEC: 7-23

Date	Opposing team	1	2	3	4	5	6	7	8	9
Feb. 19, 2016	CENTRAL MICHIGAN	Cole	Shaddy	Eagan	Gassaway	Nomura	Bonfield	Catron	Bernal	Pennell
Feb. 20, 2016	CENTRAL MICHIGAN	Cole	Shaddy	Eagan	Gassaway	Nomura	Arledge	Benninghoff	Bernal	Koch
Feb. 21, 2016	CENTRAL MICHIGAN	Cole	Shaddy	Eagan	Gassaway	Nomura	Bonfield	Catron	Bernal	Pennell
Feb. 23, 2016	MISS. VALLEY STATE	Cole	Shaddy	Eagan	Gassaway	Nomura	Bonfield	Catron	Bernal	Koch
Feb. 24, 2016	MISS. VALLEY STATE	Simms	Arledge	Eagan	Bonfield	Catron	Benninghoff	Bernal	Pennell	Scroggins
Feb. 26, 2016	vs. Rice^	Cole	Shaddy	Eagan	Gassaway	Nomura	Bonfield	Catron	Bernal	Pennell
Feb. 27, 2016	vs. Houston^	Cole	Shaddy	Eagan	Gassaway	Nomura	Bonfield	Benninghoff	Bernal	Pennell
Feb. 28, 2016	vs. Texas Tech^	Cole	Shaddy	Eagan	Gassaway	Nomura	Bonfield	Arledge	Bernal	Pennell
March 2, 2016	LOUISIANA TECH	Cole	Shaddy	Eagan	Gassaway	Nomura	Spanberger	Arledge	Bernal	Pennell
March 4, 2016	EASTERN ILLINOIS	Cole	Arledge	Eagan	Shaddy	Catron	Nomura	Bernal	Spanberger	Koch
March 5, 2016	EASTERN ILLINOIS	Arledge	Shaddy	Eagan	Gassaway	Catron	Bonfield	Bernal	Pennell	Scroggins
March 6, 2016	EASTERN ILLINOIS	Cole	Arledge	Eagan	Catron	Shaddy	Nomura	Taccolini	Bernal	Pennell
March 9, 2016	GONZAGA	Arledge	Shaddy	Eagan	Gassaway	Nomura	Catron	Spanberger	Bernal	Gosser
March 11, 2016	WESTERN ILLINOIS	Arledge	Shaddy	Eagan	Gassaway	Nomura	Bonfield	Koch	Bernal	Pennell
March 12, 2016	WESTERN ILLINOIS	Cole	Arledge	Eagan	Gassaway	Nomura	Bonfield	Spanberger	Bernal	Pennell
March 13, 2016	WESTERN ILLINOIS	Cole	Arledge	Eagan	Bonfield	Nomura	Shaddy	Spanberger	Bernal	Pennell
March 15, 2016	GRAMBLING STATE	Cole	Arledge	Eagan	Bonfield	Nomura	Shaddy	Spanberger	Bernal	Pennell
March 16, 2016	GRAMBLING STATE	Arledge	Shaddy	Eagan	Gassaway	Nomura	Bonfield	Catron	Bernal	Koch
March 18, 2016	at South Carolina*	Arledge	Cole	Eagan	Gassaway	Nomura	Shaddy	Bonfield	Bernal	Pennell
March 19, 2016	at South Carolina*	Cole	Arledge	Eagan	Bonfield	Nomura	Shaddy	Spanberger	Bernal	Pennell
March 20, 2016	at South Carolina*	Simms	Eagan	Shaddy	Bonfield	Nomura	Gassaway	Spanberger	Gosser	Scroggins
March 25, 2016	AUBURN*	Eagan	Simms	Shaddy	Gassaway	Nomura	Bonfield	Spanberger	Bernal	Pennell
March 26, 2016	AUBURN*	Eagan	Arledge	Shaddy	Gassaway	Nomura	Bonfield	Spanberger	Bernal	Pennell
March 27, 2016	AUBURN*	Eagan	Arledge	Shaddy	Gassaway	Nomura	Bonfield	Spanberger	Bernal	Pennell
March 29, 2016	at Oklahoma State	Eagan	Benninghoff	Shaddy	Gassaway	Nomura	Bonfield	Spanberger	Bernal	Pennell
April 1, 2016	MISSOURI*	Eagan	Arledge	Shaddy	Gassaway	Nomura	Bonfield	Catron	Bernal	Pennell
April 2, 2016	MISSOURI*	Eagan	Cole	Shaddy	Gassaway	Nomura	Spanberger	Catron	Bernal	Pennell
April 3, 2016	MISSOURI*	Eagan	Arledge	Shaddy	Gassaway	Nomura	Bonfield	Catron	Bernal	Pennell
April 6, 2016	at Memphis	Eagan	Shaddy	Catron	Gassaway	Nomura	Bonfield	Bernal	Koch	Cole
April 8, 2016	at Ole Miss*	Eagan	Shaddy	Catron	Gassaway	Nomura	Bonfield	Bernal	Pennell	Cole
April 9, 2016	at Ole Miss*	Eagan	Shaddy	Bonfield	Gassaway	Bernal	Nomura	Pennell	Koch	Arledge
April 10, 2016	at Ole Miss*	Eagan	Shaddy	Bonfield	Gassaway	Bernal	Nomura	Pennell	Koch	Arledge
April 12, 2016	ULM%	Eagan	Shaddy	Bonfield	Gassaway	Catron	Bernal	Koch	Spanberger	Scroggins
April 14, 2016	FLORIDA*	Simms	Shaddy	Eagan	Bonfield	Gosser	Bernal	Spanberger	Pennell	Nomura
April 15, 2016	FLORIDA*	Eagan	Shaddy	Bonfield	Gassaway	Bernal	Koch	Pennell	Nomura	Arledge
April 16, 2016	FLORIDA*	Cole	Shaddy	Eagan	Bonfield	Catron	Bernal	Nomura	Spanberger	Pennell
April 19, 2016	CREIGHTON	Eagan	Catron	Bonfield	Bernal	Shaddy	Koch	Spanberger	Nomura	Scroggins
April 22, 2016	at Kentucky*	Eagan	Shaddy	Bonfield	Bernal	Koch	Spanberger	Nomura	Pennell	Scroggins
April 23, 2016	at Kentucky*	Eagan	Shaddy	Bonfield	Bernal	Spanberger	Koch	Nomura	Pennell	Scroggins
April 23, 2016	at Kentucky*	Eagan	Shaddy	Bonfield	Gassaway	Spanberger	Bernal	Nomura	Pennell	Scroggins
April 26, 2016	OKLAHOMA STATE	Eagan	Shaddy	Bonfield	Spanberger	Bernal	Nomura	Koch	Cole	Scroggins
April 30, 2016	TEXAS A&M*	Eagan	Shaddy	Bonfield	Gassaway	Spanberger	Bernal	Nomura	Pennell	Scroggins
April 30, 2016	TEXAS A&M*	Eagan	Shaddy	Bonfield	Catron	Bernal	Nomura	Spanberger	Pennell	Scroggins
May 1, 2016	TEXAS A&M*	Eagan	Arledge	Bonfield	Gassaway	Bernal	Nomura	Shaddy	Pennell	Scroggins
May 3, 2016	at Missouri State	Eagan	Shaddy	Bonfield	Gassaway	Catron	Bernal	Nomura	Koch	Cole
May 6, 2016	at LSU*	Eagan	Shaddy	Bonfield	Gassaway	Bernal	Nomura	Arledge	Pennell	Scroggins
May 7, 2016	at LSU*	Eagan	Cole	Bonfield	Shaddy	Arledge	Bernal	Nomura	Pennell	Scroggins
May 8, 2016	at LSU*	Eagan	Shaddy	Bonfield	Catron	Nomura	Gassaway	Bernal	Spanberger	Pennell
May 13, 2016	ALABAMA*	Eagan	Nomura	Shaddy	Bonfield	Catron	Bernal	Koch	Spanberger	Scroggins
May 14, 2016	ALABAMA*	Shaddy	Eagan	Bonfield	Nomura	Bernal	Gosser	Gassaway	Spanberger	Pennell
May 15, 2016	ALABAMA*	Eagan	Shaddy	Bonfield	Gassaway	Bernal	Nomura	Koch	Arledge	Cole
May 17, 2016	MISSOURI STATE	Eagan	Shaddy	Bonfield	Gassaway	Nomura	Bernal	Koch	Gosser	Arledge
May 19, 2016	at Mississippi State*	Shaddy	Nomura	Bonfield	Koch	Eagan	Spanberger	Gassaway	Bernal	Pennell
May 20, 2016	at Mississippi State*	Cole	Shaddy	Bonfield	Eagan	Koch	Nomura	Bernal	Spanberger	Scroggins
May 21, 2016	at Mississippi State*	Cole	Arledge	Eagan	Shaddy	Koch	Nomura	Gassaway	Bernal	Pennell

<sup>^ -</sup> Houston College Classic (Houston, Texas) • \* - SEC Game • % - Played at Dickey-Stephens Park (North Little Rock, Ark.) • ! - Played at AutoZone Park (Memphis, Tenn.)







## Defensive Starting Lineups

**2016 RECORD:** 26-29 • **HOME:** 20-14 • **AWAY:** 3-15 • **NEUTRAL:** 3-0 • **SEC:** 7-23

Date	Opposing team	С	1B	2B	3B	SS	LF	CF	RF	DH
Feb. 19, 2016	CENTRAL MICHIGAN	Pennell	Gassaway	Nomura	Shaddy	Bernal	Bonfield	Eagan	Cole	Catron
Feb. 20, 2016	CENTRAL MICHIGAN	Koch	Gassaway	Nomura	Shaddy	Bernal	Arledge	Eagan	Cole	Benninghoff
Feb. 21, 2016	CENTRAL MICHIGAN	Pennell	Gassaway	Nomura	Shaddy	Bernal	Bonfield	Eagan	Cole	Catron
Feb. 23, 2016	MISS. VALLEY STATE	Koch	Gassaway	Nomura	Shaddy	Bernal	Bonfield	Eagan	Cole	Catron
Feb. 24, 2016	MISS. VALLEY STATE	Pennell	Catron	Scroggins	Eagan	Bernal	Simms	Benninghoff	Arledge	Bonfield
Feb. 26, 2016	vs. Rice^	Pennell	Gassaway	Nomura	Shaddy	Bernal	Bonfield	Eagan	Cole	Catron
Feb. 27, 2016	vs. Houston^	Pennell	Gassaway	Nomura	Shaddy	Bernal	Bonfield	Eagan	Cole	Benninghoff
Feb. 28, 2016	vs. Texas Tech^	Pennell	Gassaway	Nomura	Shaddy	Bernal	Arledge	Eagan	Cole	Bonfield
March 2, 2016	LOUISIANA TECH	Pennell	Gassaway	Nomura	Shaddy	Bernal	Arledge	Eagan	Cole	Spanberger
March 4, 2016	EASTERN ILLINOIS	Koch	Eagan	Nomura	Shaddy	Bernal	Cole	Arledge	Spanberger	Catron
March 5, 2016	EASTERN ILLINOIS	Pennell	Gassaway	Scroggins	Shaddy	Bernal	Bonfield	Eagan	Arledge	Catron
March 6, 2016	EASTERN ILLINOIS	Pennell	Catron	Nomura	Shaddy	Bernal	Arledge	Eagan	Cole	Taccolini
March 9, 2016	GONZAGA	Gosser	Gassaway	Nomura	Shaddy	Bernal	Arledge	Eagan	Spanberger	Catron
March 11, 2016	WESTERN ILLINOIS	Pennell	Gassaway	Nomura	Shaddy	Bernal	Bonfield	Eagan	Arledge	Koch
March 12, 2016	WESTERN ILLINOIS	Pennell	Gassaway	Nomura	Eagan	Bernal	Cole	Arledge	Spanberger	Bonfield
March 13, 2016	WESTERN ILLINOIS	Pennell	Eagan	Nomura	Shaddy	Bernal	Cole	Arledge	Spanberger	Bonfield
March 15, 2016	GRAMBLING STATE	Pennell	Eagan	Nomura	Shaddy	Bernal	Bonfield	Arledge	Cole	Spanberger
March 16, 2016	GRAMBLING STATE	Koch	Gassaway	Nomura	Shaddy	Bernal	Bonfield	Eagan	Arledge	Catron
March 18, 2016	at South Carolina*	Pennell	Gassaway	Nomura	Shaddy	Bernal	Arledge	Eagan	Cole	Bonfield
March 19, 2016	at South Carolina*	Pennell	Eagan	Nomura	Shaddy	Bernal	Cole	Arledge	Spanberger	Bonfield
March 20, 2016	at South Carolina*	Gosser	Gassaway	Nomura	Shaddy	Scroggins	Bonfield	Eagan	Spanberger	Simms
March 25, 2016	AUBURN*	Pennell	Gassaway	Nomura	Shaddy	Bernal	Bonfield	Eagan	Spanberger	Simms
March 26, 2016	AUBURN*	Pennell	Gassaway	Nomura	Shaddy	Bernal	Arledge	Eagan	Spanberger	Bonfield
March 27, 2016	AUBURN*	Pennell	Gassaway	Nomura	Shaddy	Bernal	Arledge	Eagan	Spanberger	Bonfield
March 29, 2016	at Oklahoma State	Pennell	Gassaway	Nomura	Shaddy	Bernal	Benninghoff	Eagan	Spanberger	Bonfield
April 1, 2016	MISSOURI*	Pennell	Gassaway	Nomura	Shaddy	Bernal	Bonfield	Eagan	Arledge	Catron
April 2, 2016	MISSOURI*	Pennell	Gassaway	Nomura	Shaddy	Bernal	Cole	Eagan	Spanberger	Catron
April 6, 2016	MISSOURI*	Pennell	Gassaway	Nomura	Shaddy	Bernal	Bonfield	Eagan	Arledge	Catron
April 6, 2016	at Memphis!	Koch	Gassaway	Nomura	Shaddy	Bernal	Bonfield	Eagan	Cole Cole	Catron
April 8, 2016	at Ole Miss* at Ole Miss*	Pennell	Gassaway	Nomura	Shaddy Shaddy	Bernal	Bonfield Bonfield	Eagan	Arledge	Catron Koch
April 9, 2016 April 10, 2016	at Ole Miss*	Pennell Pennell	Gassaway Gassaway	Nomura Nomura	Shaddy	Bernal Bernal	Bonfield	Eagan Eagan	Arledge	Koch
April 12, 2016	ULM%	Koch	Gassaway	Scroggins	Shaddy	Bernal	Bonfield	Eagan	Spanberger	Catron
April 14, 2016	FLORIDA*	Pennell	Eagan	Nomura	Shaddy	Bernal	Bonfield	Simms	Spanberger	Gosser
April 15, 2016	FLORIDA*	Pennell	Gassaway	Nomura	Shaddy	Bernal	Bonfield	Eagan	Arledge	Koch
April 16, 2016	FLORIDA*	Pennell	Eagan	Nomura	Shaddy	Bernal	Bonfield	Cole	Spanberger	Catron
April 19, 2016	CREIGHTON	Koch	Eagan	Nomura	Scroggins	Bernal	Bonfield	Shaddy	Spanberger	Catron
April 22, 2016	at Kentucky*	Pennell	Eagan	Nomura	Scroggins	Bernal	Bonfield	Shaddy	Spanberger	Koch
April 23, 2016	at Kentucky*	Pennell	Eagan	Nomura	Scroggins	Bernal	Bonfield	Shaddy	Spanberger	Koch
April 23, 2016	at Kentucky*	Pennell	Eagan	Nomura	Scroggins	Bernal	Bonfield	Shaddy	Spanberger	Gassaway
April 26, 2016	OKLAHOMA STATE	Pennell	Eagan	Nomura	Scroggins	Bernal	Cole	Shaddy	Spanberger	Bonfield
April 30, 2016	TEXAS A&M*	Pennell	Eagan	Nomura	Scroggins	Bernal	Bonfield	Shaddy	Spanberger	Gassaway
April 30, 2016	TEXAS A&M*	Pennell	Eagan	Nomura	Scroggins	Bernal	Bonfield	Shaddy	Spanberger	Catron
May 1, 2016	TEXAS A&M*	Pennell	Gassaway	Nomura	Scroggins	Bernal	Bonfield	Eagan	Arledge	Shaddy
May 3, 2016	at Missouri State	Koch	Gassaway	Nomura	Eagan	Bernal	Bonfield	Shaddy	Cole	Catron
May 6, 2016	at LSU*	Pennell	Eagan	Nomura	Scroggins	Bernal	Bonfield	Shaddy	Arledge	Gassaway
May 7, 2016	at LSU*	Pennell	Eagan	Nomura	Scroggins	Bernal	Arledge	Shaddy	Cole	Bonfield
May 8, 2016	at LSU*	Pennell	Gassaway	Nomura	Eagan	Bernal	Bonfield	Shaddy	Spanberger	Catron
May 13, 2016	ALABAMA*	Koch	Eagan	Nomura	Scroggins	Bernal	Bonfield	Shaddy	Spanberger	Catron
May 14, 2016	ALABAMA*	Pennell	Gassaway	Nomura	Eagan	Bernal	Bonfield	Shaddy	Spanberger	Gosser
May 15, 2016	ALABAMA*	Koch	Gassaway	Nomura	Eagan	Bernal	Bonfield	Shaddy	Arledge	Cole
May 17, 2016	MISSOURI STATE	Koch	Gassaway	Nomura	Eagan	Bernal	Bonfield	Shaddy	Arledge	Gosser
May 19, 2016	at Mississippi State*	Pennell	Gassaway	Nomura	Eagan	Bernal	Bonfield	Shaddy	Spanberger	Koch
May 20, 2016	at Mississippi State*	Koch	Eagan	Nomura	Scroggins	Bernal	Bonfield	Shaddy	Cole	Spanberger
May 21, 2016	at Mississippi State*	Pennell	Gassaway	Nomura	Eagan	Bernal	Arledge	Shaddy	Cole	Koch

<sup>^ -</sup> Houston College Classic (Houston, Texas) • \* - SEC Game • % - Played at Dickey-Stephens Park (North Little Rock, Ark.) • ! - Played at AutoZone Park (Memphis, Tenn.)







### $\neg$

### THE LAST TIME AN ARKANSAS PLAYER...

5 Hits in a game	Tucker Pennell at No. 13 LSU, May 7, 2016 Andy Wilkins at No. 9 Oklahoma (Norman Regional), May 31, 2009 Jeremy Jackson vs. Northeastern (Okla.), April 16, 1997
2 Hits in an inning Tyler	Spoon and Brian Anderson, at No. 6 South Carolina, March 22, 2013
2 Doubles in a game	Grant Koch vs. Alabama, May 13, 2016
3 Doubles in a game	Joe Serrano vs. South Alabama, February 28, 2014
4 Doubles in a game	Rodney Nye vs. La. Tech, March 31, 1998
2 Triples in a game	Bobby Wernes vs. North Dakota, Feb. 14, 2015
	Tim Carver vs. Oral Roberts, April 24, 2012
	Michael Bernal vs. Auburn, March 26, 2016
	Brett Eibner vs. Grambling State, June 4, 2010
	Rick Nomura vs. Gonzaga, March 9, 2016
	Michael Bernal vs. Auburn, March 26, 2016
	Aaron Murphree vs. OSU, So. Dakota St. & Siena, March 2-8, 2008
	Aaron Murphree vs. OSU, So. Dakota St. & Siena, March 2-8, 2008 Aaron Murphree vs. OSU, So. Dakota St. & Siena, March 2-9, 2008
	Adron Murphree vs. 030, 30. Dakota 3t. & Siena, March 2 9, 2006
	Joe Serrano and Andrew Benintendi at Auburn, April 3, 2015
back to back frome Rans.	
	Rick Nomura vs. Grambling State, March 15, 2016
	Andrew Benintendi vs Mississippi Valley State, April 8, 2015
6 Runs in a game	Jeremy Jackson vs. Northeastern (Okla.), April 16, 1997
4 RBI in a game	Clark Eagan vs Alabama, May 14, 2016
•	Rick Nomura vs. Gonzaga, March 9, 2016
•	
	rett Eibner vs. Grambling State (Fayetteville Regional), June 4, 2010
	Rodney Nye vs. ORU, April 14, 1999
9 RBI in a game	Ryan Lundquist vs. Central Missouri St., March 4, 1997
	•
2 Stolen bases in a game	Carson Shaddy at #14 Ole Miss, April 8, 2016
2 Stolen bases in a game 3 Stolen bases in a game	Carson Shaddy at #14 Ole Miss, April 8, 2016 Andrew Benintendi vs Stephen F. Austin, April 15, 2015
2 Stolen bases in a game 3 Stolen bases in a game 4 Stolen bases in a game	Carson Shaddy at #14 Ole Miss, April 8, 2016
2 Stolen bases in a game 3 Stolen bases in a game 4 Stolen bases in a game Stole home	
2 Stolen bases in a game 3 Stolen bases in a game 4 Stolen bases in a game Stole home	
2 Stolen bases in a game 3 Stolen bases in a game 4 Stolen bases in a game Stole home	
2 Stolen bases in a game 3 Stolen bases in a game 4 Stolen bases in a game Stole home	
2 Stolen bases in a game 3 Stolen bases in a game 4 Stolen bases in a game Stole home	
2 Stolen bases in a game 3 Stolen bases in a game 4 Stolen bases in a game Stole home	
2 Stolen bases in a game 3 Stolen bases in a game 4 Stolen bases in a game Stole home	
2 Stolen bases in a game 3 Stolen bases in a game 4 Stolen bases in a game Stole home	
2 Stolen bases in a game 3 Stolen bases in a game 4 Stolen bases in a game 5 Stolen bases in a game 2 Errors in a game 3 Errors in a game 4 Errors in a game 9-Inning no-hitter 9-Inning combined no-hitt	
2 Stolen bases in a game 3 Stolen bases in a game 4 Stolen bases in a game 5 Stolen bases in a game 2 Errors in a game 3 Errors in a game 4 Errors in a game 9-Inning no-hitter 9-Inning combined no-hitt 1-Hitter	
2 Stolen bases in a game 3 Stolen bases in a game 4 Stolen bases in a game 5 Stolen bases in a game 2 Errors in a game 3 Errors in a game 4 Errors in a game 9-Inning no-hitter 9-Inning combined no-hitt 1-Hitter	
2 Stolen bases in a game 3 Stolen bases in a game 4 Stolen bases in a game 5 Stolen bases in a game 2 Errors in a game 3 Errors in a game 4 Errors in a game 9-Inning no-hitter 9-Inning combined no-hitt	
2 Stolen bases in a game 3 Stolen bases in a game 4 Stolen bases in a game 5 Stolen bases in a game 2 Errors in a game 3 Errors in a game 4 Errors in a game 9-Inning no-hitter 9-Inning combined no-hitt 1-Hitter	
2 Stolen bases in a game 3 Stolen bases in a game 4 Stolen bases in a game 5 Stolen bases in a game 2 Errors in a game 3 Errors in a game 4 Errors in a game 9-Inning no-hitter 9-Inning combined no-hitt 1-Hitter	
2 Stolen bases in a game 3 Stolen bases in a game 4 Stolen bases in a game 5 Stolen bases in a game 2 Errors in a game 3 Errors in a game 9-Inning no-hitter 9-Inning combined no-hitt 1-Hitter 1-Hitter 2-Hitter 2-Hitter 3-Hitter 3-Hitter 3-Hitter combined Complete game	
2 Stolen bases in a game 3 Stolen bases in a game 4 Stolen bases in a game 5 Stolen bases in a game 5 Errors in a game 6 Errors in a game 9-Inning no-hitter 9-Inning combined no-hitt 1-Hitter 1-Hitter 2-Hitter combined Loseke H), Willey (0.2 IP, 1 H), Rodr 3-Hitter 3-Hitter combined Complete game Complete game shutout	
2 Stolen bases in a game 3 Stolen bases in a game 4 Stolen bases in a game 5 Stolen bases in a game 2 Errors in a game 3 Errors in a game 9-Inning no-hitter 9-Inning combined no-hitt 1-Hitter 1-Hitter 2-Hitter 2-Hitter 3-Hitter combined 3-Hitter 3-Hitter combined Complete game Complete game shutout 10-inning or more start	
2 Stolen bases in a game 3 Stolen bases in a game 4 Stolen bases in a game 5 Stolen bases in a game 5 Errors in a game 6 Errors in a game 7 Errors in a game 9 Inning no-hitter 9 Inning combined no-hitt 1 Hitter 1 Hitter 2 Hitter 2 Hitter 3 Hitter combined Complete game Complete game Complete game shutout 10 Inning or more start Had 10 strikeouts Had 11 strikeouts Had 11 strikeouts	
2 Stolen bases in a game 3 Stolen bases in a game 4 Stolen bases in a game 5 Stolen bases in a game 5 Errors in a game 6 Errors in a game 7 Errors in a game 9 Inning no-hitter 9 Inning combined no-hitt 1 Hitter 1 Hitter 2 Hitter 2 Hitter 3 Hitter combined Complete game Complete game Complete game shutout 10 Inning or more start Had 10 strikeouts Had 11 strikeouts Had 11 strikeouts	
2 Stolen bases in a game 3 Stolen bases in a game 4 Stolen bases in a game 5 Stolen bases in a game 2 Errors in a game 3 Errors in a game 4 Errors in a game 9-Inning no-hitter 9-Inning combined no-hitt 1-Hitter 1-Hitter combinedCol 2-Hitter 2-Hitter 3-Hitter combined Complete game Complete game shutout 10-inning or more start Had 10 strikeouts Had 11 strikeouts Had 12 strikeouts Had 12 strikeouts	
2 Stolen bases in a game 3 Stolen bases in a game 4 Stolen bases in a game 5 Stolen bases in a game 2 Errors in a game 3 Errors in a game 4 Errors in a game 9-Inning no-hitter 9-Inning combined no-hitt 1-Hitter 1-Hitter 2-Hitter combined 2-Hitter 3-Hitter 3-Hitter combined Complete game Complete game Complete game shutout 10-inning or more start Had 10 strikeouts Had 11 strikeouts Had 13 strikeouts Had 13 strikeouts Had 14 strikeouts	
2 Stolen bases in a game 3 Stolen bases in a game 4 Stolen bases in a game 5 Stolen bases in a game 2 Errors in a game 3 Errors in a game 4 Errors in a game 9-Inning no-hitter 9-Inning combined no-hitt 1-Hitter 1-Hitter 2-Hitter combined 2-Hitter 3-Hitter 3-Hitter combined Complete game Complete game Complete-game shutout 10-inning or more start Had 10 strikeouts Had 11 strikeouts Had 13 strikeouts Had 13 strikeouts Had 14 strikeouts Had 15 strikeouts	
2 Stolen bases in a game 3 Stolen bases in a game 4 Stolen bases in a game 5 Stolen bases in a game 2 Errors in a game 3 Errors in a game 4 Errors in a game 9-Inning no-hitter 9-Inning combined no-hitt 1-Hitter 1-Hitter 2-Hitter combined 2-Hitter 2-Hitter combined Complete game Complete game Complete-game shutout 10-inning or more start Had 10 strikeouts Had 11 strikeouts Had 12 strikeouts Had 13 strikeouts Had 15 strikeouts Had 15 strikeouts Had 15 strikeouts Had 15 strikeouts Had 16 strikeouts	

### THE LAST TIME AN ARKANSAS TEAM...

0 140	
	vs. Gonzaga, March 9, 2016
Scored 11 runs	vs. SE Missouri Statae, March 18, 2015
Scored 12 runs	vs. Memphis, April 6, 2016
Scored 13 runs	vs. Loyola Marymount, March 7, 2015
Scored 14 runs	vs. Auburn, March 26, 2016
	vs. Western Illinois, March 12, 2016
	at Missouri State, April 18, 2007
	vs. Villanova, February 19, 2012
	vs. Missouri State, June 5, 2015
	bling State (Fayetteville Regional), June 4, 2010
	vs. Mississippi Valley State, Feb. 24, 2016
Scored 21 runs	vs. Mississippi Valley State, Feb. 23, 2016
Scored 22 runs	vs. Louisiana Tech, Feb. 14, 2004
Scored 23 runs	Never
Scored 24 runs	Missouri Southern, Feb. 11, 1998
	Missouri Southern, Feb. 4, 2001
	vs. Iowa (in Arlington, Texas), Feb. 14, 1997
	Never
	vs. Wisconsin-Milwaukee (2), Feb. 18, 2007
	Morningside, April 6, 1968
	at South Carolina, March 30, 1997
Scored 31-32 runs	32 vs. Saint Louis, April 7, 2010
Scored 33 + runs	
Had 14 hits	vs. Auburn, March 26, 2016
	at No. 13 LSU, May 7, 2016
	vs. North Dakota, Feb. 14, 2015
	vs. Memphis, April 6, 2016
	vs. McHiphis, April 6, 2010
	vs. Mississippi Valley State, Feb. 23, 2016
	at Mississippi State, April 11, 2010
	Kentucky, April 28, 2001
	vs. Wisconsin-Milwaukee (2), Feb. 18, 2007
Had 23 hits	Centenary, March 31, 1999
Had 24 hits	Georgia, March 17, 2001
Had 25 hits	at Centenary, March 23, 2005
Had 26-29 hits	
	vs. Saint Louis, April 7, 2010
	32 vs. Southwest Baptist, March 21, 1984
1100 01 1110	
4 Frrors in a game	at No. 13 LSU, May 7, 2016
	vs. #2 Florida, April 14, 2016
	vs. #2 Florida, April 11, 2010
	vs.Eastern miliois, March 3, 2016
r citors iii a gaine	VS. Ld. 18C11, Md1C11 20, 2001
Was Shutaut	vs Florida, May 22, 2015 (10-0)
	vs. LSU, April 23-24, 2005 (7-0, 6-0)
	vs. Missouri State, May 17, 2016
	at #3 Virginia, May 31, 2014
Held to 3 hits	vs Florida, May 21, 2015 (0-10)
	vs. Auburn, March 25-27, 2016
Swept an SEC Road Series (three games)	at Alabama, April 30-May 2, 2015
Was Swept in SEC Home Series	vs. Alabama, May 13-15, 2016
Was Swept in SEC Road Series	at No. 13 LSU, May 6-8, 2016
•	
•	vs. Grambling State, March 15-16, 2016
Swept a Non-conference Home Series	vs. Grambling State, March 15-16, 2016 at McNeese State, March 23-24, 2010
Swept a Non-conference Home Series Swept a Non-conference Road Series	at McNeese State, March 23-24, 2010
Swept a Non-conference Home Series Swept a Non-conference Road Series Was Swept in a Non-conference Home Series	at McNeese State, March 23-24, 2010 Gonzaga, March 10-11, 2015
Swept a Non-conference Home Series Swept a Non-conference Road Series Was Swept in a Non-conference Home Series Was Swept in a Non-conference Road Series	at McNeese State, March 23-24, 2010 Gonzaga, March 10-11, 2015 at Nebraska, April 16, 2013
Swept a Non-conference Home Series	at McNeese State, March 23-24, 2010 
Swept a Non-conference Home Series	at McNeese State, March 23-24, 2010 
Swept a Non-conference Home Series	at McNeese State, March 23-24, 2010 
Swept a Non-conference Home Series	at McNeese State, March 23-24, 2010 
Swept a Non-conference Home Series	







## Game-By-Game Hitting

**2016 RECORD:** 26-29 • HOME: 20-14 • AWAY: 3-15 • NEUTRAL: 3-0 • SEC: 7-23

Date	Opponent	AB	R	Н	RBI	2B	3B	HR	BB	IBB	SB	CS	НВР	SAC	SF	GDP	K	P0	Α	Ε	Avg
Feb 19, 2016	CENTRAL MICHIGAN	30	6	8	4	0	1	0	2	0	0	0	2	3	0	0	6	27	13	0	.267
Feb 20, 2016	CENTRAL MICHIGAN	28	4	9	3	0	0	0	2	0	0	1	0	3	1	2	9	27	13	0	.293
Feb 21, 2016	CENTRAL MICHIGAN	27	9	10	7	1	1	1	7	0	1	0	0	0	1	0	2	24	13	1	.318
Feb 23, 2016	MISS. VALLEY STATE	40	21	19	21	3	2	3	10	0	0	0	0	0	3	0	4	27	15	2	.368
Feb 24, 2016	MISS. VALLEY STATE	37	20	15	19	4	0	3	10	0	1	0	1	1	4	0	4	27	16	0	.377
Feb 26, 2016	vs Rice^	31	5	7	4	4	0	0	3	0	0	0	3	1	1	0	4	27	11	0	.352
Feb 27, 2016	vs Houston^	38	12	13	11	1	0	3	3	0	0	0	1	0	0	0	9	27	9	0	.351
Feb 28, 2016	vs Texas Tech^	36	10	12	7	2	1	2	4	0	3	0	2	1	1	1	8	27	11	0	.348
Mar 02, 2016	LOUISIANA TECH	33	2	6	2	0	0	1	4	1	2	0	0	0	0	1	8	27	13	0	.330
Mar 04, 2016	EASTERN ILLINOIS	33	5	8	5	0	1	2	4	0	2	0	0	0	0	0	7	27	10	0	.321
Mar 05, 2016	EASTERN ILLINOIS	44	8	11	8	2	0	3	13	1	1	0	0	1	0	1	5	36	22	6	.313
Mar 06, 2016	EASTERN ILLINOIS	28	3	6	3	2	0	0	8	2	0	2	1	2	1	0	3	27	14	2	.306
Mar 09, 2016	GONZAGA	35	10	10	9	1	0	1	7	0	0	1	1	0	0	0	8	27	7	1	.305
Mar 11, 2016	WESTERN ILLINOIS	32	3	4	3	1	0	1	5	0	2	0	1	2	0	0	5	30	13	3	.292
Mar 12, 2016	WESTERN ILLINOIS	39	9	15	9	6	0	2	3	0	4	0	0	0	1	0	3	27	16	1	.299
Mar 13, 2016	WESTERN ILLINOIS	28	3	6	3	1	0	0	3	0	1	0	2	2	0	1	9	27	13	1	.295
Mar 15, 2016	GRAMBLING STATE	40	14	15	13	6	0	1	5	0	0	0	3	0	1	0	6	27	13	0	.301
Mar 16, 2016	GRAMBLING STATE	25	3	4	2	1	0	0	7	0	2	1	1	0	1	1	5	27	11	1	.295
Mar 18, 2016	at South Carolina*	39	6	12	6	3	0	2	1	0	0	0	0	0	0	0	13	24	13	0	.295
Mar 19, 2016	at South Carolina*	29	2	4	1	0	0	0	4	0	1	0	2	0	0	2	9	24	8	0	.289
Mar 20, 2016	at South Carolina*	33	6	9	4	2	0	0	3	0	2	0	1	0	1	0	11	24	9	1	.288
Mar 25, 2016	AUBURN*	32	3	9	3	2	0	0	7	0	0	0	0	0	0	1	5	27	11	0	.288
Mar 26, 2016	AUBURN*	38	14	14	11	2	0	4	7	0	0	0	0	0	0	1	2	27	9	0	.292
Mar 27, 2016	AUBURN*	32	3	7	3	0	0	0	3	0	0	0	0	0	0	0	8	27	12	0	.289
Mar 29, 2016	at Oklahoma State	34	4	8	3 7	2	0	0	6 1	0	0	1	0	1	0	2	10	24	10	1	.287
Apr 01, 2016	MISSOURI*	34	7	13		2	0	0	•	0	0	0	0	0	-	0	6	27	9	2	.290
Apr 02, 2016 Apr 03, 2016	MISSOURI* MISSOURI*	35 32	5 1	8	5 1	1	0	1	4	0	0	0	1	1	0	0	7 10	27 27	10 6	1	.288 .285
Apr 06, 2016	at Memphis!	42	12	16	7	3	0	1	2	0	2	0	0	1	1	2	6	27	6	1	.289
Apr 08, 2016	at Ole Miss*	33	3	7	3	3	0	0	2	0	3	0	0	0	1	0	13	24	5	0	.286
Apr 09, 2016	at Ole Miss*	38	9	14	8	3	1	1	6	0	0	1	0	0	1	1	6	24	11	2	.289
Apr 10, 2016	at Ole Miss*	37	7	10	5	1	0	1	4	0	0	0	2	0	0	3	6	24	10	0	.288
Apr 12, 2016	ULM%	27	3	6	3	2	0	0	5	1	0	0	4	1	1	2	7	27	9	1	.287
Apr 14, 2016	FLORIDA*	38	8	10	7	2	0	2	4	0	1	0	2	0	0	0	14	27	9	5	.286
Apr 15, 2016	FLORIDA*	35	2	9	2	2	0	1	0	0	0	0	1	0	0	0	8	27	19	2	.285
Apr 16, 2016	FLORIDA*	35	2	9	2	3	0	0	2	0	0	1	0	0	0	0	14	27	10	1	.284
Apr 19, 2016	CREIGHTON	33	6	11	5	1	0	1	2	0	1	1	0	0	0	1	2	27	14	1	.286
Apr 22, 2016	at Kentucky*	35	1	7	1	0	0	1	2	0	0	1	0	1	0	0	6	30	16	1	.283
Apr 23, 2016	at Kentucky*	26	2	5	2	1	0	0	1	0	0	0	0	0	0	1	1	21	7	1	.282
Apr 23, 2016	at Kentucky*	26	4	5	4	2	0	1	1	0	0	0	0	1	0	0	6	20	5	0	.280
Apr 26, 2016	OKLAHOMA STATE	32	7	11	7	1	1	1	4	0	0	1	2	1	1	0	6	27	8	1	.281
Apr 30, 2016	TEXAS A&M*	35	9	13	9	3	1	1	6	0	1	0	0	0	1	2	9	27	12	0	.284
Apr 30, 2016	TEXAS A&M*	44	8	14	8	1	0	1	8	0	1	0	0	0	0	1	16	33	19	3	.285
May 01, 2016	TEXAS A&M*	35	2	8	2	0	1	1	2	0	0	0	0	0	0	0	5	27	11	1	.283
May 03, 2016	at Missouri State	34	6	10	5	2	1	1	3	0	0	0	1	0	0	3	6	24	8	1	.284
May 06, 2016	at LSU*	32	4	8	3	3	0	1	4	1	3	0	1	0	0	0	8	24	12	2	.283
May 07, 2016	at LSU*	45	9	15	7	2	0	0	7	0	2	0	0	0	0	0	11	28	8	4	.284
May 08, 2016	at LSU*	33	1	8	1	0	0	0	1	0	1	1	0	0	0	0	6	24	12	0	.283
May 13, 2016	ALABAMA*	37	6	11	6	4	1	1	4	0	1	0	0	0	0	1	6	27	13	0	.284
May 14, 2016	ALABAMA*	36	4	12	4	1	0	1	4	0	0	0	0	0	0	2	11	27	10	0	.285
May 15, 2016	ALABAMA*	33	4	4	3	1	0	1	5	0	0	0	1	0	0	0	9	27	13	0	.282
May 17, 2016	MISSOURI STATE	27	2	1	2	0	0	0	4	0	0	0	2	0	1	0	12	27	8	2	.278
May 19, 2016	at Mississippi State*	29	0	5	0	0	0	0	2	0	0	1	0	0	0	2	10	24	10	5	.276
May 20, 2016	at Mississippi State*	31	1	5	1	0	0	0	2	0	1	1	0	1	0	0	10	24	12	2	.274
May 21, 2016	at Mississippi State*	40	4	13	4	0	0	1	1	0	11	0	1	0	0	0	13	24	13	3	.275
Totals		1870	324	515	288	90	13	49	222	6	40	14	39	26	24	34	413	1452	620	63	.275

<sup>^ -</sup> Houston College Classic (Houston, Texas) • \* - SEC Game • % - Played at Dickey-Stephens Park (North Little Rock, Ark.) • ! - Played at AutoZone Park (Memphis, Tenn.)







## Game-By-Game Pitching

**2016 RECORD:** 26-29 • **HOME:** 20-14 • **AWAY:** 3-15 • **NEUTRAL:** 3-0 • **SEC:** 7-23

Feb 19, 2016   CENTRAL MICHIGAN   9.0   2   1   1   3   7   0   0   0   0   0   1   1   0   6-1   1	1 1 1 1 2 2 2 2 2 2 3 3 3 3 3 3 3 4 4 4 5 5 5	2.00 2.08 2.57 2.05 2.04 2.18 2.66 2.70 2.63 3.12 2.95 3.78 3.56 3.52 3.31
Feb 21, 2016	1 1 1 2 2 2 2 2 3 3 3 3 3 3 3 4 4 4 5 5	2.08 2.57 2.05 2.04 2.18 2.66 2.70 2.63 3.12 2.95 3.78 3.56 3.52
Feb 23, 2016 MISS. VALLEY STATE 9.0 7 4 4 4 1 11 1 1 0 0 1 2 0 0 0 1 0 20-0 5 Feb 26, 2016 WS Rice^A 9.0 6 2 2 1 10 0 0 0 0 1 0 0 0 0 1 0 20-0 5 Feb 26, 2016 WS Rice^A 9.0 6 2 2 1 10 0 0 0 0 1 0 0 0 0 1 0 22-3 7 Feb 28, 2016 WS Rice^A 9.0 6 2 2 1 10 0 0 0 1 0 0 0 1 0 0 22-3 7 Feb 28, 2016 WS Rice^A 9.0 11 6 6 7 10 2 0 0 1 1 0 0 2 3 0 10-6 8 Mar 02, 2016 LOUISIANA TECH 9.0 6 3 3 3 2 5 1 0 0 0 1 0 2 3 0 10-6 8 Mar 02, 2016 LOUISIANA TECH 9.0 6 3 3 3 2 5 1 0 0 0 1 0 2 3 0 10-6 8 Mar 02, 2016 EASTERN ILLINOIS 9.0 8 2 2 2 2 9 9 0 0 0 0 0 0 1 0 0 1 0 5-2 9 Mar 05, 2016 EASTERN ILLINOIS 9.0 8 2 2 2 2 9 9 0 0 0 0 0 0 1 0 0 1 0 5-2 9 Mar 05, 2016 EASTERN ILLINOIS 9.0 18 15 14 5 6 3 0 0 4 0 5 1 0 10-15 10 Mar 11, 2016 WESTERN ILLINOIS 9.0 18 15 14 5 6 3 0 0 4 0 5 1 0 10-15 10 Mar 12, 2016 WESTERN ILLINOIS 9.0 9 3 3 3 6 6 6 1 0 0 1 0 0 0 2 2 0 3-2 11 Mar 12, 2016 WESTERN ILLINOIS 9.0 2 0 0 3 10 0 0 0 0 2 2 0 3-2 11 Mar 12, 2016 WESTERN ILLINOIS 9.0 2 0 0 3 10 0 0 0 0 0 2 2 0 3-2 11 Mar 12, 2016 GRAMBLING STATE 9.0 6 2 2 0 0 0 1 0 0 0 0 2 2 0 3-2 11 Mar 12, 2016 GRAMBLING STATE 9.0 6 2 2 0 0 0 1 0 1 0 0 2 2 0 3-2 15 Mar 19, 2016 at South Carolina* 8.0 16 10 10 2 3 3 2 1 1 0 0 0 0 0 0 2 2 0 3-2 15 Mar 19, 2016 at South Carolina* 8.0 16 10 10 2 3 3 2 1 1 0 0 0 1 0 0 1 0 0 2 2 0 3-2 15 Mar 20, 2016 AUBURN* 9.0 12 7 7 7 7 7 6 6 1 0 0 1 0 0 1 0 0 2 2 0 3-2 16 Mar 20, 2016 MISSOURI* 9.0 9 10 7 8 11 2 1 1 2 0 0 1 1 0 0 0 1 0 0 2 2 0 3-2 16 Mar 20, 2016 MISSOURI* 9.0 10 1 8 8 7 7 5 6 1 1 0 0 1 0 0 1 0 0 1 0 0 1 0 0 1 0 0 1 0 0 0 0 0 0 0 0 0 0 0 0 0 0 0 0 0 0 0 0	1 1 2 2 2 2 2 3 3 3 3 3 3 3 4 4 4 5 5	2.57 2.05 2.04 2.18 2.66 2.70 2.63 3.12 2.95 3.78 3.56 3.52
Feb 24, 2016 MISS. VALLEY STATE 9.0 4 0 0 0 12 0 0 0 0 0 0 0 0 1 0 20-0 5 Feb 26, 2016 ws Rice* 9.0 6 2 2 1 1 10 0 0 0 1 1 0 0 0 0 5-2 6 Feb 27, 2016 ws Houston* 9.0 11 3 3 3 5 13 5 0 0 1 0 0 1 0 0 1 0 12-3 7 Feb 28, 2016 ws Texas Tech* 9.0 11 6 6 6 7 10 2 0 0 0 1 0 2 3 0 10-6 8 Mar 02, 2016 LOUISIANA TECH 9.0 6 3 3 3 2 5 1 1 0 0 1 1 0 0 1 0 0 1 0 2-3 8 Mar 02, 2016 LOUISIANA TECH 9.0 6 3 3 3 2 5 1 1 0 0 1 1 0 0 1 1 0 5-2 9 Mar 05, 2016 EASTERN ILLINOIS 9.0 8 2 2 2 9 9 0 0 0 0 0 0 0 1 0 5-2 9 9 Mar 05, 2016 EASTERN ILLINOIS 12.0 16 10 9 5 5 9 2 0 0 1 1 0 0 0 1 0 8-10 9 Mar 06, 2016 EASTERN ILLINOIS 9.0 4 2 1 2 3 1 0 0 0 0 0 0 1 0 3-2 10 Mar 19, 2016 GONZÁGA 9.0 18 15 14 5 6 6 3 0 0 4 0 5 1 0 10-15 10 Mar 11, 2016 WESTERN ILLINOIS 9.0 4 2 1 2 3 1 0 0 0 0 0 0 0 2 2 0 3-2 11 Mar 12, 2016 WESTERN ILLINOIS 9.0 9 3 3 3 6 6 6 1 0 1 0 0 0 1 0 0 2 2 0 3-2 11 Mar 12, 2016 WESTERN ILLINOIS 9.0 9 3 3 3 6 6 6 1 0 0 1 0 0 0 0 0 2 2 0 3-2 11 Mar 12, 2016 WESTERN ILLINOIS 9.0 9 3 3 3 6 6 6 1 0 0 1 0 0 0 0 0 2 2 0 3-2 11 Mar 12, 2016 GRAMBLING STATE 9.0 8 4 4 2 2 9 2 0 2 0 0 0 0 1 0 0 0 2 2 0 3-2 15 Mar 18, 2016 GRAMBLING STATE 9.0 8 4 4 4 2 9 9 2 0 2 0 0 0 0 1 0 0 0 0 0 0 0 0 0 0 0 0	1 2 2 2 2 3 3 3 3 3 3 4 4 4 5 5	2.05 2.04 2.18 2.66 2.70 2.63 3.12 2.95 3.78 3.56 3.52
Feb 26, 2016 vs Rice^ 9.0 6 2 2 1 1 10 0 0 0 1 1 0 0 0 0 5.2 6 Feb 27, 2016 vs Houston^ 9.0 11 3 3 3 5 13 5 0 0 1 1 0 0 0 1 0 12.3 7 Feb 28, 2016 vs Texas Tech^ 9.0 11 6 6 7 10 2 0 0 1 0 0 1 0 12.3 3 10 10.6 8 Mar 02, 2016 LOUISIANA TECH 9.0 6 3 3 3 2 5 1 0 0 0 1 0 0 1 0 2.2 3 8 Mar 04, 2016 EASTERN ILLINOIS 9.0 8 2 2 2 2 9 0 0 0 0 0 0 0 1 0 5.2 9 Mar 05, 2016 EASTERN ILLINOIS 9.0 8 2 2 2 2 9 0 0 0 0 0 0 0 1 0 5.2 9 Mar 06, 2016 EASTERN ILLINOIS 9.0 4 2 1 2 3 1 0 0 0 0 0 0 1 0 3.2 10 Mar 09, 2016 GONZAGA 9.0 18 15 14 5 6 3 0 0 4 0 5 1 0 10.15 10 Mar 10, 2016 WESTERN ILLINOIS 9.0 4 2 1 5 14 0 0 0 0 0 0 0 0 1 0 3.2 11 Mar 12, 2016 WESTERN ILLINOIS 9.0 9 3 3 3 6 6 1 0 0 1 0 0 0 0 0 2 0 3.2 11 Mar 13, 2016 WESTERN ILLINOIS 9.0 9 0 0 0 0 0 0 0 0 0 0 0 0 0 0 0 0 0	2 2 2 2 3 3 3 3 3 3 4 4 5 5	2.04 2.18 2.66 2.70 2.63 3.12 2.95 3.78 3.56 3.52
Feb 27, 2016 vs Houston^ 9.0 11 3 3 3 5 13 5 0 0 0 1 0 0 1 0 12-3 7 Feb 28, 2016 vs Houston^ 9.0 11 6 6 7 10 2 0 0 1 0 2 3 0 10-6 8 Mar 02, 2016 LOUISIANA TECH 9.0 6 3 3 2 5 1 0 0 0 1 0 0 2 3 0 10-6 8 Mar 02, 2016 LOUISIANA TECH 9.0 6 3 3 2 5 1 0 0 0 1 0 0 1 0 0 2 3 8 Mar 04, 2016 EASTERN ILLINOIS 9.0 8 2 2 2 2 9 9 0 0 0 0 0 0 0 0 1 0 0 5-2 9 Mar 05, 2016 EASTERN ILLINOIS 12.0 16 10 9 5 9 2 0 1 1 1 0 0 0 1 0 8-10 9 Mar 05, 2016 EASTERN ILLINOIS 12.0 16 10 9 5 9 2 0 1 1 1 0 0 0 1 0 8-10 9 Mar 05, 2016 EASTERN ILLINOIS 9.0 4 2 1 2 3 1 0 0 0 0 0 0 0 1 0 3-2 10 Mar 09, 2016 GONZAGA 9.0 18 15 14 5 6 3 3 0 0 0 4 0 5 1 0 10-15 10 Mar 19, 2016 WESTERN ILLINOIS 10.0 4 2 1 5 14 0 0 0 0 0 0 0 2 0 3-2 11 Mar 12, 2016 WESTERN ILLINOIS 9.0 9 9 3 3 6 6 6 1 0 1 0 0 0 0 0 0 2 0 3-2 11 Mar 13, 2016 WESTERN ILLINOIS 9.0 2 0 0 0 3 10 0 0 0 0 0 0 2 2 0 3-2 11 Mar 13, 2016 GRAMBLING STATE 9.0 8 4 4 2 2 9 2 0 2 0 0 0 0 1 1 0 10-14 14 Mar 18, 2016 GRAMBLING STATE 9.0 8 4 4 2 2 9 2 0 2 0 0 0 0 1 1 0 10-14 14 Mar 18, 2016 GRAMBLING STATE 9.0 8 4 4 2 2 9 2 0 2 0 0 0 0 1 1 0 10-14 14 Mar 19, 2016 at South Carolina* 8.0 16 10 10 10 2 3 2 1 1 1 1 0 0 2 1 0 6-10 15 Mar 19, 2016 at South Carolina* 8.0 16 10 10 10 2 3 2 1 1 1 1 1 0 2 2 1 0 6-10 15 Mar 29, 2016 AUBURN* 9.0 9 2 2 2 9 10 1 0 0 0 1 0 0 2 2 1 0 3-2 15 Mar 29, 2016 AUBURN* 9.0 12 7 7 7 7 6 6 1 1 0 1 0 0 1 1 0 0 2 4 1 1 1 1 1 0 1 1 0 0 3 3-1 18 Mar 29, 2016 AUBURN* 9.0 12 7 7 7 7 6 6 1 1 0 1 0 0 1 1 0 0 0 1 1 0 1 1 7 17 Mar 29, 2016 AUBURN* 9.0 10 1 1 1 3 3 9 0 0 1 1 1 0 1 0 0 1 1 0 1 1 7 1 1 1 1 1	2 2 2 3 3 3 3 3 3 4 4 5 5	2.18 2.66 2.70 2.63 3.12 2.95 3.78 3.56 3.52
Feb 28, 2016 vs Texas Tech^ 9.0 11 6 6 6 7 10 2 0 0 1 0 2 3 0 0 10-6 8 Mar 02, 2016 LOUISIANA TECH 9.0 6 3 3 3 2 5 1 0 0 0 1 0 0 1 0 2-3 8 Mar 04, 2016 EASTERN ILLINOIS 9.0 8 2 2 2 2 9 9 0 0 0 0 0 0 0 1 0 5-2 9 Mar 05, 2016 EASTERN ILLINOIS 12.0 16 10 9 5 9 2 0 1 1 1 0 0 0 1 0 8-10 9 Mar 06, 2016 EASTERN ILLINOIS 9.0 4 2 1 2 3 1 0 0 0 0 0 0 1 0 3-2 10 Mar 06, 2016 GONZAGA 9.0 18 15 14 5 6 3 0 0 4 0 5 1 0 10-15 10 Mar 11, 2016 WESTERN ILLINOIS 9.0 4 2 1 5 14 5 6 3 0 0 4 0 5 1 0 10-15 10 Mar 11, 2016 WESTERN ILLINOIS 9.0 9 3 3 3 6 6 6 1 0 1 0 1 0 0 1 0 0 9-3 12 Mar 12, 2016 WESTERN ILLINOIS 9.0 9 3 3 3 6 6 6 1 0 1 0 1 0 0 1 0 0 9-3 12 Mar 13, 2016 WESTERN ILLINOIS 9.0 9 3 3 3 6 6 6 1 0 0 1 0 0 1 0 0 9-3 12 Mar 13, 2016 GRAMBLING STATE 9.0 8 4 4 2 9 2 0 2 0 0 0 0 1 0 1 0 0 9-3 13 Mar 18, 2016 GRAMBLING STATE 9.0 8 4 4 2 9 9 2 0 2 0 0 0 0 1 0 1 0 14-4 14 Mar 16, 2016 GRAMBLING STATE 9.0 8 2 2 0 0 8 0 0 1 0 1 0 0 0 3-2 15 Mar 18, 2016 at South Carolina* 8.0 16 10 10 2 3 2 1 1 1 0 0 0 1 0 0 0 3-2 15 Mar 12, 2016 AUBURN* 9.0 9 2 2 9 10 1 0 0 0 1 0 0 0 0 0 0 0 0 0 0 0 0	2 2 3 3 3 3 3 3 4 4 5 5	2.66 2.70 2.63 3.12 2.95 3.78 3.56 3.52
Mar 02, 2016 LOUISIANA TECH 9.0 6 3 3 3 2 5 1 0 0 0 1 0 0 1 0 2-3 8 Mar 04, 2016 EASTERN ILLINOIS 9.0 8 2 2 2 2 9 9 0 0 0 0 0 0 1 0 5-2 9 Mar 04, 2016 EASTERN ILLINOIS 9.0 8 2 2 2 2 9 9 0 0 0 0 0 0 1 0 5-2 9 Mar 05, 2016 EASTERN ILLINOIS 9.0 4 2 1 2 3 1 0 0 0 0 0 0 1 0 3-2 10 Mar 09, 2016 GONZAGA 9.0 18 15 14 5 6 3 0 0 4 0 5 1 0 10-15 10 Mar 11, 2016 WESTERN ILLINOIS 10.0 4 2 1 5 14 0 0 0 0 0 0 0 2 2 0 3-2 11 Mar 12, 2016 WESTERN ILLINOIS 9.0 9 3 3 3 6 6 6 1 0 1 0 0 0 0 0 0 2 2 3 3-2 11 Mar 13, 2016 WESTERN ILLINOIS 9.0 9 3 3 3 6 6 6 1 0 1 0 0 0 1 0 0 9-3 12 Mar 13, 2016 WESTERN ILLINOIS 9.0 9 3 3 3 6 6 6 1 0 1 0 0 0 1 0 0 9-3 12 Mar 13, 2016 GRAMBLING STATE 9.0 8 4 4 2 2 9 2 0 2 0 0 0 1 0 1 0 14-4 14 Mar 16, 2016 GRAMBLING STATE 9.0 8 4 4 2 2 9 2 0 2 0 0 0 1 0 1 0 0 3-2 15 Mar 18, 2016 GRAMBLING STATE 9.0 8 4 4 2 2 9 2 0 2 0 0 0 1 0 1 0 0 2 3 2 15 Mar 18, 2016 at South Carolina* 8.0 16 10 10 2 3 3 2 1 1 1 1 0 2 1 0 6-10 15 Mar 19, 2016 at South Carolina* 8.0 8 6 6 4 7 7 0 0 1 0 0 1 0 0 2 2 6 15 Mar 20, 2016 at South Carolina* 8.0 8 6 6 4 7 7 0 0 1 0 0 1 0 0 2 2 6 15 Mar 20, 2016 at South Carolina* 8.0 8 7 5 6 2 1 1 0 0 0 1 0 0 2 6 8 15 Mar 22, 2016 AUBURN* 9.0 9 2 2 9 10 1 0 0 0 0 0 1 0 1 0 0 6-8 15 Mar 24, 2016 AUBURN* 9.0 9 2 2 9 10 1 0 0 0 1 0 0 1 0 0 3-1 18 Apr 01, 2016 MISSOURI* 9.0 11 8 8 7 7 7 4 6 1 0 1 0 0 1 0 0 1 0 0 3-1 18 Apr 02, 2016 MISSOURI* 9.0 11 8 8 7 7 7 4 1 1 1 1 0 1 2 0 0 1 1 1 1 1 1 1 1 1 1 1	2 3 3 3 3 3 3 4 4 5 5	2.70 2.63 3.12 2.95 3.78 3.56 3.52
Mar 04, 2016	3 3 3 3 3 4 4 5	2.63 3.12 2.95 3.78 3.56 3.52
Mar 05, 2016 EASTERN ILLINOIS 12.0 16 10 9 5 9 2 0 1 1 1 0 0 1 0 8-10 9  Mar 06, 2016 EASTERN ILLINOIS 9.0 4 2 1 2 3 1 0 0 0 0 0 1 0 3-2 10  Mar 09, 2016 GONZAGA 9.0 18 15 14 5 6 3 0 0 4 0 5 1 0 010-15 10  Mar 10, 2016 WESTERN ILLINOIS 10.0 4 2 1 5 14 0 0 0 0 0 0 0 2 0 3-2 11  Mar 12, 2016 WESTERN ILLINOIS 9.0 9 3 3 3 6 6 6 1 0 1 0 1 0 0 0 1 0 0 9-3 12  Mar 13, 2016 WESTERN ILLINOIS 9.0 9 0 3 3 10 0 0 0 0 0 0 2 2 0 3-2 11  Mar 12, 2016 GRAMBLING STATE 9.0 8 4 4 2 9 2 0 0 0 0 1 0 0 1 0 0 9-3 12  Mar 18, 2016 GRAMBLING STATE 9.0 8 4 4 2 9 9 2 0 0 0 0 1 0 1 0 0 0 3-2 15  Mar 18, 2016 at South Carolina* 8.0 16 10 10 2 3 2 1 1 1 1 0 0 2 1 0 6-10 15  Mar 19, 2016 at South Carolina* 8.0 8 6 6 4 7 0 0 1 0 0 1 0 0 2-6 15  Mar 22, 2016 AUBURN* 9.0 9 2 2 2 9 10 1 0 0 1 0 0 1 0 0 2-6 15  Mar 25, 2016 AUBURN* 9.0 12 7 7 7 7 6 1 0 1 0 0 0 1 1 0 0 2 3-1 18  Mar 27, 2016 AUBURN* 9.0 10 1 1 3 9 0 0 1 1 0 1 0 0 3-1 18  Mar 29, 2016 AUBURN* 9.0 10 1 1 1 3 9 0 0 1 1 0 1 0 0 3-1 18  Mar 29, 2016 AUBURN* 9.0 9 6 5 4 6 4 0 2 1 1 0 0 1 1 0 0 3-1 18  Mar 29, 2016 AUBURN* 9.0 9 10 1 1 1 3 9 0 0 1 1 0 1 0 0 0 3-1 18  Mar 29, 2016 AUBURN* 9.0 9 10 7 8 7 7 4 1 1 1 1 0 1 2 0 5-8 19  Apr 02, 2016 MISSOURI* 9.0 9 10 7 8 11 2 1 1 2 0 0 1 1 0 1 3-7 20 1  Apr 04, 2016 AUBURN* 9.0 10 1 1 1 3 0 0 1 1 0 0 0 0 1 0 7-6 19  Apr 06, 2016 AUBURN* 9.0 11 8 8 7 7 4 1 1 1 1 0 1 2 0 5-8 19  Apr 07, 2016 MISSOURI* 9.0 9 10 7 8 11 0 4 0 0 1 0 0 1 0 0 1 0 7-6 19  Apr 08, 2016 AUBURN* 9.0 10 1 1 1 3 0 0 0 1 0 0 0 1 0 0 0 1-2-4 20  Apr 08, 2016 AUBURN* 9.0 10 1 1 1 1 1 0 0 0 0 1 0 0 0 1 0 0 0 1-2-4 20  Apr 08, 2016 AUBURN* 9.0 11 8 8 7 7 7 4 1 1 1 1 0 0 1 0 0 0 0 1 0 0 0 1-2-4 20  Apr 08, 2016 AUBURN* 9.0 10 1 1 1 1 1 0 0 0 0 1 0 0 0 1 0 0 0 1 0 0 0 0 1-2-4 20  Apr 09, 2016 AUBURN* 9.0 10 1 1 1 1 1 1 0 0 0 0 1 0 0 0 1 0 0 0 1-2-4 20  Apr 08, 2016 AUBURN* 9.0 10 1 1 1 1 1 0 0 0 0 1 0 0 0 1 0 0 0 0 0 0 0 0 0 0 0 0 0 0 0 0 0 0 0 0	3 3 3 3 4 4 5	3.12 2.95 3.78 3.56 3.52
Mar 06, 2016 EASTERN ILLINOIS 9.0 4 2 1 2 3 1 0 0 0 0 0 1 0 3-2 10 Mar 09, 2016 CONZAGA 9.0 18 15 14 5 6 3 0 0 4 0 5 1 0 10-15 10 Mar 11, 2016 WESTERN ILLINOIS 10.0 4 2 1 5 14 0 0 0 0 0 0 2 0 3-2 11 Mar 12, 2016 WESTERN ILLINOIS 9.0 9 3 3 3 6 6 1 0 1 0 1 0 0 1 0 0 9-3 12 Mar 13, 2016 WESTERN ILLINOIS 9.0 9 3 3 3 6 6 6 1 0 1 0 0 0 1 0 0 9-3 12 Mar 13, 2016 GRAMBLING STATE 9.0 8 4 4 2 2 9 2 0 2 0 0 0 1 1 0 14-4 14 Mar 16, 2016 GRAMBLING STATE 9.0 8 4 4 4 2 9 9 2 0 2 0 0 0 0 1 0 1 4-4 14 Mar 16, 2016 GRAMBLING STATE 9.0 6 2 2 0 8 0 0 1 0 1 0 0 0 3-2 15 Mar 18, 2016 at South Carolina* 8.0 16 10 10 2 3 3 2 1 1 1 1 0 0 2 1 0 6-10 15 Mar 19, 2016 at South Carolina* 8.0 16 10 10 2 3 3 2 1 1 1 1 0 0 2 1 0 6-10 15 Mar 20, 2016 AUBURN* 9.0 9 2 2 9 10 1 0 0 0 1 0 0 2 6 15 Mar 20, 2016 AUBURN* 9.0 12 7 7 7 7 6 1 0 1 0 0 0 1 1 0 0 3-1 18 Mar 27, 2016 AUBURN* 9.0 12 7 7 7 7 6 1 1 0 1 0 0 1 1 0 0 3-1 18 Mar 27, 2016 MISSOURI* 9.0 9 10 1 1 3 9 0 0 1 1 0 0 1 0 1 2 0 4-5 18 Apr 01, 2016 MISSOURI* 9.0 9 10 7 8 11 2 1 1 2 0 0 1 1 0 1 0 7-6 19 Apr 03, 2016 AUBURN* 9.0 9 10 7 8 11 2 1 1 2 0 0 1 1 0 1 0 7-8 19 Apr 03, 2016 At MISSOURI* 9.0 9 10 7 8 11 2 1 1 2 0 0 1 1 0 0 7-8 20 1 Apr 10, 2016 At MISSOURI* 9.0 11 8 8 7 7 7 4 1 10 4 0 0 1 0 0 1 0 7-8 20 1 Apr 10, 2016 At MISSOURI* 9.0 11 8 8 7 7 7 4 1 10 4 0 0 1 0 0 1 0 7-8 20 1 Apr 10, 2016 At MISSOURI* 9.0 11 8 8 7 7 7 4 1 1 1 1 0 0 0 1 1 0 0 7-8 20 1 Apr 10, 2016 At MISSOURI* 9.0 11 8 8 7 7 7 4 1 10 4 0 0 1 0 0 0 1 1 0 0 7-8 20 1 Apr 10, 2016 At Ole Miss* 8.0 16 14 12 5 12 7 7 0 0 1 1 0 0 0 1 0 0 7-8 20 1 Apr 10, 2016 At Ole Miss* 8.0 16 14 12 5 12 7 7 0 0 1 1 0 0 0 1 0 0 0 1 2-4 20 Apr 10, 2016 At Ole Miss* 8.0 16 14 12 5 12 7 7 0 0 1 1 0 0 0 1 0 0 0 0 0 0 0 0 0 0	3 3 3 4 4 5 5	2.95 3.78 3.56 3.52
Mar II, 2016 WESTERN ILLINOIS 10.0 4 2 1 1 5 14 0 0 0 0 0 0 0 2 0 3-2 11  Mar II, 2016 WESTERN ILLINOIS 9.0 9 3 3 3 6 6 1 0 0 1 0 0 0 0 0 2 0 3-2 11  Mar IZ, 2016 WESTERN ILLINOIS 9.0 9 3 3 3 6 6 1 0 0 1 0 0 0 0 0 0 2 0 3-2 11  Mar IZ, 2016 WESTERN ILLINOIS 9.0 9 0 3 3 10 0 0 0 0 0 0 0 2 2 0 3-0 13  Mar IS, 2016 GRAMBLING STATE 9.0 8 4 4 2 2 9 2 0 2 0 0 0 1 0 1 0 14-4 14  Mar I6, 2016 GRAMBLING STATE 9.0 6 2 2 0 8 8 0 0 1 0 1 0 0 0 0 0 3-2 15  Mar IS, 2016 at South Carolina* 8.0 16 10 10 2 3 2 1 1 1 0 0 0 1 0 0 0 3-2 15  Mar IZ, 2016 at South Carolina* 8.0 8 6 6 4 7 0 0 1 0 0 1 0 0 0 2-6 15  Mar 20, 2016 at South Carolina* 8.0 10 8 7 5 6 2 1 1 0 0 0 1 0 0 2-6 15  Mar 22, 2016 AUBURN* 9.0 9 2 2 9 10 1 0 0 0 1 0 0 0 2 1 0 3-2 16  Mar 22, 2016 AUBURN* 9.0 12 7 7 7 7 6 1 0 0 0 1 0 0 1 1 0 0 3-3 1 18  Mar 29, 2016 at Oldenward 9.0 10 1 1 3 3 9 0 0 1 1 0 0 1 1 0 0 3-1 18  Mar 29, 2016 at Oldenward 9.0 10 1 1 3 3 9 0 0 1 1 0 0 0 1 0 0 1 0 7-6 19  Apr 02, 2016 MISSOURI* 9.0 9 10 7 8 11 2 1 1 2 0 0 1 1 0 0 1 1 1 10 19  Apr 06, 2016 MISSOURI* 9.0 9 10 7 8 11 2 1 1 2 0 0 1 1 1 1 10 1 1-10 19  Apr 06, 2016 at Memphis! 9.0 10 4 4 4 2 11 3 0 0 1 1 0 1 0 0 0 0 0 0 0 0 0 0 0	3 3 4 4 5 5	3.78 3.56 3.52
Mar II, 2016 WESTERN ILLINOIS 10.0 4 2 1 5 14 0 0 0 0 0 0 0 2 0 3-2 11  Mar IZ, 2016 WESTERN ILLINOIS 9.0 9 3 3 3 6 6 6 1 0 1 0 0 0 1 0 0 0 9-3 12  Mar I3, 2016 WESTERN ILLINOIS 9.0 2 0 0 3 10 0 0 0 0 0 2 2 0 3-0 13  Mar I3, 2016 GRAMBLING STATE 9.0 8 4 4 2 2 9 2 0 2 0 0 0 1 0 1 4-4 14  Mar I6, 2016 GRAMBLING STATE 9.0 6 2 2 0 8 0 0 1 0 1 0 0 0 3-2 15  Mar I8, 2016 at South Carolina* 8.0 16 10 10 2 3 2 1 1 1 1 0 2 1 0 0 15  Mar P9, 2016 at South Carolina* 8.0 16 6 4 7 0 0 1 0 0 0 1 0 0 2-6 15  Mar 25, 2016 AUBURN* 9.0 9 2 2 9 10 1 0 0 0 1 0 0 0 6-8 15  Mar 26, 2016 AUBURN* 9.0 12 7 7 7 7 6 1 0 0 1 0 0 1 0 0 3-2 16  Mar 27, 2016 AUBURN* 9.0 10 1 1 3 9 0 0 1 1 0 1 0 0 3-1 18  Mar 29, 2016 at Oklahoma State 8.0 8 5 4 4 6 2 0 1 0 0 1 2 0 4-5 18  Mar 29, 2016 MISSOURI* 9.0 11 8 8 7 7 4 1 1 1 0 1 2 0 4-5 18  Apr 02, 2016 MISSOURI* 9.0 11 8 8 7 7 4 1 1 1 0 1 2 0 5-8 19  Apr 03, 2016 MISSOURI* 9.0 11 8 8 7 7 4 1 1 1 0 1 2 0 5-8 19  Apr 08, 2016 at Oklahoma State 8.0 11 7 7 4 10 4 0 0 1 0 1 0 1 0 7-6 19  Apr 08, 2016 at Oklahoma State 8.0 11 7 7 4 1 1 1 1 0 1 2 0 5-8 19  Apr 09, 2016 at Oklahoma State 8.0 11 7 7 4 1 1 1 1 0 1 2 0 5-8 19  Apr 09, 2016 MISSOURI* 9.0 11 8 8 7 7 7 4 1 1 1 1 0 1 2 0 5-8 19  Apr 09, 2016 at Oklahoma State 8.0 11 7 7 4 1 0 4 0 0 1 0 0 0 0 0 1 2 0 5-8 19  Apr 09, 2016 at Oklahoma State 8.0 11 7 7 4 1 0 4 0 0 1 0 0 0 0 0 0 0 0 0 0 0 0 0	3 3 4 4 5 5	3.56 3.52
Mar IZ, 2016         WESTERN ILLINOIS         9.0         9         3         3         6         6         1         0         1         0         0         9-3         12           Mar IS, 2016         WESTERN ILLINOIS         9.0         2         0         0         3         10         0         0         0         2         2         0         3-0         13           Mar IS, 2016         GRAMBLING STATE         9.0         8         4         4         2         9         2         0         0         0         1         0         14-4         14           Mar IS, 2016         at South Carolina*         8.0         16         10         10         2         3         2         1         1         1         0         0         0         15           Mar 19, 2016         at South Carolina*         8.0         8         6         6         4         7         0         0         1         0         0         2-6         15           Mar 20, 2016         at South Carolina*         8.0         10         8         7         5         6         2         1         1         0         0         1	3 4 4 5 5	3.52
Mar 13, 2016         WESTERN ILLINOIS         9.0         2         0         0         3         10         0         0         0         0         2         2         0         3-0         13           Mar 15, 2016         GRAMBLING STATE         9.0         8         4         4         2         9         2         0         0         0         1         0         14-4         14           Mar 16, 2016         GRAMBLING STATE         9.0         6         2         2         0         8         0         0         1         0         0         3-2         15           Mar 18, 2016         at South Carolina*         8.0         16         10         10         2         3         2         1         1         1         0         0         2-6         15           Mar 20, 2016         at South Carolina*         8.0         10         8         7         5         6         2         1         1         0         0         1         0         0         2-6         15           Mar 20, 2016         AUBURN*         9.0         9         2         2         9         10         1         0         <	4 4 5 5	
Mar 15, 2016	4 5 5	3.31
Mar 16, 2016         GRAMBLING STATE         9.0         6         2         2         0         8         0         0         1         0         0         0         3-2         15           Mar 18, 2016         at South Carolina*         8.0         16         10         10         2         3         2         1         1         1         0         2         1         0         6-10         15           Mar 19, 2016         at South Carolina*         8.0         8         6         6         4         7         0         0         1         0         0         2-6         15           Mar 20, 2016         at South Carolina*         8.0         10         8         7         5         6         2         1         1         0         0         1         0         0         2-6         15           Mar 25, 2016         AUBURN**         9.0         9         2         2         9         10         1         0         0         0         1         1         0         3-2         16           Mar 27, 2016         AUBURN**         9.0         10         1         1         3         9         0	5 5	
Mar 18, 2016 at South Carolina* 8.0 16 10 10 2 3 2 1 1 1 1 0 2 1 0 6-10 15  Mar 19, 2016 at South Carolina* 8.0 8 6 6 4 7 0 0 0 1 0 0 1 0 0 2-6 15  Mar 20, 2016 at South Carolina* 8.0 10 8 7 5 6 2 1 1 0 0 0 1 0 0 6-8 15  Mar 25, 2016 AUBURN* 9.0 9 2 2 9 10 1 0 0 0 0 0 2 1 0 3-2 16  Mar 26, 2016 AUBURN* 9.0 12 7 7 7 6 1 0 1 0 0 1 1 0 0 1 1 0 14-7 17  Mar 27, 2016 AUBURN* 9.0 10 1 1 3 9 0 0 1 1 0 0 0 1 1 0 0 3-1 18  Mar 29, 2016 at Oklahoma State 8.0 8 5 4 4 6 2 0 1 0 0 1 2 0 4-5 18  Apr 01, 2016 MISSOURI* 9.0 9 6 5 4 6 4 0 2 1 0 0 1 2 0 4-5 18  Apr 02, 2016 MISSOURI* 9.0 11 8 8 7 7 4 1 1 1 1 0 1 2 0 5-8 19  Apr 03, 2016 MISSOURI* 9.0 9 10 7 8 11 2 1 1 2 0 0 1 1 1 10 1 10 19  Apr 06, 2016 at Oklahoma State 9.0 9 10 7 8 11 2 1 1 2 0 0 1 1 1 1 10 1 10 19  Apr 08, 2016 at Oklahoma State 9.0 9 10 7 8 11 2 1 1 2 0 0 0 1 1 1 1 1 1 1 1 1 1 1	5	3.35
Mar 19, 2016 at South Carolina* 8.0 8 6 6 4 7 0 0 0 1 0 0 0 1 0 0 0 2-6 15  Mar 20, 2016 at South Carolina* 8.0 10 8 7 5 6 2 1 1 0 0 0 1 0 0 6-8 15  Mar 25, 2016 AUBURN* 9.0 9 2 2 9 10 1 0 0 0 0 0 2 1 0 3-2 16  Mar 26, 2016 AUBURN* 9.0 12 7 7 7 7 6 1 0 1 0 0 0 1 1 0 0 14-7 17  Mar 27, 2016 AUBURN* 9.0 10 1 1 3 9 0 0 1 1 0 0 0 1 0 0 3-1 18  Mar 29, 2016 at Oklahoma State 8.0 8 5 4 4 6 2 0 1 0 0 1 2 0 4-5 18  Apr 01, 2016 MISSOURI* 9.0 11 8 8 7 7 4 1 1 1 0 0 1 2 0 5-8 19  Apr 02, 2016 MISSOURI* 9.0 9 6 5 4 6 4 0 2 1 0 0 1 2 0 5-8 19  Apr 03, 2016 MISSOURI* 9.0 9 10 7 8 11 2 1 1 2 0 0 1 1 1 10 19  Apr 06, 2016 at Memphis! 9.0 10 4 4 2 11 3 0 0 1 0 0 1 2 0 5-8 19  Apr 08, 2016 at Ole Miss* 8.0 11 7 7 4 10 4 0 0 1 0 1 0 1 3-7 20 1  Apr 09, 2016 at Ole Miss* 8.0 16 14 12 5 12 7 0 0 1 0 2 0 0 9-14 20  Apr 10, 2016 at Ole Miss* 8.0 12 8 8 4 10 2 0 1 1 0 0 1 0 7-8 20 1  Apr 12, 2016 FLORIDA* 9.0 13 9 8 7 6 2 0 0 2 0 1 0 0 8-12 21 1  Apr 15, 2016 FLORIDA* 9.0 13 9 8 7 6 2 0 0 2 0 1 3 0 0 2-9 21 1  Apr 15, 2016 FLORIDA* 9.0 13 9 8 7 6 2 0 0 2 0 1 3 0 0 2-9 21 1		3.27
Mar 20, 2016		3.64
Mar 25, 2016 AUBURN* 9.0 9 2 2 9 9 10 1 0 0 0 0 2 1 0 3-2 16  Mar 26, 2016 AUBURN* 9.0 12 7 7 7 6 1 0 1 0 0 1 0 0 1 1 0 14-7 17  Mar 27, 2016 AUBURN* 9.0 10 1 1 3 9 0 0 1 1 1 0 0 0 3-1 18  Mar 29, 2016 at Oklahoma State 8.0 8 5 4 4 6 2 0 1 0 0 1 2 0 4-5 18  Apr 01, 2016 MISSOURI* 9.0 9 6 5 4 6 4 0 2 1 0 0 1 0 7-6 19  Apr 02, 2016 MISSOURI* 9.0 11 8 8 7 7 4 1 1 1 1 0 1 2 0 5-8 19  Apr 03, 2016 MISSOURI* 9.0 9 10 7 8 11 2 1 1 2 0 0 1 1 1-10 19  Apr 06, 2016 at Memphis! 9.0 10 4 4 2 11 3 0 0 1 0 0 0 12-4 20  Apr 08, 2016 at Ole Miss* 8.0 11 7 7 4 10 4 0 0 1 0 1 0 1 3-7 20 1  Apr 09, 2016 at Ole Miss* 8.0 12 8 8 4 10 2 0 1 1 0 0 0 1 0 0 7-8 20 1  Apr 10, 2016 AUBURN* 9.0 4 1 0 1 11 0 0 0 0 1 0 0 0 7-8 20 1  Apr 12, 2016 ULM% 9.0 4 1 0 1 11 0 0 0 0 1 0 0 0 8-12 21 1  Apr 14, 2016 FLORIDA* 9.0 13 9 8 7 6 2 0 0 2 0 1 3 0 0 2-9 21 1  Apr 16, 2016 FLORIDA* 9.0 7 8 7 9 10 0 0 1 2 0 0 3 0 0 2-8 21 1		3.78
Mar 26, 2016 AUBURN* 9.0 12 7 7 7 6 1 0 1 0 0 1 1 0 0 1 1-7 17  Mar 27, 2016 AUBURN* 9.0 10 1 1 3 9 0 0 1 1 0 0 0 1 1 0 0 3-1 18  Mar 29, 2016 at Oklahoma State 8.0 8 5 4 4 6 2 0 1 0 0 1 2 0 4-5 18  Apr 01, 2016 MISSOURI* 9.0 9 6 5 4 6 4 0 2 1 0 0 1 0 7-6 19  Apr 02, 2016 MISSOURI* 9.0 11 8 8 7 7 4 1 1 1 1 0 1 2 0 5-8 19  Apr 03, 2016 MISSOURI* 9.0 9 10 7 8 11 2 1 1 2 0 0 1 1 1-10 19  Apr 06, 2016 at Memphis! 9.0 10 4 4 2 11 3 0 0 1 0 0 0 12-4 20  Apr 08, 2016 at Ole Miss* 8.0 11 7 7 4 10 4 0 0 1 0 1 0 1 3-7 20 1  Apr 09, 2016 at Ole Miss* 8.0 16 14 12 5 12 7 0 0 1 0 1 0 1 0 7-8 20 1  Apr 10, 2016 at Ole Miss* 8.0 12 8 8 4 10 2 0 1 1 0 0 7-8 20 1  Apr 12, 2016 ULM% 9.0 4 1 0 1 11 0 0 0 0 1 0 0 0 8-12 21 1  Apr 14, 2016 FLORIDA* 9.0 13 9 8 7 6 2 0 0 2 0 1 3 0 0 2-9 21 1  Apr 16, 2016 FLORIDA* 9.0 7 8 7 9 10 0 0 1 2 0 3 0 0 2-8 21 1		3.95
Mar 27, 2016 AUBURN* 9.0 10 1 1 3 9 0 0 1 1 1 0 1 0 0 3-1 18  Mar 29, 2016 at Oklahoma State 8.0 8 5 4 4 6 2 0 1 0 0 1 2 0 4-5 18  Apr 01, 2016 MISSOURI* 9.0 9 6 5 4 6 4 0 2 1 0 0 1 0 7-6 19  Apr 02, 2016 MISSOURI* 9.0 11 8 8 7 7 4 1 1 1 1 0 1 2 0 5-8 19  Apr 03, 2016 MISSOURI* 9.0 9 10 7 8 11 2 1 1 2 0 0 1 1 1 1-10 19  Apr 06, 2016 at Memphis! 9.0 10 4 4 2 11 3 0 0 1 0 0 0 0 12-4 20  Apr 08, 2016 at Ole Miss* 8.0 11 7 7 4 10 4 0 0 1 0 1 0 1 3-7 20 1  Apr 09, 2016 at Ole Miss* 8.0 16 14 12 5 12 7 0 0 1 0 1 0 1 0 7-8 20 1  Apr 10, 2016 at Ole Miss* 8.0 12 8 8 4 10 2 0 1 1 0 0 0 7-8 20 1  Apr 12, 2016 ULM% 9.0 4 1 0 1 11 0 0 0 0 1 0 3-1 21 1  Apr 14, 2016 FLORIDA* 9.0 13 9 8 7 6 2 0 0 2 0 1 3 0 0 2-8 21 1  Apr 16, 2016 FLORIDA* 9.0 7 8 7 9 10 0 0 1 2 0 3 0 0 2-8 21 1		3.86
Mar 29, 2016 at Oklahoma State 8.0 8 5 4 4 6 2 0 1 0 0 1 2 0 4-5 18  Apr 01, 2016 MISSOURI* 9.0 9 6 5 4 6 4 0 2 1 0 0 1 0 7-6 19  Apr 02, 2016 MISSOURI* 9.0 11 8 8 7 7 4 1 1 1 1 0 1 2 0 5-8 19  Apr 03, 2016 MISSOURI* 9.0 9 10 7 8 11 2 1 1 2 0 0 1 1 1 1-10 19  Apr 06, 2016 at Memphis! 9.0 10 4 4 2 11 3 0 0 1 0 0 0 0 12-4 20  Apr 08, 2016 at Ole Miss* 8.0 11 7 7 4 10 4 0 0 1 0 1 0 1 3-7 20 1  Apr 09, 2016 at Ole Miss* 8.0 16 14 12 5 12 7 0 0 1 0 2 0 0 9-14 20  Apr 10, 2016 at Ole Miss* 8.0 12 8 8 4 10 2 0 1 1 0 1 0 0 7-8 20 1  Apr 12, 2016 ULM% 9.0 4 1 0 1 11 0 0 0 0 1 0 3-1 21 1  Apr 14, 2016 FLORIDA* 9.0 13 9 8 7 6 2 0 0 2 0 1 3 0 0 2-8 21 1  Apr 16, 2016 FLORIDA* 9.0 7 8 7 9 10 0 0 1 2 0 3 0 0 2-8 21 1		4.00
Apr 01, 2016       MISSOURI*       9.0       9       6       5       4       6       4       0       2       1       0       0       1       0       7-6       19         Apr 02, 2016       MISSOURI*       9.0       11       8       8       7       7       4       1       1       1       0       1       2       0       5-8       19         Apr 03, 2016       MISSOURI*       9.0       9       10       7       8       11       2       1       1       0       0       1       1       1-10       19         Apr 06, 2016       at Memphis!       9.0       10       4       4       2       11       3       0       0       1       0       0       0       12-4       20         Apr 08, 2016       at Ole Miss*       8.0       11       7       7       4       10       4       0       0       1       0       1       3-7       20       1         Apr 09, 2016       at Ole Miss*       8.0       16       14       12       5       12       7       0       0       1       0       0       9-14       20		3.88
Apr 02, 2016       MISSOURI*       9.0       11       8       8       7       7       4       1       1       1       0       1       2       0       5-8       19         Apr 03, 2016       MISSOURI*       9.0       9       10       7       8       11       2       1       1       2       0       0       1       1       1-10       19         Apr 06, 2016       at Memphis!       9.0       10       4       4       2       11       3       0       0       1       0       0       0       0       12-4       20         Apr 08, 2016       at Ole Miss*       8.0       11       7       7       4       10       4       0       0       1       0       1       0       1       3-7       20       1         Apr 09, 2016       at Ole Miss*       8.0       16       14       12       5       12       7       0       0       1       0       0       9-14       20         Apr 10, 2016       at Ole Miss*       8.0       12       8       8       4       10       2       0       1       0       0       7-8 <t></t>		3.90
Apr 03, 2016       MISSOURI*       9.0       9       10       7       8       11       2       1       1       2       0       0       1       1       1-10       19         Apr 06, 2016       at Memphis!       9.0       10       4       4       2       11       3       0       0       1       0       0       0       0       12-4       20         Apr 08, 2016       at Ole Miss*       8.0       11       7       7       4       10       4       0       0       1       0       1       0       1       3-7       20       1         Apr 09, 2016       at Ole Miss*       8.0       16       14       12       5       12       7       0       0       1       0       0       9-14       20         Apr 10, 2016       at Ole Miss*       8.0       12       8       8       4       10       2       0       1       0       0       7-8       20       1         Apr 12, 2016       ULM%       9.0       4       1       0       1       11       0       0       0       1       0       0       3-1       21       1 </td <td>-</td> <td>3.94</td>	-	3.94
Apr 06, 2016       at Memphis!       9.0       10       4       4       2       11       3       0       0       1       0       0       0       0       12-4       20         Apr 08, 2016       at Ole Miss*       8.0       11       7       7       4       10       4       0       0       1       0       1       0       1       0       1       3-7       20       1         Apr 09, 2016       at Ole Miss*       8.0       16       14       12       5       12       7       0       0       1       0       2       0       0       9-14       20         Apr 10, 2016       at Ole Miss*       8.0       12       8       8       4       10       2       0       1       0       0       7-8       20       1         Apr 12, 2016       ULM%       9.0       4       1       0       1       11       0       0       0       1       0       0       1       0       0       1       0       0       1       0       0       3-1       21       1         Apr 14, 2016       FLORIDA*       9.0       13       9		4.09
Apr 08, 2016       at 01e Miss*       8.0       11       7       7       4       10       4       0       0       1       0       1       3-7       20       1         Apr 09, 2016       at 01e Miss*       8.0       16       14       12       5       12       7       0       0       1       0       2       0       0       9-14       20         Apr 10, 2016       at 01e Miss*       8.0       12       8       8       4       10       2       0       1       0       0       7-8       20       1         Apr 12, 2016       ULM%       9.0       4       1       0       1       11       0       0       0       1       0       0       1       0       3-1       21       1         Apr 14, 2016       FLORIDA*       9.0       12       12       9       6       9       4       0       0       2       0       1       0       0       8-12       21       1         Apr 15, 2016       FLORIDA*       9.0       7       8       7       9       10       0       0       1       2       0       3       0		4.20
Apr 09, 2016       at 01e Miss*       8.0       16       14       12       5       12       7       0       0       1       0       2       0       0       9-14       20         Apr 10, 2016       at 01e Miss*       8.0       12       8       8       4       10       2       0       1       1       0       0       7-8       20       1         Apr 12, 2016       ULM%       9.0       4       1       0       1       11       0       0       1       0       0       1       0       3-1       21       1         Apr 14, 2016       FLORIDA*       9.0       12       12       9       6       9       4       0       0       2       0       1       0       0       8-12       21       1         Apr 15, 2016       FLORIDA*       9.0       13       9       8       7       6       2       0       0       2       0       1       3       0       2-9       21       1         Apr 16, 2016       FLORIDA*       9.0       7       8       7       9       10       0       0       1       2       0		4.19
Apr 10, 2016       at Ole Miss*       8.0       12       8       8       4       10       2       0       1       1       0       0       7-8       20       1         Apr 12, 2016       ULM%       9.0       4       1       0       1       11       0       0       1       0       0       1       0       3-1       21       1         Apr 14, 2016       FLORIDA*       9.0       12       12       9       6       9       4       0       0       2       0       1       0       0       8-12       21       1         Apr 15, 2016       FLORIDA*       9.0       13       9       8       7       6       2       0       0       2       0       1       3       0       2-9       21       1         Apr 16, 2016       FLORIDA*       9.0       7       8       7       9       10       0       0       1       2       0       3       0       0       2-8       21       1		4.30
Apr 12, 2016       ULM%       9.0       4       1       0       1       11       0       0       0       1       0       0       1       0       0       1       0       0       1       0       0       1       0       0       1       0       0       1       0       0       1       0       0       1       0       0       8-12       21       1         Apr 15, 2016       FLORIDA*       9.0       13       9       8       7       6       2       0       0       2       0       1       3       0       2-9       21       1         Apr 16, 2016       FLORIDA*       9.0       7       8       7       9       10       0       0       1       2       0       3       0       0       2-8       21       1		4.57
Apr 14, 2016       FLORIDA*       9.0       12       12       9       6       9       4       0       0       2       0       1       0       0       8-12       21       1         Apr 15, 2016       FLORIDA*       9.0       13       9       8       7       6       2       0       0       2       0       1       3       0       2-9       21       1         Apr 16, 2016       FLORIDA*       9.0       7       8       7       9       10       0       0       1       2       0       3       0       0       2-8       21       1		4.69
Apr 15, 2016       FLORIDA*       9.0       13       9       8       7       6       2       0       0       2       0       1       3       0       2-9       21       1         Apr 16, 2016       FLORIDA*       9.0       7       8       7       9       10       0       0       1       2       0       3       0       0       2-8       21       1		4.55
Apr 16, 2016 FLORIDA* 9.0 7 8 7 9 10 0 0 1 2 0 3 0 0 2-8 21 1		4.68
		4.77
APT 19, 2016 CREIGHTON 9.0 9 2 2 1 7 1 0 0 1 0 1 2 0 6-2 22		4.84
Ann 22 2014		4.76
Apr 22, 2016 at Kentucky* 10.0 5 0 0 0 10 0 0 0 0 0 0 1-0 23 1		4.62
Apr 23, 2016 at Kentucky* 7.0 2 0 0 3 8 1 0 0 1 0 0 0 2-0 24 1		4.53
Apr 23, 2016 at Kentucky* 6.2 10 5 5 5 6 1 0 1 1 0 0 0 0 4-5 24 1		4.57
Apr 26, 2016 OKLAHOMA STATE 9.0 8 6 5 5 9 2 0 2 0 0 0 0 7-6 25 1		4.58
Apr 30, 2016 TEXAS A&M* 9.0 10 5 5 4 6 0 0 2 1 0 0 3 0 9-5 26 1 Apr 30, 2016 TEXAS A&M* 11.0 15 11 9 6 12 4 0 2 1 0 1 2 0 8-11 26 1		4.59
• •		4.67
		4.61
	-	4.81 4.80
May 07, 2016 at LSU* 9.1 16 10 4 10 15 3 0 0 0 0 1 0 1 9-10 26 7 May 08, 2016 at LSU* 8.0 10 7 7 5 5 1 0 1 2 0 2 0 0 1-7 26 7		4.78 4.84
		4.04
May 13, 2016 ALABAMA* 9.0 8 8 8 5 6 1 0 3 2 0 0 0 0 6-8 26 2 May 14, 2016 ALABAMA* 9.0 8 10 10 8 8 2 0 3 0 0 1 2 0 4-10 26 2		5.01
May 15, 2016 ALABAMA* 9.0 8 10 10 8 8 2 0 3 0 0 1 2 0 4-10 26 2 May 15, 2016 ALABAMA* 9.0 10 7 7 8 9 1 0 1 3 1 0 2 0 4-7 26 2		5.05
May 17, 2016 MISSOURI STATE 9.0 9 8 7 5 9 3 0 3 2 0 1 1 0 2-8 26 2		5.09
May 19, 2016 at Mississippi State* 8.0 12 7 3 2 7 3 1 0 1 0 0 0 0 0-7 26 2		5.09
May 20, 2016 at Mississippi State* 8.0 8 5 2 4 8 2 0 0 0 0 1 2 2 1-5 26 2		5.06
May 21, 2016 at Mississippi State* 8.0 12 9 4 3 4 1 0 0 0 0 2 0 0 4-9 26 2		5.00
Totals 484.0 503 317 269 238 452 91 8 38 49 2 49 49 5 324-317 26 2		J.UU

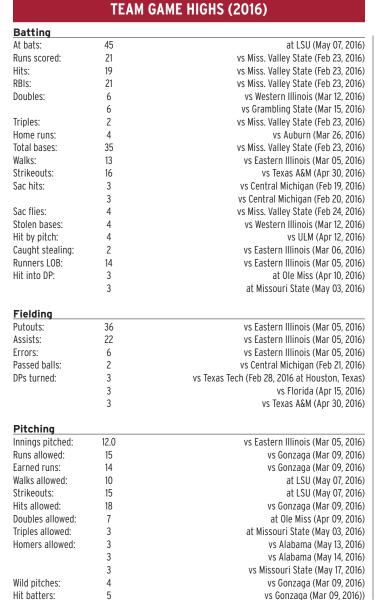
<sup>^ -</sup> Houston College Classic (Houston, Texas) • \* - SEC Game • % - Played at Dickey-Stephens Park (North Little Rock, Ark.) • ! - Played at AutoZone Park (Memphis, Tenn.)











	INDIVID	UAL GAME HIGHS (2016)
Batting		
At bats:	7	Carson Shaddy vs Eastern Illinois (Mar 05, 2016)
Runs scored:	4	(4 games )
Hits:	4	Rick Nomura vs Western Illinois (Mar 12, 2016)
	4	Tucker Pennell at LSU (May 07, 2016)
RBIs:	6	Carson Shaddy vs Grambling State (Mar 15, 2016)
Doubles:	2	(9 games)
Triples:	1	(13 games )
Home runs:	2	(4 games )
Total bases:	9	Jake Arledge vs Eastern Illinois (Mar 05, 2016)
Walks:	4	Luke Bonfield at LSU (May 07, 2016)
Strikeouts: Sac hits:	5 1	Chad Spanberger vs Texas A&M (Apr 30, 2016)
Sac flies:	2	(26 games ) Clark Eagan vs Miss. Valley State (Feb 24, 2016)
Stolen bases:	2	Carson Shaddy at Ole Miss (Apr 08, 2016)
Stolell bases.	2	Jake Arledge at LSU (May 06, 2016)
Hit by pitch:	2	Luke Bonfield vs Oklahoma State (Apr 26, 2016)
Caught stealing:	1	(14 games )
Runners LOB:	7	Austin Catron vs Eastern Illinois (Mar 06. 2016)
Numers Lob.	,	Additional valuation valuation in initial (mail valuation)
Fielding		
Putouts:	17	Tucker Pennell at LSU (May 07, 2016)
Assists:	9	Michael Bernal vs Florida (Apr 15, 2016)
Errors:	2	(6 games)
Passed balls:	2	Tucker Pennell vs Central Michigan (Feb 21, 2016)
Pitching		
Innings pitched:	10.0	Dominic Taccolini at Kentucky (Apr 22, 2016)
Runs allowed:	8	Dominic Taccolini at South Carolina (Mar 18, 2016)
	8	Dominic Taccolini vs Alabama (May 13, 2016)
Earned runs:	8	Dominic Taccolini at South Carolina (Mar 18, 2016)
	8	Dominic Taccolini vs Alabama (May 13, 2016)
Walks allowed:	5	(4 games )
Strikeouts:	10	Dominic Taccolini at Kentucky (Apr 22, 2016)
Hits allowed:	12	Dominic Taccolini at South Carolina (Mar 18, 2016)
Doubles allowed:	3	(5 games )
Triples allowed:	2	Josh Alberius at Missouri State (May 03, 2016)
Homers allowed:	3	Dominic Taccolini vs Alabama (May 13, 2016)
Wild pitches:	3	Hunter Hart vs Gonzaga (Mar 09, 2016)
	3	Dominic Taccolini at LSU (May 06, 2016)
III battana.	3	Zach Jackson vs Alabama (May 15, 2016)
Hit batters:	2	(6 games)





#### #10 JOSH ALBERIUS • R-SR • RHP • 5-11 • 180

CAREER HIGHS						
Category	High	Opponent (Last)	Date			
Innings	4.0	2x (Missouri)	4/1/16			
Longest Start						
Shortest Start						
Longest Relief	4.0	2x (Missouri)	4/1/16			
Hits	4	6x (at Miss. St.)	5/20/16			
Runs	4	at Missouri St.	5/3/16			
Earned Runs	4	at Missouri St.	5/3/16			
Walks	2	3x (Alabama)	5/14/16			
Strikeouts	5	Auburn	3/25/16			

CAREER VS. 2017 OPPONENTS								
Team	ERA	W-L	G-GS	ΙP	Н	R	ER	BB-K
Oklahoma St.	0.00	0-0	1-0	3.0	2	0	0	1-2
ULM	0.00	1-0	1-0	2.0	0	0	0	0-4
Miss. St.	2.81	0-0	2-0	3.2	5	2	1	1-4
Missouri	0.00	0-0	2-0	4.2	3	1	0	1-3
Grambling St.	0.00	1-0	1-0	2.0	0	0	0	0-4
Alabama	4.50	0-0	2-0	2.0	2	1	1	2-2
LSU	0.00	0-1	2-0	2.1	3	1	0	0-0
Missouri St.	67.50	0-0	2-0	0.2	5	5	5	1-1
Georgia	0.00	0-0	1-0	2.0	0	0	0	0-1
Memphis	0.00	0-0	2-0	5.0	4	0	0	0-3
Auburn	2.81	1-0	2-0	3.2	2	1	1	2-5
Ole Miss	0.00	0-0	4-0	2.2	2	0	0	3-2
Vanderbilt	6.75	0-1	1-0	1.1	2	1	1	0-2
Texas A&M	0.00	0-0	2-0	1.2	2	1	0	0-0

#### **ALBERIUS' CAREER APPEARANCES**

Josh Alberius 2016 Game-By-Game (R-Junior) (25 Appearances, 0 Starts)

Date	Opponent	IP ,	Н	R-ER	BB	K	Result
2/24/16	Miss. Valley State	2.0	2	0-0	0	3	ND
2/27/16	vs. #9 Houston	0.2	0	0-0	1	1	ND
3/4/16	Eastern Illinois	1.1	2	0-0	0	2	ND
3/9/16	Gonzaga	0.2	4	2-2	0	1	ND
3/13/16	Western Illinois	1.2	0	0-0	1	3	ND
3/16/16	Grambling St.	2.0	0	0-0	0	4	W, 1-0
3/18/16	at #12 South Carolina	0.1	0	0-0	0	1	ND
3/25/16	Auburn	2.2	0	0-0	1	5	W, 2-0
3/29/16	at #16 Oklahoma St.	3.0	2	0-0	1	2	ND
4/1/16	Missouri	4.0	2	0-0	1	3	ND
4/3/16	Missouri	0.2	1	1-0	0	0	ND
4/6/16	at Memphis	1.0	1	0-0	0	0	ND
4/9/16	at #14 Ole Miss	1.0	0	0-0	1	2	ND
4/10/16	at #14 Ole Miss	0.0	1	0-0	0	0	ND
4/12/16	ULM	2.0	0	0-0	0	4	ND
4/14/16	#2 Florida	1.0	4	3-3	0	1	W, 3-0
4/19/16	#25 Creighton	0.2	2	2-2	1	0	ND
4/23/16	at #12 Kentucky-2	0.2	2	0-0	0	1	ND
4/30/16	#2 Texas A&M-1	1.0	0	0-0	0	0	ND
4/30/16	#2 Texas A&M-2	0.2	2	1-0	0	0	ND
5/3/16	at Missouri St.	0.0	4	4-4	0	0	L, 3-1
5/7/16	at #13 LSU	0.1	2	1-0	0	0	ND
5/14/16	Alabama	1.1	2	1-1	2	2	ND
5/17/16	Missouri St.	0.2	1	1-1	1	1	ND
5/20/16	at #4 Mississippi St.	3.0	4	2-1	11	4	ND
TOTALS	25 G, 0 GS	32.1	38	18-14	11	40	3-1

#### Josh Alberius 2015 Game-By-Game (R-Sophomore)

(22 Appearances, 0 Starts)

		( / \p	p - a. a	, 0 0 0 0 0 0 0 0 0 0 0 0 0 0 0 0 0 0 0			
Date	Opponent	IP	Н	R-ER	BB	K	Result
2/14/15	North Dakota-2	0.2	0	0-0	1	1	ND
2/22/15	vs. #13 Maryland	1.0	1	1-1	0	1	ND
3/2/15	Fastern Illinois-2	3.0	Λ	0-0	Λ	2	W 1-∩

3/8/15	Loyola Marymount	1.0	0	0-0	0	1	ND
3/10/15	Gonzaga	2.2	4	1-1	0	3	L, 1-1
3/11/15	Gonzaga	0.1	2	0-0	1	0	ND
3/15/15	at #5 Vanderbilt	1.1	2	1-1	0	2	L, 1-2
3/17/15	SE Missouri St.	1.0	1	0-0	1	0	ND
3/20/15	#1 LSU	2.0	1	0-0	0	0	ND
3/24/15	vs. Memphis	4.0	3	0-0	0	3	ND
3/27/15	Ole Miss	1.0	1	0-0	0	0	ND
3/28/15	Ole Miss	0.2	0	0-0	2	0	ND
4/5/15	at Auburn	1.0	2	1-1	1	0	ND
4/7/15	Mississippi Valley St.	3.0	2	1-1	0	3	ND
4/14/15	Stephen F. Austin	1.0	0	0-0	1	0	ND
4/28/15	Mississippi St.	0.2	1	0-0	0	0	ND
5/12/15	at Creighton	1.1	2	1-1	0	1	ND
5/16/15	at Georgia	2.0	0	0-0	0	1	ND
5/20/15	vs. Florida	0.2	3	3-3	1	1	ND
5/22/15	vs. Florida	1.0	2	3-3	2	0	ND
5/29/15	vs. Oral Roberts	0.1	0	0-0	0	0	ND
5/31/15	vs. St. John's	1.1	4	2-1	0	1	ND
TOTALS	22 G, 0 GS	31.0	31	14-13	10	20	1-2

Josh Alberius 2014 Game-By-Game (R-Sophomore)

(1 /	Appearances,	0 Starts)
------	--------------	-----------

TOTALS	1 G, O GS	0.2	0	0-0	0	0	0-0
3/21/14	Alabama	0.2	0	0-0	0	0	ND
Date	Opponent	IP	Н	R-ER	BB	K	Result

- Was one of Arkansas' most effective pitchers out of the bullpen.
- Posted a 3-1 record in a career-high 25 appearances for a 3.90 ERA.
- Doubled his strikeout total from 2015 with 40 punchouts in 32.1 innings of work, giving up just 14 earned runs and 11 walks.
  - Strikeout total was the fourth-highest on the team.
- Tied for most appearances in SEC play (13), going 16.2 innings.
- Compiled a 2.70 ERA in the SEC, good for the lowest ERA out of any Razorback with 10 or more appearances.
- Did not allow an earned run in 14 of first 15 relief appearances.
  - Allowed only three runs over his first 15 appearances.
- Equaled a career-high of 4.0 innings vs. Missouri (April 1), recording three strikeouts.
- Tallied a career-high five strikeouts vs. Auburn (March 25) in a 3-2 victory.









#### #36 CANNON CHADWICK • SR • RHP • 6-0 • 195

CAREER HIGHS						
Category	High	Opponent (Last)	Date			
Innings	3.0	2x (La. Tech)	3/2/16			
Longest Start	3.0	Gonzaga	3/11/15			
Shortest Start	3.0	Gonzaga	3/11/15			
Longest Relief	3.0	La. Tech	3/2/16			
Hits	5	LSU	3/20/15			
Runs	6	LSU	3/20/15			
Earned Runs	6	LSU	3/20/15			
Walks	5	Gonzaga	3/11/15			
Strikeouts	3	2x (Texas Tech)	2/28/16			

#### **CAREER VS. 2017 OPPONENTS**

Team	ERA	W-L	G-GS	IP	Н	R	ER	BB-K
La. Tech	0.00	0-0	1-0	3.0	2	0	0	0-1
ULM	0.00	0-0	1-0	1.0	0	0	0	0-2
LSU	27.00	0-0	1-0	2.0	5	6	6	2-2

#### CHADWICK'S CAREER APPEARANCES

Cannon Chadwick 2016 Game-By-Game (Junior)

(8 Appearances, 0 Starts)

Date	Opponent	IP	Н	R-ER	BB	K	Result
2/20/16	Central Michigan	2.0	1	0-0	1	1	ND
2/24/16	Mississippi Valley St.	1.0	0	0-0	0	1	ND
2/28/16	vs. #23 Texas Tech	2.1	3	1-1	1	3	W, 1-0
3/2/16	Louisiana Tech	3.0	2	0-0	0	1	ND
3/5/16	Eastern Illinois	2.2	2	1-0	1	1	ND
3/9/16	Gonzaga	0.2	3	2-2	1	1	ND
4/12/16	ULM	1.0	0	0-0	0	2	ND
4/15/16	#2 Florida	2.2	2	0-0	0	0	ND
TOTALS	8 G. O GS	15.1	13	4-3	4	10	1-0

#### Cannon Chadwick 2015 Game-By-Game (Sophomore)

(12 Appearances, 1 Starts)

Date	Opponent	IP	H	R-ER	BB	K	Result
2/13/15	North Dakota	1.1	1	0-0	1	3	W, 1-0
2/20/15	vs. #22 UCF	2.0	2	1-1	1	1	ND
2/22/15	vs. #13 Maryland	0.1	0	0-0	0	1	ND
3/3/15	Eastern Illinois	1.0	0	0-0	1	0	ND
3/7/15	Loyola Marymount	0.1	0	1-1	1	0	ND
3/8/15	Loyola Marymount	0.2	0	0-0	0	1	ND
3/11/15	Gonzaga*	3.0	2	2-1	5	1	ND
3/18/15	SE Missouri St.	1.2	2	1-1	1	1	ND
3/20/15	#1 LSU	2.0	5	6-6	2	2	ND
4/8/15	Mississippi Valley St.	1.0	3	0-0	0	0	ND
4/11/15	Kentucky	1.1	1	0-0	3	0	ND
4/15/15	Stephen F. Austin	0.2	4	2-2	2	0	ND
TOTALS	12 G. 1 GS	15.1	20	13-12	17	10	1-0

#### 2016 HIGHLIGHTS

- Made just eight appearances before suffering a season-ending injury.
- Produced a 1.76 ERA with a 1-0 record.
- Pitched 15.1 innings and gave up just three earned runs with 10 strike outs.
- Strikeouts matched his total from 2015.
- Lone victory came against No. 23 Texas Tech (Feb. 28) in 2.1 innings of work while tying a career-high with three strikeouts.
- Matched a career-high 3.0 innings pitched against Louisiana Tech (March 2) without allowing a run.
- Recorded scoreless outings against Central Michigan (Feb. 20), Mis sissippi Valley State (Feb. 24), La. Tech (March 2), ULM (April 12), and No. 2 Florida (April 15).

#### #18 ANTHONY DAHL • SO • RHP • 6-4 • 200

CAREER HIGHS						
Category	High	Opponent (Last)	Date			
Innings	2.2	Houston	2/27/16			
Longest Start						
Shortest Start						
Longest Relief	2.2	Houston	2/27/16			
Hits	5	Houston	2/27/16			
Runs	2	4x (at Mo. St.)	5/3/16			
Earned Runs	2	4x (at Mo. St.)	5/3/16)			
Walks	3	at Mo. St.	5/3/16			
Strikeouts	3	2x (Houston)	2/27/16			

CAREER VS. 2017 UPPUNENTS											
Team	ERA	W-L	G-GS	IP	Н	R	ER	BB-K			
Miss. St.	0.00	0-0	2-0	2.0	1	0	0	0-1			
Alabama	9.00	0-0	1-0	1.0	2	2	2	3-1			
Missouri St.	9.00	0-0	2-0	2.0	4	2	2	3-2			
Memphis	9.00	0-0	1-0	1.0	3	1	1	0-1			

#### DAHL'S CAREER APPEARANCES

Anthony Dahl 2016 Game-By-Game (Freshman) (8 Appearances, 0 Starts)

Date	Opponent	IP	Н	R-ER	BB	K	Result
2/21/16	Central Michigan	2.1	2	0-0	1	3	W, 1-0
2/27/16	vs. #9 Houston	2.2	5	2-2	0	3	ND
3/5/16	Eastern Illinois	0.0	2	2-2	0	0	ND
3/9/16	Gonzaga	0.0	0	2-2	0	0	L, 1-1
4/6/16	at Memphis	1.0	3	1-1	0	1	ND
5/3/16	at Missouri St.	1.0	2	2-2	3	1	ND
5/14/16	Alabama	1.0	1	1-1	0	2	ND
5/17/16	Missouri St.	1.0	2	0-0	1	1	ND
5/19/16	at #4 Mississippi St.	1.0	1	0-0	0	1	ND
5/21/16	at #4 Mississippi St.	1.0	0	0-0	0	0	ND
TOTALS	10 G, 0 GS	11.0	18	10-10	5	12	1-1

- Appeared in 10 games and threw 11.0 innings for an 8.18 ERA.
- Earned a decision in two games, going 1-1.
- Gave up 10 earned runs on 18 hits, while walking five and striking out
   12.
- Appeared in three conference games, throwing 3.0 innings and giving up one earned run on two hits with three strikeouts.
- Made first collegiate appearance vs. Central Michigan (Feb. 21), going 2.1 innings and allowing just two hits, while striking out three in a 9-4 victory.
- Was strong down the stretch, pitching three scoreless innings against Missouri State (May 17) and No. 4 Mississippi State (May 19 & May 21).
- Set a season-high with three strikeouts twice early in the year against Central Michigan (Feb. 21) and No. 9 Houston (Feb. 27).
- Named to 2015-16 SEC First-Year Academic Honor Roll.





#### #46 BARRETT LOSEKE • SO • RHP • 6-0 • 170

CAREER HIGHS							
Category	High	Opponent (Last)	Date				
Innings	4.0	2x (at S. Carolina)	3/19/16				
Longest Start	4.0	2x (at S. Carolina)	3/19/16				
Shortest Start	1.0	at Ole Miss	4/10/16				
Longest Relief	3.2	Texas A&M	4/30/16				
Hits	4	Auburn	3/27/16				
Runs	3	2x (at Ole Miss)	4/10/16				
Earned Runs	3	2x (at Ole Miss)	4/10/16				
Walks	3	3x (Florida)	4/16/16				
Strikeouts	4	3x (Texas A&M)	4/30/16				

	CAREER VS. 2017 OPPONENTS										
Team	ERA	W-L	G-GS	IP	Н	R	ER	BB-K			
Oklahoma St.	0.00	0-0	1-0	1.0	0	0	0	1-0			
ULM	0.00	0-0	1-0	1.0	1	0	0	0-1			
Mississippi St.	0.00	0-0	1-0	1.0	1	0	0	0-2			
Missouri	8.71	0-1	1-1	3.1	2	3	3	1-4			
LSU	0.00	0-0	2-0	1.2	1	0	0	3-2			
Missouri St.	9.00	0-1	1-1	2.0	2	2	2	1-1			
Auburn	4.09	0-0	1-1	2.2	4	1	1	1-2			
Ole Miss	27.00	0-1	1-1	1.0	2	3	3	2-3			
Texas A&M	0.00	0-0	1-0	3.2	0	0	0	0-4			

#### LOSEKE'S CAREER APPEARANCES

Barrett Loseke 2016 Game-By-Game (Freshman) (17 Appearances, 6 Starts)

Date	Opponent	IP	Н	R-ER	BB	K	Result
2/20/16	Central Michigan	0.1	1	0-0	0	0	ND
2/23/16	Mississippi Valley St.	2.0	1	0-0	0	3	ND
2/28/16	vs. #23 Texas Tech	1.1	2	0-0	3	3	ND
3/9/16	Gonzaga	3.0	1	0-0	1	1	ND
3/13/16	Western Illinois*	4.0	1	0-0	1	4	W, 1-0
3/19/16	at #12 South Carolina*	4.0	3	2-2	3	3	ND
3/27/16	Auburn*	2.2	4	1-1	1	2	ND
4/3/16	Missouri*	3.1	2	3-3	1	4	L, 1-1
4/10/16	at #14 Ole Miss*	1.0	2	3-3	2	3	L, 1-2
4/12/16	ULM	1.0	1	0-0	0	1	ND
4/16/16	#2 Florida	0.2	0	0-0	3	2	ND
4/26/16	#18 Oklahoma St.	1.0	0	0-0	1	0	ND
4/30/16	#2 Texas A&M-2	3.2	2	0-0	0	4	ND
5/6/16	at #13 LSU	0.0	0	0-0	2	0	ND
5/8/16	at #13 LSU	1.2	1	0-0	1	2	ND
5/17	Missouri St.*	2.0	2	2-2	1	1	L, 1-3
5/20/16	at #4 Mississippi St.	1.0	1	0-0	0	2	ND
TOTALS	17 G, 6 GS	32.2	24	11-11	20	35	1-3

#### 2016 HIGHLIGHTS

- Made 17 appearances with six starts.
- Compiled a 3.03 ERA over 32.2 innings with one victory.
- ERA was second-best among Razorback pitchers with five or more starts.
- Gave up just 11 earned runs and struck out 35 batters.
- Ranked fourth on the team in strikeouts.
- Held opponents to a .212 batting average, good for second-lowest on the team and lowest among starting pitchers.
- Four of his nine appearances in SEC play were starts.
- Threw 18.0 innings against SEC teams, compiling a 4.50 ERA.
- Struck out 22 batters in conference play.
- Compiled a perfect 0.00 ERA over 15.2 innings as a reliever with 18 strikeouts and 10 hits allowed.
- First career start and win was also his longest outing of the season against Western Illinois (March 13) where he put in 4.0 innings of work with just one hit allowed and four strikeouts.
- Tied a season-high in strikeouts two other times vs. Missouri (April 3) and No. 2 Texas A&M (April 30).
- Did not give up a run in five straight appearances to start the year.
- Recorded at least one strikeout in 10 of first 11 appearances.

#### #21 KACEY MURPHY • SO • LHP • 6-0 • 190

CAREER HIGHS							
Category	High	Opponent (Last)	Date				
Innings	2.1	Missouri St.	5/17/16				
Longest Start							
Shortest Start							
Longest Relief	2.1	Missouri St.	5/17/16				
Hits	4	Auburn	3/26/16				
Runs	5	Missouri St.	5/17/16				
Earned Runs	4	Missouri St.	5/17/16				
Walks	2	at Missouri St.	5/3/16				
Strikeouts	5	Missouri St.	5/17/16				

CAREER VS. 2017 OPPONENTS										
Team	ERA	W-L	G-GS	IP	Н	R	ER	BB-K		
Oklahoma St.	0.00	0-0	1-0	0.1	0	0	0	0-1		
Missouri	18.00	0-0	1-0	0.0	2	2	2	1-0		
Missouri St.	12.00	0-0	2-0	3.0	3	6	4	3-5		
Auburn	9.00	0-0	1-0	2.0	4	2	2	0-3		
Texas A&M	0.00	0-0	1-0	0.0	1	0	0	1-0		

#### **MURPHY'S CAREER APPEARANCES**

Kacey Murphyl 2016 Game-By-Game (Freshman) (14 Appearances, 0 Starts)

Date	Opponent	IP	Н	R-ER	BB	K	Result
2/19/16	Central Michigan	0.1	0	0-0	1	1	ND
2/21/16	Central Michigan	0.2	0	0-0	1	0	ND
2/23/16	Mississippi Valley St.	1.0	1	1-1	1	1	ND
3/4/16	Eastern Illinois	1.0	1	0-0	0	0	ND
3/9/16	Gonzaga	0.1	0	1-1	0	0	ND
3/13/16	Western Illinois	1.2	0	0-0	0	2	ND
3/18/16	at #12 South Carolina	0.2	3	1-1	1	0	ND
3/26/16	Auburn	2.0	4	2-2	0	3	ND
4/3/16	Missouri	0.0	2	2-2	1	0	ND
4/19/16	#25 Creighton	0.2	1	0-0	0	1	ND
4/26/16	#18 Oklahoma St.	0.1	0	0-0	0	1	ND
5/1/16	#2 Texas A&M	0.0	1	0-0	1	0	ND
5/3/16	at Missouri St.	0.2	0	1-0	2	0	ND
5/17/16	Missouri St.	2.1	3	5-4	1	5	ND
TOTALS	14 G, 0 GS	11.2	16	13-11	9	14	0-0

- Made 14 appearances, compiling an 8.49 ERA over 11.2 innings.
- Gave up 16 hits and 11 earned runs.
- Totaled 14 strikeouts and only nine walks.
- Made four appearances in SEC play, coming against No. 12 South Caroli na (March 18), Auburn (March 26), Missouri (April 3), and No. 2 Texas A&M (May 1).
- Gave up one earned run or less against the Gamecocks and Aggies.
- Was a strong arm out of the bullpen early in the season, making six ap pearances over the first month and only allowing two earned runs in 5.0 innings, while striking out four.
- Struck out a season-high five batters against Missouri State (May 17), which was also his longest outing of the year (2.1 innings).
- Made first career appearance against Central Michigan (Feb. 19) in a 6-1 victory.





#### #34 JAKE REINDL • SO • RHP • 6-1 • 200

#### **CAREER HIGHS** Category High Opponent (Last) Date **Innings** 1.0 4x (Missouri St.) 5/17/16 Longest Start Shortest Start Longest Relief 1.0 4x (Missouri St.) 5/17/16 2 2x (at Memphis) 4/6/16 Hits 3/9/16 Runs 2 Gonzaga Earned Runs 2 3/9/16 Gonzaga Walks Strikeouts 2 2/24/16 Miss. Valley St.

	CAREER VS. 2017 OPPONENTS										
Team	ERA	W-L	G-GS	ΙP	Н	R	ER	BB-K			
Mississippi St.	0.00	0-0	1-0	0.2	0	0	0	0-1			
Grambling St.	0.00	0-0	1-0	1.0	1	0	0	0-0			
Missouri St.	0.00	0-0	1-0	1.0	1	0	0	0-1			
Memphis	9.00	0-0	1-0	1.0	2	1	1	0-1			

#### **REINDL'S CAREER APPEARANCES**

Jake Reindl 2016 Game-By-Game (Freshman)

(6 Appearances, 0 Starts)

TOTALS	66065	5.0	6	3-3	0	5	0-0
5/19/16	at #4 Mississippi St.	0.2	0	0-0	0	1	ND
5/17/16	Missouri St.	1.0	1	0-0	0	1	ND
4/6/16	at Memphis	1.0	2	1-1	0	1	ND
3/15/16	Grambling St.	1.0	1	0-0	0	0	ND
3/9/16	Gonzaga	0.1	2	2-2	0	0	ND
2/24/16	Mississippi Valley St.	1.0	0	0-0	0	2	ND
Date	Opponent	IP	Н	R-ER	BB	K	Result

#### 2016 HIGHLIGHTS

- Made six appearances compiling a 5.40 ERA over 5.0 innings of work.
- Had one appearance in SEC play at No. 4 Mississippi State (May 19),
- throwing a perfect two-thirds of an inning and striking out one batter.
- Recorded a season-high 21 pitches at Memphis (April 6) over one inning, giving up one earned run on two hits with one strikeout.
- Made first career appearance against Mississippi Valley State (Feb. 24), throwing one inning in a combined shutout.
- Recorded a season-high two strikeouts against the Delta Devils.
- Named to the 2015-16 First-Year SEC Academic Honor Roll.

#### #38 JORDAN RODRIGUEZ • SR • LHP • 5-11 • 190

	CARE	EER HIGHS	
Category	High	Opponent (Last)	Date
Innings	2.0	2x (Missouri St.)	5/17/16
Longest Start			
Shortest Start			
Longest Relief	2.0	2x (Missouri St.)	5/17/16
Hits	2	3x (Missouri)	4/1/16
Runs	3	Missouri	4/1/16
Earned Runs	3	Missouri	4/1/16
Walks	1	10x (Missouri St.)	5/17/16
Strikeouts	2	3x (at Missouri St.)	5/3/16

CAREER VS. 2017 OPPONENTS									
Team	ERA	W-L	G-GS	IP	Н	R	ER	BB-K	
La. Tech	0.00	0-0	1-0	0.1	0	0	0	0-0	
Oklahoma St.	90.00	0-0	1-0	0.1	0	1	1	1-1	
Mississippi St.	0.00	0-1	2-0	1.2	0	1	0	0-1	
Missouri	270.00	0-0	1-0	0.1	2	3	3	1-0	
Alabama	0.00	0-0	2-0	0.2	0	0	0	0-1	
LSU	0.00	0-0	1-0	0.1	1	0	0	0-1	
Missouri St.	0.00	0-0	2-0	3.0	0	0	0	1-2	
Auburn	0.00	0-0	2-0	3.0	1	0	0	2-3	
Ole Miss	0.00	0-0	1-0	0.1	0	0	0	1-0	
Texas A&M	0.00	0-0	1-0	0.0	0	0	0	1-0	

#### **RODRIGUEZ'S CAREER APPEARANCES**

Jordan Rodriguez 2016 Game-By-Game (Junior (25 Appearances, 0 Starts)

		(=0 //	spearaeee	, 0 014110)			
Date	Opponent	IP	Н	R-ER	BB	K	Result
2/23/16	Mississippi Valley St.	2.0	2	2-2	0	2	ND
2/27/16	vs. #9 Houston	0.1	1	0-0	0	1	ND
2/28/16	vs. #23 Texas Tech	1.1	0	0-0	0	1	ND
3/2/16	Louisiana Tech	0.1	0	0-0	0	0	ND
3/4/16	Eastern Illinois	1.0	1	0-0	0	0	ND
3/5/16	Eastern Illinois	0.2	0	0-0	1	1	ND
3/9/16	Gonzaga	1.1	2	1-1	1	1	ND
3/13/16	Western Illinois	0.1	0	0-0	0	0	ND
3/19/16	at #12 South Carolina	0.1	0	0-0	0	1	ND
3/20/16	at #12 South Carolina	0.2	0	0-0	0	0	ND
3/25/16	Auburn	1.2	1	0-0	1	1	ND
3/27/16	Auburn	1.1	0	0-0	1	2	ND
3/29/16	at #16 Oklahoma St.	0.1	0	1-1	1	1	ND
4/1/16	Missouri	0.1	2	3-3	1	0	ND
4/10/16	at #14 Ole Miss	0.1	0	0-0	1	0	ND
4/16/16	#2 Florida	0.1	0	1-1	1	0	ND
4/19/16	#25 Creighton	0.1	1	0-0	0	0	ND
4/30/16	#2 Texas A&M-1	0.0	0	0-0	1	0	ND
5/3/16	at Missouri St.	1.0	0	0-0	0	2	ND
5/8/16	at #13 LSU	0.1	1	0-0	0	1	ND
5/13/16	Alabama	0.1	0	0-0	0	0	ND
5/15/16	Alabama	0.1	0	0-0	0	1	ND
5/17/16	Missouri St.	2.0	0	0-0	1	0	ND
5/20/16	at #4 Mississippi St.	1.0	0	0-0	0	1	ND
5/21/16	at #4 Mississippi St.	0.2	0	1-0	0	0	L, 0-1
TOTALS	25 G, 0 GS	18.2	11	9-8	10	16	0-1

- Made 25 relief appearances, good for the second-most on the staff.
- As a lefty specialist, he recorded a 3.86 ERA in 18.2 innings of work, striking out 16 and only giving up eight earned runs.
- Also earned one save against Western Illinois (March 13).
- Opponents hit a team-low .175 against the lefty, the only Razorback with an opponent batting average under .200.
- Made 13 of his appearances in SEC play, tied for the most on the team.
  - Threw 7.2 innings against conference opponents, holding batters to a .160 batting average while striking out seven.
- Only gave up one unearned run over final nine appearances, comprising of 6.0 innings, five strikeouts and just two walks.





#### #37 WESTON ROGERS • SO • LHP • 6-4 • 215

CAREER HIGHS									
Category	High	Opponent (Last)	Date						
Innings	4.0	Grambling St.	3/16/16						
Longest Start	4.0	Grambling St.	3/16/16						
Shortest Start	1.2	Gonzaga	3/9/16						
Longest Relief	2.0	2x (0k. St.)	4/26/16						
Hits	3	3x (at Missouri. St.)	5/3/16						
Runs	3	at Missouri St.	5/3/16						
Earned Runs	3	at Missouri St.	5/3/16						
Walks	2	Oklahoma St.	4/26/16						
Strikeouts	4	2x (at Missouri St.)	5/3/16						

CAREER VS. 2017 OPPONENTS										
Team	ERA	W-L	G-GS	IP	Н	R	ER	BB-K		
La. Tech	8.18	0-0	1-1	2.2	3	2	2	1-1		
Oklahoma St.	9.00	0-0	1-0	2.0	2	2	2	2-1		
Grambling St.	4.50	0-0	1-1	4.0	3	2	2	0-2		
LSU	18.00	0-1	1-0	1.0	2	2	2	1-0		
Missouri St.	9.00	0-0	1-1	3.0	3	3	3	1-4		
Texas A&M	0.00	0-0	1-0	0.0	1	0	0	0-0		

#### **ROGERS' CAREER APPEARANCES**

Weston Rogers 2016 Game-By-Game (Freshman)
(11 Appearances, 5 Starts)

Date	Opponent	IP I	Н	R-ER	BB	K	Result
2/24/16	Mississippi Valley St.*	2.0	1	0-0	0	4	W, 1-0
2/28/16	vs. #23 Texas Tech	0.1	2	0-0	0	0	ND
3/2/16	Louisiana Tech*	2.2	3	2-2	1	1	ND
3/5/16	Eastern Illinois	1.1	0	0-0	0	3	ND
3/9/16	Gonzaga*	1.2	2	2-2	1	1	ND
3/16/16	Grambling St.*	4.0	3	2-2	0	2	ND
4/19/16	#25 Creighton	2.0	1	0-0	0	1	ND
4/26/16	#18 Oklahoma St.	2.0	2	2-2	2	1	ND
4/30/16	#2 Texas A&M-2	0.0	1	0-0	0	0	ND
5/3/16	at Missouri St.*	3.0	3	3-3	1	4	L, 1-1
5/8/16	at #13 LSU	1.0	2	2-2	1	0	ND
TOTALS	11 G, 5 GS	20.0	20	13-13	6	17	1-1

#### 2016 HIGHLIGHTS

- Made five starts in 11 appearances, all five were mid-week starts.
- Went 1-1 with a 5.85 ERA in 20.0 innings of work.
- Gave up 13 earned runs with just six walks and 17 strikeouts.
- Made two appearances in SEC play.
- Struck out a season-high four batters during first career start and victory against Mississippi Valley State (FEb. 24).
- Longest outing was 4.0 innings against Grambling State (March 16), giving up two earned runs on three hits with two strikeouts over a season-high 61 pitches.
- Also made starts against Louisiana Tech (March 2), Gonzaga (March 9), and at Missouri State (May 3).
- Matched season-high of four strikeouts against Missouri State over three innings.
- Named to 2015-16 First-Year SEC Academic Honor Roll.

#### #5 CODY SCROGGINS • SO • RHP • 6-0 • 185

CAREER HIGHS									
Category	High	Opponent (Last)	Date						
Innings	1.0	3x (Florida)	4/15/16						
Longest Start									
Shortest Start									
Longest Relief	1.0	3x (Florida)	4/15/16						
Hits	2	at LSU	5/8/16						
Runs	1	2x (at LSU)	5/8/16						
Earned Runs	1	2x (at LSU)	5/8/16						
Walks	1	2x (Florida)	4/15/16						
Strikeouts	1	at Ole Miss	4/8/16						

CAREER VS. 2017 OPPONENTS										
Team	ERA	W-L	G-GS	ΙP	Н	R	ER	BB-K		
Missouri	0.00	0-0	1-0	1.0	0	0	0	0-0		
Ole Miss	0.00	0-0	1-0	1.0	0	0	0	1-1		
LSU	90.00	0-0	1-0	0.1	2	1	1	0-0		

#### **SCROGGINS' CAREER APPEARANCES**

Cody Scroggins 2016 Game-By-Game (Freshman)

(4 Appearances, 0 Starts)

Date	Opponent	IP	Н	R-ER	BB	K	Result
4/3/16	Missouri	1.0	0	0-0	0	0	ND
4/8/16	at #14 Ole Miss	1.0	0	0-0	1	1	ND
4/15/16	#2 Florida	1.0	1	1-1	1	0	ND
5/8/16	at #13 LSU	0.1	2	1-1	0	0	ND
TOTALS	4 G. 0 GS	3.1	3	2-2	2	1	0-0

- Played in 28 games and made 16 starts at either third base, shortstop, or second base.
- Pitched in four games, totaling 3.1 innings, two earned runs and no extra base hits.
- Batted .204 with 10 hits, six RBIs, and six walks, as well as stealing four bases
- Eight of his 10 hits and four of six RBIs came in SEC play.
- Made first collegiate start against Mississippi Valley State (Feb. 24), going 2-for-3 with two RBIs and two walks.
- Became primary third baseman on April 19 against No. 25 Crieghton, when Carson Shaddy was moved to the outfield









#### #25 DOMINIC TACCOLINI • SR • RHP • 6-3 • 230

CAREER HIGHS									
Category	High	Opponent (Last)	Date						
Innings	10.0	at Kentucky	4/22/16						
Longest Start	10.0	at Kentucky	4/22/16						
Shortest Start	1.0	Missouri	4/1/16						
Longest Relief	0.1	Alabama	3/21/14						
Hits	12	at S. Carolina	3/18/16						
Runs	8	3x (Alabama)	5/13/16						
Earned Runs	8	3x (Alabama)	5/13/16						
Walks	6	at Texas A&M	4/18/16						
Strikeouts	10	at Kentucky	4/22/16						

	CAREER VS. 2017 OPPONENTS									
Team	ERA	W-L	G-GS	IP	Н	R	ER	BB-K		
Mississippi St.	3.00	1-1	2-2	12.0	15	8	4	6-8		
Missouri	4.50	0-0	2-2	4.0	4	3	2	2-1		
Grambling St.	0.00	0-0	1-0	2.0	2	0	0	2-2		
Alabama	15.75	0-1	3-2	8.0	12	14	14	11-11		
LSU	4.82	1-1	3-2	11.2	13	7	6	4-3		
Missouri St.	0.00	1-0	1-0	2.0	0	0	0	0-2		
Georgia	0.00	0-0	1-0	2.0	1	0	0	2-2		
Memphis	16.36	0-0	1-0	1.1	2	2	2	1-3		
Auburn	2.25	0-0	3-2	12.0	14	4	3	7-7		
Ole Miss	7.50	1-0	4-2	13.2	13	11	11	8-13		
Tennessee	0.00	0-0	1-0	2.1	0	0	0	0-1		
Vanderbilt	6.43	0-1	1-1	4.2	8	7	3	3-2		
Texas A&M	8.40	1-0	3-3	15.0	19	14	14	9-15		

#### TACCOLINI'S CAREER APPEARANCES

Dominic Taccolini 2016 Game-By-Game (Junior)
(15 Annearances, 13 Starts)

Date	Opponent	IP Whh	H	R-ER	BB	K	Result
2/19/16	Central Michigan*	7.0	1	1-1	1	3	W, 1-0
2/26/16	vs. #24 Rice*	6.0	5	2-2	1	6	W, 2-0
3/4/16	Eastern Illinois*	5.0	4	2-2	1	5	W, 3-0
3/11/16	Western Illinois*	7.0	2	1-1	2	9	ND
3/18/16	at #12 South Carolina	* 6.0	12	8-8	1	2	L, 3-1
3/25/16	Auburn*	2.0	6	2-2	3	3	ND
4/1/16	Missouri*	1.0	4	3-2	1	0	ND
4/6/16	at Memphis	1.1	2	2-2	1	3	ND
4/10/16	at #14 Ole Miss	3.2	4	3-3	1	4	ND
4/14/16	#2 Florida*	3.0	1	3-3	3	2	L, 3-2
4/22/16	at #12 Kentucky*	10.0	5	0-0	0	10	W, 4-2
4/30/16	#2 Texas A&M-1*	6.0	9	5-5	2	6	W, 5-2
5/6/16	at #13 LSU*	5.0	5	5-4	3	1	L, 5-3
5/13/16	Alabama*	3.2	7	8-8	4	4	L, 5-4
5/19/16	at #4 Mississippi St.*	5.1	11	7-3	2	3	L, 5-5
TOTALS	15 G, 13 GS	72.0	78	52-46	26	61	5-5

### Dominic Taccolini 2015 Game-By-Game (Sophomore) (17 Appearances 13 Starts)

Date	Opponent	IP	Н	R-ER	BB	K	Result
2/14/15	North Dakota-1*	6.0	4	2-2	0	8	W, 1-0
2/20/15	vs. #22 UCF*	4.0	4	3-3	3	6	L, 1-1
3/2/15	Eastern Illinois-1*	6.0	2	1-1	2	4	W, 2-1
3/7/15	Loyola Marymount*	7.0	5	2-2	0	9	W, 3-1
3/14/15	at #5 Vanderbilt-2*	4.2	8	7-3	3	2	L, 3-2
3/19/15	#1 LSU*	6.0	6	1-1	1	2	W, 4-2
3/26/15	Ole Miss*	5.2	3	3-3	6	7	W, 5-2
4/4/15	at Auburn*	7.0	5	2-1	3	3	ND
4/11/15	Kentucky*	2.2	6	8-8	4	3	L, 5-3
4/18/15	at #1 Texas A&M-2*	5.1	7	6-6	4	6	ND
4/25/15	Mississippi State*	6.2	4	1-1	4	5	W, 6-3
5/1/15	at Alabama*	4.0	3	2-2	5	6	ND
5/10/15	Tennessee	2.1	0	0-0	0	1	ND
5/12/15	at Creighton	2.2	2	0-0	0	2	ND

TOTALS	17 G. 13 GS	77.0	67	43-37	41	67	6-4
5/22/15	vs. Florida*	2.0	5	5-4	2	0	L, 6-4
5/20/15	vs. Florida	3.0	2	0-0	2	1	ND
5/15/15	at Georgia	2.0	1	0-0	2	2	ND

Dominic Taccolini 2014 Game-By-Game (Freshman)
(17 Appearances, 3 Starts)

TOTALS	17 G, 3 GS	31.0	29	19-17	12	20	2-0
5/31/14	at Virginia	4.2	2	0-0	1	4	ND
5/24/14	vs. LSU	0.2	2	1-1	0	0	ND
5/23/14	vs. Ole Miss*	1.2	7	5-5	1	1	ND
5/17/14	at Missouri*	3.0	0	0-0	1	1	ND
5/11/14	Texas A&M*	3.2	3	3-3	3	3	ND
5/3/14	at Ole Miss	2.0	1	0-0	0	1	ND
4/29/14	at Missouri St.	2.0	0	0-0	0	2	W, 2-0
4/26/14	Auburn-2	3.0	3	0-0	1	1	ND
4/23/14	Northwestern St.	2.0	3	0-0	0	3	W, 1-0
4/22/14	Northwestern St.	1.0	0	0-0	0	1	ND
3/21/14	Alabama	0.1	2	4-4	2	1	ND
3/19/14	Grambling State	2.0	2	0-0	2	2	ND
3/16/14	at Florida	1.0	3	2-2	1	0	ND
3/9/14	at California	1.0	0	0-0	0	0	ND
2/28/14	South Alabama	1.0	0	0-0	0	0	ND
2/23/14	Eastern Illinois	1.0	0	2-0	0	0	ND
2/14/14	Appalachian State	1.0	1	2-2	0	0	ND
Date	Opponent	IP	Н	R-ER	BB	K	Result
		(II App	earances,	J Starts)			

- Was Arkansas' primary Friday night starter, making 13 starts in 15 appearances.
- Ranked second on the team with 61 strikeouts.
- Issued just 26 walks, a new season-low over 40 innings pitched or more
- Threw a complete 10-inning shutout against No. 12 Kentucky (April 22) en route to earning SEC Co-Pitcher of the Week honors.
- It marked the first complete game shutout of his career as he recorded a career-high 10 strikeouts and allowed no walks.
- In three of his first four starts, he tallied five or more strikeouts with nine coming against Western Illinois (March 11).





#### #15 JAKE ARLEDGE • SR • OF • 5-9 • 180

CAREER HIGHS							
Category	High	Opponent (Last)	Date				
Hits	3	2x (E. Illinois)	3/5/16				
Runs	4	2x (E. Illinois)	3/5/16				
Doubles	1	6x (at LSU)	5/6/16				
Triples	1	3x (at Ole Miss)	4/9./16				
Home Runs	2	E. Illinois	3/5/16				
RBIs	3	E. Illinois	3/5/16				
Walks	2	2x (Auburn)	3/26/16				
Stolen Bases	2	at LSU	5/6/16				

CAREER VS. 2017 OPPONENTS							
Team	AVG.	G-GS	AB	R	Н	RBI	SB
La. Tech	.000	1-1	3	0	0	0	1
Oklahoma St.	.500	1-0	2	0	1	0	0
Miss. St.	.200	1-1	5	0	1	0	0
Missouri	.000	2-2	6	1	0	1	0
Grambling St.	.143	2-2	7	1	1	0	0
Alabama	.143	3-1	7	1	1	0	0
LSU	.222	2-2	9	2	2	2	2
Missouri St.	.000	1-1	2	1	0	0	0
Auburn	.286	3-2	7	4	2	0	0
Ole Miss	.200	2-2	5	1	1	0	0
Texas A&M	.000	2-1	3	0	0	0	1

#### 2016 HIGHLIGHTS

- Played in 40 games, starting 28 in the outfield.
- Hit .245 with 28 runs scored, 26 hits, six being doubles, two home runs and 11 RRIs
- Was a perfect 7-for-7 in stolen bases, good for the most on the team.
- Had a season-high three hits in a game twice during the season vs.
   Mississippi Valley State (Feb. 24) and Eastern Illinois (March 5).
- Drove in three runs against Eastern Illinois as part of a 3-for-6 game with two home runs.
- Was one of three Razorback players (Carson Shaddy, Michael Bernal) to have a multi-home run game last year.

#### #17 LUKE BONFIELD • JR • OF • 6-3 • 215

CAREER HIGHS							
Category	High	Opponent (Last)	Date				
Hits	3	3x (at Ole Miss)	4/10/16				
Runs	4	Miss. Valley St.	2/23/16				
Doubles	2	2x (at Mo. St.)	5/3/16				
Triples							
Home Runs	1	8x (Texas A&M)	5/30/16				
RBIs	5	Miss. Valley St.	2/23/16				
Walks	4	at LSU	5/7/16				
Stolen Bases							

CAREER VS. 2017 OPPONENTS							
Team	AVG.	G-GS	AB	R	Н	RBI	SB
Oklahoma State	.600	2-2	5	3	3	4	0
ULM	.667	1-1	3	0	2	1	0
Mississippi St.	.083	5-4	12	1	1	0	0
Missouri	.200	3-2	5	0	1	0	0
Grambling St.	.375	2-2	8	3	3	1	0
Alabama	.077	4-4	13	0	1	0	0
LSU	.176	5-4	17	2	3	3	0
Missouri St.	.364	4-3	11	1	4	2	0
Memphis	.200	1-1	5	1	1	1	0
Auburn	.300	3-3	10	3	3	3	0
Ole Miss	.333	5-4	18	4	6	2	0
Tennessee	.000	1-1	3	0	0	0	0
Vanderbilt	.000	1-0	2	0	0	0	0
Texas A&M	.333	5-5	21	4	7	7	0

- Started 48 of 49 games played as the team's primary left fielder.
  - Hit .304 with 52 hits, team-best eight home runs and 39 RBIs.
- One of two Razorbacks (Carson Shaddy) to hit over .300 and his 39 RBIs were also a team-high.
- Produced a .509 slugging percentage and walked 26 times for a team-leading .402 on-base percentage.
- Made only one error in the field for a .977 fielding percentage.
- Had a career-high three hits three different times against Mississippi Valley State (Feb. 23), Western Illinois (March 12), and ULM (April 12).
- Three hits against Mississippi Valley State also included four runs scored and five RBIs, all career-highs.
- Notched 14 multi-hit games and nine multi-RBI games.
- Had a season-long eight-game hitting streak running from game three against Missouri (April 3) through game two vs. No. 2 Florida (April 15.
- During the eight-game streak, he went 13-for-33 (.394) with five RBIs, two home runs. and five runs scored.







#### #8 ERIC COLE • SO • OF • 5-11 • 195

#### **CAREER HIGHS** High Opponent (Last) Date Category Hits 3 at Miss. St. 5/21/16 Runs 2 3x (Houston) 2/27/16 Doubles 3/18/16 1 2x (at S. Carolina) Triples 5/3/16 at Missouri St. Home Runs 2 at Missouri St. 5/3/16 RBIs Walks 2 Central Michigan 2/21/16 Stolen Bases 2x (at Miss. St.) 5/20/16

CAREER VS. 2017 OPPONENTS								
Team	AVG.	G-GS	AB	R	Н	RBI	SB	
La. Tech	.200	1-1	5	1	1	0	0	
Oklahoma St.	.250	1-1	4	0	1	1	0	
Miss. St.	.444	2-2	9	1	4	0	1	
Missouri	.000	1-1	5	0	0	0	0	
Grambling St.	.250	2-1	4	0	1	1	0	
Alabama	.000	1-1	3	0	0	0	0	
LSU	.400	1-1	5	0	2	0	0	
Missouri St.	.667	1-1	3	1	2	2	0	
Memphis	.250	1-1	4	0	1	0	0	
Auburn	1.000	1-0	1	0	1	0	0	
Ole Miss	.000	2-1	4	1	0	0	0	

#### 2016 HIGHLIGHTS

- Played in 32 games and started 25 in the outfield.
- Started in right field on Opening Day.
- Batted .265 with 27 hits, 14 runs scored, seven RBI, and 13 walks.
- One of five freshmen position players to receive significant playing time
- Was a perfect 2-for-2 on stolen bases.
- Had 10 hits in SEC play, batting .250 with one extra base hit.
- Opened the season with a four-game hitting streak, recording multiple hits in three of the first four games.
- Went 7-for-13 (.538) during the aforementioned stretch against Central Michigan and Mississippi Valley State, scoring five times and walking four times.
- Recorded eight multi-hit games, including a three-hit game at No. 4
   Mississippi State (May 21), which was a season-high.
- Drove in a season-high two runs during a 2-for-3 day at Missouri State (May 3) that included a triple and a run scored.

#### #44 ALEX GOSSER • SR • C • 6-0 • 215

CAREER HIGHS						
Category	High	Opponent (Last)	Date			
Hits	2	4x (at Georgia)	5/14/15			
Runs	1	10x (Florida)	4/14/16			
Doubles	1	3x (at Auburn)	4/3/15			
Triples						
Home Runs						
RBIs	1	7x (Texas A&M)	4/30/16			
Walks	2	2x (Bucknell)	6/1/14			
Stolen Bases						

CAREER VS. 2017 OPPONENTS							
Team	AVG.	G-GS	AB	R	Н	RBI	SB
Oklahoma St.	.000	1-0	0	0	0	0	0
Miss. St.	.000	1-0	0	0	0	0	0
Missouri	.667	1-0	3	1	2	1	0
Grambling St.	.000	1-0	1	0	0	0	0
Alabama	.286	4-3	7	0	2	0	0
LSU	.000	4-3	8	0	0	0	0
Missouri St.	.000	2-1	3	0	0	0	0
Georgia	.667	1-1	3	0	2	0	0
Memphis	.000	2-1	5	0	0	0	0
Auburn	.333	3-2	6	1	2	0	0
Ole Miss	.200	3-2	5	0	1	0	0
Tennessee	.000	1-1	3	0	0	0	0
Texas A&M	.250	5-3	12	1	3	2	0

- Played in 11 games with five starts at catcher and designated hitter.
- Hit .150 with three hits, three runs scored and two RBIs.
- Also walked three times during the season.
- All three of his hits occurred during SEC play against No. 2 Florida (April 14), No. 2 Texas A&M (April 30) and Alabama (May 14).
- Provided pinch-hit game-tying single that sent the game into extra innings against the Aggies in second game of double-header (April 30).





#### #33 GRANT KOCH • SO • C • 6-0 • 195

CAREER HIGHS						
Category	High	Opponent (Last)	Date			
Hits	3	2x (at Memphis)	4/6/16			
Runs	2	3x (Florida)	4/14/16			
Doubles	2	Alabama	5/13/16			
Triples	1	Miss. Valley St.	2/23/16			
Home Runs	1	2x (Florida)	4/14/16			
RBIs	4	Miss. Valley St.	2/23/16			
Walks	1	11x (Missouri St.)	5/17/16			
Stolen Bases						

CAREER VS. 2017 OPPONENTS								
Team	AVG.	G-GS	AB	R	Н	RBI	SB	
Oklahoma St.	.500	1-1	2	0	1	0	0	
ULM	.000	1-1	1	0	0	0	0	
Mississippi St.	.250	3-3	0	2	0	0	0	
Grambling	.000	1-1	1	0	0	0	0	
Alabama	.375	2-2	8	1	3	1	0	
LSU	.000	1-0	1	0	0	0	0	
Missouri St.	.286	2-2	7	1	2	2	0	
Memphis	.750	1-1	4	2	3	1	0	
Auburn	.000	1-0	1	0	0	0	0	
Ole Miss	.250	2-2	8	0	2	2	0	
Texas A&M	.000	1-0	0	0	0	0	0	

#### 2016 HIGHLIGHTS

- Appeared in 29 games and made 21 starts at catcher (13) and as the designated hitter (8).
- Hit .276 with five doubles, one triple and two home runs.
- Added 14 RBIs to his offensive line, which was the most among all Razorback freshmen.
- Slugged .447 and had a .382 on-base percentage coupled with 11 walks and only 19 strikeouts.
- His strikeout total was the lowest among all Arkansas batters with 50 or more at-bats.
- Three of his nine hits in SEC play went for doubles and he also added one home run in league play.
- Set a career-high with three hits and four RBIs against Mississippi Valley State (Feb. 23), highlighted by a double and a triple.
- Threw out 11 potential base stealers, which led all freshmen catchers in
  the SEC.
- Totaled four mutli-RBI games, including a three-RBI performance against No. 2 Florida (April 14), delivering a three-run pinch hit home run.
- Recorded seven multi-hit performances.
- Played for the Wilmington Sharks in the Coastal Plains Summer Base
  hall League
- Named to the 2015-16 First-Year SEC Academic Honor Roll.

#### #20 CARSON SHADDY • R-JR • 2B • 5-11 • 185

CAREER HIGHS						
Category	High	Opponent (Last)	Date			
Hits	3	7x (Texas A&M)	5/1/16			
Runs	2	12x (Ok. St.)	4/26/16			
Doubles	2	2x (at LSU)	5/6/16			
Triples	1	3x (Alabama)	5/13/16			
Home Runs	2	Miss. Valley St.	2/24/16			
RBIs	6	Grambling St.	3/15/16			
Walks	2	5x (Texas A&M)	4/30/16			
Stolen Bases	2	at Ole Miss	4/8/16			

CAREER VS. 2017 OPPONENTS							
Team	AVG.	G-GS	AB	R	Н	RBI	SB
La. Tech	.500	1-1	2	1	1	1	0
Oklahoma St.	.556	3-2	9	3	5	2	0
ULM	.250	1-1	4	2	1	0	0
Mississippi St.	.214	5-3	14	1	3	1	0
Missouri	.077	3-3	13	0	1	1	0
Grambling St.	.667	2-2	6	3	4	6	0
Alabama	.188	4-3	16	1	3	1	0
LSU	.273	6-5	22	2	6	3	1
Missouri St.	.200	4-3	15	3	3	2	0
Georgia	.250	2-1	4	0	1	2	0
Memphis	.250	1-1	4	1	1	0	0
Auburn	.385	5-3	13	4	5	0	0
Ole Miss	.375	5-4	16	4	6	0	2
Tennessee	.000	2-0	2	0	0	0	0
Vanderbilt	.500	2-0	2	0	1	0	0
Texas A&M	.462	4-3	13	3	6	4	0

- Made 53 starts at either third base (34) or centerfield (19).
- Led the team with a .332 batting average, 70 hits, 41 runs scored, and .521 slugging percentage.
- Also tied for the team lead with eight home runs.
  - Delivered five home runs over a five-game stretch in late February and early March.
- Added 12 doubles and 35 RBIs.
- Produced three hit streaks of at least seven games.
- Had a hit in 44 of 54 games played, including 19 of the first 22.
- Batted over .400 through the first 22 games while his average never dipped below .330 at any point during the season.
- Hit at a .286 clip over 30 games in SEC action with 34 hits, seven doubles, and 14 RBIs.
- Was best against lefties, hitting 13-for-36 (.361).
- Opened the season on a 10-game hitting streak, including a three-hit game against No. 9 Houston (Feb. 27) at the Houston College Classic.
- Three-hit performances came against No. 9 Houston, Grambling State (March 16), No. 12 South Carolina (March 18), No. 18 Oklahoma State (April 26), and No. 2 Texas A&M (May 1).
- His three-hit game against Grambling State was part of a six-RBI day, setting not only a career-high, but the most by a Razorback since Brett Eibner achieved the feat in the 2010 NCAA Regional.









#### #24 CHAD SPANBERGER • JR • INF/OF • 6-3 • 235

CAREER HIGHS					
Category	High	Opponent (Last)	Date		
Hits	3	3x (Creighton)	4/19/16		
Runs	2	2x (Auburn)	3/26/16		
Doubles	1	9x (Creighton)	4/19/16		
Triples	1	2x (at Vanderbilt)	3/14/16		
Home Runs	1	6x (at Kentucky)	4/22/16		
RBIs	4	3x (Creighton)	4/19/16		
Walks	3	2x (ULM)	4/12/16		
Stolen Bases	1	at Memphis	3/25/15		

	CAREER	VS. 2017	OPPO	NENT:	S		
Team	AVG.	G-GS	AB	R	Н	RBI	SB
Oklahoma St.	.000	2-2	7	0	0	0	0
ULM	.000	1-1	1	0	0	0	0
Mississippi St.	.286	5-2	7	0	2	1	0
Missouri	.250	2-1	4	1	1	0	0
Grambling	.000	1-1	4	0	0	0	0
Alabama	.071	5-4	14	0	1	2	0
LSU	.100	5-2	10	1	1	0	0
Missouri St.	.500	2-0	2	0	1	0	0
Memphis	.667	1-1	3	1	2	1	1
Auburn	.182	6-6	22	2	4	2	0
Ole Miss	.143	3-0	7	1	1	1	0
Tennessee	.000	2-1	2	0	0	0	0
Vanderbilt	.333	3-3	9	1	3	2	0
Texas A&M	.333	3-3	15	0	5	4	0

- Appeared in 33 games and made 28 starts, including 25 in right field.
- Hit .225 with four doubles, six home runs and 17 RBIs.
- Produced a .441 slugging percentage, good for sixth on the team.
- Added four doubles and 11 runs scored.
- Hit .258 in SEC play, totaling 16 hits in 20 games with three home runs and eight RBI.
- First hit of the season with a pinch-hit home run against Eastern Illinois (March 5).
- Tied his career-high hit total after going 3-for-3 against No. 25 Creigh ton (April 19) with one double, one home run and career-high tying four RBI.
- Matched that RBI total earlier in the season against Western Illinois (March 12) during a 2-for-5 performance with a double, home run and two runs scored.
- Hit a solo home run in the 10th inning against Kentucky (April 22) to give Arkansas a 1-0 victory.
- Reached base in each of the final five games of the season.
- Season-long four-game hit streak occurred at the start of SEC play against No. 12 South Carolina and Auburn.
- Over four-game stretch, he went 6-for-13 (.462) with one RBI, one double, and one home run.
- Played for the Conejo Oaks in the California Collegiate Summer Base ball League where he was named to the South All-Star Team and named the All-Star Game MVP.



### **シ**厂

#### **QUICK FACTS**

Location	Fayetteville, Arkansas
Founded	1871
Enrollment	26,754
Nickname	Razorbacks
School Colors	Cardinal (PMS 202) and White
ConferenceSou	
System PresidentDr. Donal	
Chancellor Dr. Joseph E. Steinr	
Athletic DirectorJet	
Faculty Athletic RepDr. S	Sharon Hunt (Arkansas, 1973)
Athletics Website	ArkansasRazorbacks.com
Ticket Office Phone	1-800-982-HOGS
Athletic Department Phone	(479) 575-6533
COACHING STAFF	
Head CoachDay	ve Van Horn (Arkansas, 1988)
Record at Arkansas	
Overall Division I Record	
Overall as a Head Coach	
Van Horn's DI Postseason App. (To	
Van Horn's College World Series /	
	2; Ark: 2004, 2009, 2012, 2015)
Assistant Coach/Recruiting Coordina	
Pitching CoachWes Johnson	
Volunteer Assistant Coach	
Student Asst. Coach	
Dir. of Baseball Operations(	
Athletic TrainerCore	
Strength & Conditioning Mike	
Mary, 2003)	stround (only crarty or sumt
Managers	7ach Barr
	1897
First Year of Arkansas Baseball	
First Year of Arkansas Baseball Years of Varsity Baseball at Arka	
irst Year of Arkansas Baseball Years of Varsity Baseball at Arkan (1897, 1901-03,	nsas94 . 05, 08-16, 19-20, 22-29, 47-16)
First Year of Arkansas Baseball Years of Varsity Baseball at Arkaı (1897, 1901-03, All-Time Program Record	nsas
First Year of Arkansas Baseball Years of Varsity Baseball at Arkaı (1897, 1901-03, All-Time Program Record	nsas
First Year of Arkansas Baseball Years of Varsity Baseball at Arkan (1897, 1901-03, All-Time Program Record All-Time Conference Record/Years	nsas94 05, 08-16, 19-20, 22-29, 47-16) 2,103-1,344-6 (.610)
First Year of Arkansas Baseball Years of Varsity Baseball at Arkan (1897, 1901-03, All-Time Program Record All-Time Conference Record/Years	nsas
First Year of Arkansas Baseball Years of Varsity Baseball at Arkan (1897, 1901-03, All-Time Program Record All-Time Conference Record/Years Conference Titles/Years	nsas
First Year of Arkansas Baseball Years of Varsity Baseball at Arkan (1897, 1901-03, All-Time Program Record All-Time Conference Record/Years Conference Titles/Years	nsas
First Year of Arkansas Baseball Years of Varsity Baseball at Arkan (1897, 1901-03, All-Time Program Record All-Time Conference Record/Years Conference Titles/Years	nsas
First Year of Arkansas Baseball Years of Varsity Baseball at Arkan (1897, 1901-03, All-Time Program RecordAll-Time Conference Record/Years Conference Titles/Years	nsas
First Year of Arkansas Baseball Years of Varsity Baseball at Arkan (1897, 1901-03, All-Time Program Record All-Time Conference Record/Years Conference Titles/Years	nsas
First Year of Arkansas Baseball  Years of Varsity Baseball at Arkan (1897, 1901-03, All-Time Program Record All-Time Conference Record/Years  Conference Titles/Years  SEC Western Divi Conference Tournament Record/Year	nsas
First Year of Arkansas Baseball  Years of Varsity Baseball at Arkan (1897, 1901-03, All-Time Program Record All-Time Conference Record/Years  Conference Titles/Years  SEC Western Divi Conference Tournament Record/Year	nsas
First Year of Arkansas Baseball Years of Varsity Baseball at Arkan (1897, 1901-03, All-Time Program Record All-Time Conference Record/Years Conference Titles/Years SEC Western Divi Conference Tournament Record/Yea	nsas
First Year of Arkansas Baseball Years of Varsity Baseball at Arkan (1897, 1901-03, All-Time Program Record All-Time Conference Record/Years Conference Titles/Years SEC Western Divi Conference Tournament Titles/Years NCAA Postseason Appearances	nsas
First Year of Arkansas Baseball Years of Varsity Baseball at Arkan (1897, 1901-03, All-Time Program Record All-Time Conference Record/Years Conference Titles/Years SEC Western Divi Conference Tournament Titles/Years NCAA Postseason Appearances (1973, 79-80, 83,	nsas
First Year of Arkansas Baseball Years of Varsity Baseball at Arkan (1897, 1901-03, All-Time Program Record All-Time Conference Record/Years Conference Titles/Years SEC Western Divi Conference Tournament Titles/Years NCAA Postseason Appearances (1973, 79-80, 83, NCAA Postseason Record	nsas
First Year of Arkansas Baseball Years of Varsity Baseball at Arkan (1897, 1901-03, All-Time Program Record All-Time Conference Record/Years SEC Western Divi Conference Tournament Titles/Years NCAA Postseason Appearances (1973, 79-80, 83, NCAA Postseason Record	nsas
First Year of Arkansas Baseball Years of Varsity Baseball at Arkan (1897, 1901-03, All-Time Program Record All-Time Conference Record/Years  Conference Titles/Years SEC Western Divi Conference Tournament Titles/Years	nsas
First Year of Arkansas Baseball Years of Varsity Baseball at Arkan (1897, 1901-03, All-Time Program Record All-Time Conference Record/Years Conference Titles/Years SEC Western Divi Conference Tournament Titles/Years	nsas
First Year of Arkansas Baseball Years of Varsity Baseball at Arkan (1897, 1901-03, All-Time Program Record All-Time Conference Record/Years Conference Titles/Years SEC Western Divi Conference Tournament Record/Year NCAA Postseason Appearances (1973, 79-80, 83, NCAA Postseason Record	nsas
First Year of Arkansas Baseball Years of Varsity Baseball at Arkan (1897, 1901-03, All-Time Program Record	nsas
First Year of Arkansas Baseball Years of Varsity Baseball at Arkan (1897, 1901-03, All-Time Program Record All-Time Conference Record/Years Conference Titles/Years SEC Western Divi Conference Tournament Titles/Years (1973, 79-80, 83, NCAA Postseason Appearances (1973, 79-80, 83, NCAA Postseason Record College World Series Appearance (1979, 1985, 1987, College World Series Record NCAA Super Regional Appearance(2002 NCAA Super Regional Record	nsas
First Year of Arkansas Baseball Years of Varsity Baseball at Arkan (1897, 1901-03, All-Time Program Record All-Time Conference Record/Years  Conference Titles/Years SEC Western Divi Conference Tournament Titles/Years (1973, 79-80, 83, NCAA Postseason Appearances (1973, 79-80, 83, NCAA Postseason Record College World Series Appearance (1979, 1985, 1987, College World Series Record NCAA Super Regional Appearance(2002 NCAA Super Regional Record	nsas
First Year of Arkansas Baseball Years of Varsity Baseball at Arkan (1897, 1901-03, All-Time Program Record All-Time Conference Record/Years  Conference Titles/Years SEC Western Divi Conference Tournament Record/Year  Conference Tournament Titles/Year NCAA Postseason Appearances	nsas
First Year of Arkansas Baseball Years of Varsity Baseball at Arkan (1897, 1901-03, All-Time Program Record	nsas
All-Time Program Record	nsas

#### GAME CREDENTIALS

Members of the media should contact John Thomas to request individual game credentials for Razorback home games. Credential requests should be made no later than noon (CT) the day before the scheduled contest and should be directed by e-mail to Thomas. Credential requests for away games should be made to the communications contact of the home team. Only fully accredited personnel directly involved in the coverage of the game will be admitted. Credentials are non-transferable.

#### **INTERVIEW POLICIES**

Please direct all requests for interviews with coaches and players to John Thomas. For home SEC weekends, Coach Dave Van Horn will hold his weekly press conference on Thursday with players and assistant coaches available following Thursday's practice. On road SEC weekends, Coach Van Horn will hold his weekly press conference on Wednesday with players and assistant coaches available following Wednesday's practice. Players are not available for interviews on gamedays, except for post-game interviews. Post-game press conferences are held in the indoor Pitching Development Center located down the third base line. Coach Van Horn and two or three most requested Razorback players will address the media. In the event of a doubleheader, the only Arkansas player available between games for interviews is the starting pitcher of game one. The Arkansas clubhouse is off limits to the media at all times.

#### **E-MAIL UPDATES**

Members of the media may request to be added to the Arkansas communications baseball e-mail group. Subscribers will receive game notes, game stories and other information. To subscribe, send a request to John Thomas. Please identify yourself and your organization in your request as this service is only available to members of the media.

#### **GAMEDAY MEDIA SERVICES**

The Arkansas communications staff provides scorecards, rosters, updated statistics and results for each team in the Baum Stadium press box prior to home games. Box scores, play-by-play and any postgame notes are disseminated approximately 10 minutes after the conclusion of the game. An Associated Press-style game story is also produced by the communications office. Members of the media may request these stories be sent to their organization via e-mail by contacting a member of the communications office.

#### **WIRELESS INTERNET**

The Baum Stadium press box is equipped with wireless internet for use by the media. Media members should log on to the "UARK Media" network by using a password that will be provided at the stadium.

#### **GAMEDAY LIVE STATS**

Live in-game stats will be provided at http://arkansas.statbroadcast.com.

#### **FACILITIES/PARKING**

The Arkansas baseball team conducts all games at Baum Stadium at George Cole Field. Baum Stadium is located just off Razorback Road south of Martin Luther King, Jr., Boulevard. There is space for media parking on game day. Only cars with a parking credential will be allowed access to the parking lot.

#### **PHOTOGRAPHERS**

No cameras are allowed on the Baum Stadium playing surface during games. Photographers are encouraged to use the photo wells at the end of each dugout and behind home plate.

#### ARKANSAS ATHLETIC COMMUNICATIONS

The University of Arkansas athletic communications office is located on the main floor of Bud Walton Arena behind the Hog Heaven Store with office hours from 8 a.m. to 5 p.m., Monday through Friday. You can often reach us at Bud Walton after hours, but if not, please leave a message on our voice mail system.

Office: 479-575-2751 | Cell: 479-313-2564 Fax: 479-575-7481 | Press Row: 479-575-6622

Mailing Address Razorbacks Communications P.O. Box 7777 Fayetteville, AR 72702-7777







## 2017 Schedule and Results

	Opponent	Score	WP	LP	SV	Attend	Time
FEBR							
17	Miami (Ohio)		Baum Stadium		SECN+		3:02 p.m.
18	Miami (Ohio)		Baum Stadium		SECN+		12:02 p.m.
19	Miami (Ohio)		Baum Stadium		SECN+		1:02 p.m.
24	Bryant		Baum Stadium		SECN+		3:02 p.m.
25	Bryant		Baum Stadium		SECN+		2:02 p.m.
26	Bryant		Baum Stadium		SECN+		1:02 p.m.
28	at Louisiana Tech		Ruston, La.		CST		6 p.m.
MARC							
1	at Louisiana Tech		Ruston, La.		CST		3 p.m.
3	vs. Arizona		Frisco, Texas		CST		4 p.m.
4	vs. Nebraska		Frisco, Texas		CST		7:30 p.m.
5	vs. Oklahoma State		Frisco, Texas		CST		3:30 p.m.
7	ULM		Baum Stadium		SECN+		3:02 p.m.
8	ULM		Baum Stadium		SECN+		3:02 p.m.
10	Rhode Island		Baum Stadium		SECN+		3:02 p.m.
11	Rhode Island		Baum Stadium		SECN+		2:02 p.m.
12	Rhode Island		Baum Stadium		SECN+		1:02 p.m.
14	Alcorn State		Baum Stadium		SECN+		6:32 p.m.
15	Alcorn State		Baum Stadium		SECN+		3:02 p.m.
17	Mississippi State*		Baum Stadium		SECN (Bases Loaded)		6:32 p.m.
18	Mississippi State*		Baum Stadium		SECN (Bases Eduada)		7:02 p.m.
19	Mississippi State*		Baum Stadium		SECN+		1:02 p.m.
22	New Orleans		Baum Stadium		SECN+		
					3EUN+		6:02 p.m.
24	at Missouri*		Columbia, Mo.				6:30 p.m.
25	at Missouri*		Columbia, Mo.		SECN		2 p.m.
26	at Missouri*		Columbia, Mo.				1 p.m.
29	Grambling State		Baum Stadium		SECN+		6:32 p.m.
31	at Alabama*		Tuscaloosa, Ala.				6 p.m.
APRIL							
1	at Alabama*		Tuscaloosa, Ala.		SECN		7 p.m.
2	at Alabama*		Tuscaloosa, Ala.		SECN		3 p.m.
4	Grand Canyon		Baum Stadium		SECN+		6:32 p.m.
5	Grand Canyon		Baum Stadium		SECN+		3:02 p.m.
7	LSU*		Baum Stadium		SECN+		6:32 p.m.
8	LSU*		Baum Stadium		SECN+		6:02 p.m.
9	LSU*		Baum Stadium		SECN+		1:02 p.m.
11	at Missouri State		Springfield, Mo.				6:35 p.m.
13	Georgia*		Baum Stadium		SECN+		6:32 p.m.
14	Georgia*		Baum Stadium		SECN+		6:02 p.m.
15	Georgia*		Baum Stadium		SECN+		2:02 p.m.
18	Memphis		Baum Stadium		SECN+		6:32 p.m.
19	vs. Memphis		North Little Rock, Ark.				6:30 p.m.
21	at Auburn*		Auburn, Ala.				6 p.m.
22	at Auburn*				<del></del>		
	at Auburn*		Auburn, Ala.				1 p.m.
23			Auburn, Ala.		SECN		3 p.m.
25	vs. Kansas State		Kansas City, Mo.		CST		6 p.m.
27	Ole Miss*		Baum Stadium		SECN		6:02 p.m.
28	Ole Miss*		Baum Stadium		SECN		6:02 p.m.
29	Ole Miss*		Baum Stadium		SECN+		4:02 p.m.
MAY							
4	at Tennessee*		Knoxville, Tenn.		SECN		6 p.m.
5	at Tennessee*		Knoxville, Tenn.				5 p.m.
6	at Tennessee*		Knoxville, Tenn.		SECN		12 p.m.
12	Vanderbilt*		Baum Stadium		SECN+		6:32 p.m.
13	Vanderbilt*		Baum Stadium		SECN+		6:02 p.m.
14	Vanderbilt*		Baum Stadium		SECN+		1:02 p.m.
18	at Texas A&M*		College Station, Texas				6:30 p.m.
19	at Texas A&M*		College Station, Texas				6:30 p.m.
20					SECN		
20	at Texas A&M*	==	College Station, Texas	- <del>-</del>	SECIN	==	11 a++.m.





### TV/Radio Roster



JARED GATES

Jr. • 6-0 • 190 • L/R

INF • Wichita, Kan.



MATT BURCH Fr. • 5-8 • 175 • L/R INF • Gurnee, III.



CODY SCROGGINS So. • 6-0 • 185 • R/R RHP • Bentonville, Ark.



HUNTER WILSON
Jr. • 5-10 • 170 • L/R
INF • Spiro, Okla.



JACK KENLEY
Fr. • 6-0 • 180 • L/R
INF • Germantown, Tenn.



**ERIC COLE** So. • 5-11 • 195 • S/R OF • Southlake, Texas



JAX BIGGERS So. • 5-11 • 175 • L/R INF • Missouri City, Texas



JOSH ALBERIUS R-Sr. • 5-11 • 180 • R/R RHP • Little Rock, Ark.



**KEATON MCKINNEY** Jr. • 6-5 • 225 • R/R RHP • Ankeny, lowa



ALEX RONNEBAUM Fr. • 6-4 • 195 • L/R INF • Overland Park, Kan.



JORDAN MCFARLAND Fr. • 6-3 • 220 • R/R INF/OF • Waterloo, III.



JAKE ARLEDGE Sr. • 5-9 • 180 • R/R OF • Huntington Beach, Calif.



BLAINE KNIGHT So. • 6-3 • 165 • R/R RHP • Bryant, Ark.



Jr. • 6-3 • 215 • R/R OF • Skillman, N.J.



ANTHONY DAHL So. • 6-4 • 200 • R/R RHP • Angleton, Texas



CARSON SHADDY R-Jr. • 5-11 • 185 • R/R 3B/C/OF • Fayetteville, Ark.



KACEY MURPHY So. • 6-0 • 190 • L/L LHP • Rogers, Ark.



CHAD SPANBERGER

Jr. • 6-3 • 240 • L/R

INF/OF • Granite City, III.



**DOMINIC TACCOLINI** Sr. • 6-3 • 220 • R/R RHP • Sugar Land, Texas



Fr. • 6-2 • 190 • L/L LHP/OF • Bryant, Ark.



**DOMINIC FLETCHER** Fr. • 5-9 • 175 • L/L OF • Cypress, Calif.



ANGUS DENTON Fr. • 5-11 • 160 • R/R RHP • Beebe, Ark.



**BRENDEN HEISS**Fr. • 6-1 • 190 • R/R
RHP • Algonquin, III.



MATT CRONIN Fr. • 6-2 • 190 • L/L LHP • Navarre, Fla.



**GRANT KOCH**So. • 6-0 • 195 • R/R
C • Fayetteville, Ark.



JAKE REINDL So. • 6-1 • 200 • R/R RHP • Fayetteville, Ark.



JACOB KOSTYSHOCK Fr. • 6-4 • 175 • R/R RHP • O'Fallon, Mo.



CANNON CHADWICK Sr. • 6-0 • 195 • R/R RHP • Paris, Texas



**WESTON ROGERS** So. • 6-4 • 215 • L/L LHP • Springdale, Ark



Sr. • 5-11 • 190 • L/L LHP • Houston, Texas



**DYLAN THOMPSON**Fr. • 6-3 • 195 • L/L
LHP • Little Rock, Ark.



JAXON WILLIAMS
Fr. • 5-8 • 165 • R/R
INF • Rosenberg, Texas



**SAMMY BLAIR**Fr. • 5-9 • 175 • R/R
OF • Navasota, Texas



**ALEX GOSSER** Sr. • 6-0 • 215 • L/R C • North Little Rock, Ark.



**KEVIN KOPPS**R-Fr. • 6-0 • 195 • R/R
RHP • Sugar Land, Texas



So. • 6-0 • 180 • R/R RHP • Tulsa, Okla.



**TREVOR STEPHAN**Jr. • 6-5 • 225 • R/R
RHP • Magnolia, Texas



Fr. • 6-3 • 180 • L/L LHP • Rogers, Ark.



Fr. • 5-10 • 180 • L/R C • North Little Rock, Ark.



Fr. • 6-7 • 242 • L/L LHP • Shawnee, Kan.



JACKSON RUTLEDGE Fr. • 6-4 • 180 • L/L LHP • Benton, La.



NOAH MILLER Fr. • 6-4 • 180 • R/R RHP • Van Buren, Ark.



So. • 6-4 • 220 • R/R

RHP • Olathe, Kan.

DAVE VAN HORN
Head Coach

15th Season



TONY VITELLO Assistant Coach 4th Season



WES JOHNSON Assistant Coach 1st Season

