

GAME 2 • vs UC Davis • Hardwood Showcase • Nov. 12, 2018 • 7 pm • Fayetteville, Ark. / Bud Walton Arena (19,200

0-0 BIG WEST

· Arkansas is 1-0 all-time versus UC Davis as the Razorbacks defeated

Like this year, that previous meeting was also Arkansas' second game

· After opening the season facing Texas at Fort Bliss in El Paso, Texas,

Arkansas returns home to host UC Davis in the first of four games of

Arkansas is 85-10 all-time in home openers, has won 44 consecutive

home openers and the Razorbacks won each of their first 31 home

Mike Anderson is 16-0 as a head coach when playing his home opener,

Arkansas opened the season with a 73-71 overtime loss to Texas in the

Arkansas erased a six-point deficit at halftime to force overtime. In overtime, Texas hit a jumper and a free throw inside the final minute

Daniel Gafford led the Razorbacks with 20 points and 12 rebounds. Three other Razorback scoring double digits, including Isaiah Joe (17),

In overtime, Joe hit a 3-pointer with 2:14 left in overtime to give

Arkansas a one-point lead, 68-67. Harris sank a pair of free throws

to put the Longhorns up one, 72-71. After a missed shot by Arkansas, the Razorbacks were forced to foul. Texas only made 1-of-2 and led

with two with 21 seconds left. Arkansas had a couple of chances inside the final 10 seconds to tie or take the lead, but could not convert.

The 2018-19 season is the 25th anniversary of Arkansas defeating Duke, 76-72 in Charlotte, for the 1994 NCAA National Championship. The Razorbacks defeated Arizona, 91-82, in the Final Four.

-1 of 2 NCAA Championship appearances as Arkansas returned to the national championship game the following year (1995) as well. The 1993-94 Razorbacks were led by Hall of Fame coach Nolan Richardson and current Head Hog Mike Anderson was an assistant on - Arkansas was ranked #1 nine weeks during that season, was ranked among the top 6 all season, finished with a 31-1 record and was SEC

- Current Razorback assistant coach Scotty Thurman, who scored 15 points, not only hit critical 3-pointer late in the game as the shot clock expired to break a 70-70 tie. He also hit a 3-pointer late in the first half

.542

OFF

FT%

with 1:12 left to once again give Arkansas a one-point lead, 71-70. With 47 seconds left, Texas' Courtney Ramey hit a jumper in the lane

The Razorbacks are 25-0 in openers inside Bud Walton Arena.

outscoring his opponents by 22.8 points in such games.

Armed Forced Classic, played on Fort Bliss in El Paso, Texas.

of the extra period to give the Longhorns a 73-71 victory.

25th Anniversary of National Championship

The 1993-94 season for the Razorbacks was: - 1 of 33 NCAA berths (32 appearances). - 1 of 6 NCAA Final Four appearances.

regular-season champion.

OFF

PPG

49.5

.410

OFF

FG%

.327

.364

OFF

3PT%

Jalen Harris (11) and Mason Jones (11).

GAME INFORMATION

TV: SEC Network Plus

Brett Dolan and Kikko Haydar

RADIO: Razorback/IMG Sports Network

Chuck Barrett and Matt Zimmerman

XM Channel 388 SATELLITE:

NOVEMBER

LIVE STATS: www.Arkansas.StatBroadcast.com

THE MATCHUP

ARKANSAS RAZORBACKS

UC DAVIS AGGIES

Head Coach: Jim Les (Bradley '86)

Overall: 0-2

Versus UC Davis

of the year.

Home Openers

Last Time Out

the Hardwood Showcase

Head Coach: Mike Anderson (Tulsa '82)

At Arkansas: 151-87 (8th Yr) • Overall: 351-185 (17th Yr)

At UC Davis: 109-117 (8th Yr) • Overall: 263-257 (17th Yr)

the Aggies, 68-59, on Nov. 29, 2008 in Fayetteville.



Ark has won its last 44 home openers

- **HOME OPENERS:** Arkansas is 85-10
- · Ark won its first 31 home openers
- Home Openers at Bud Walton: 25-0
- Anderson as HC in home openers: 16-0

UC DAVIS SERIES:

- Arkansas leads 1-0
- At home: Ark leads 1-0

LAST TIME T	HEY MET:
UC Davis	59
Arkansas	68
Nov. 20, 2008 -	Favetteville

FAYETTEVILLE, Ark. -- Michael Sanchez had a double-double and Arkansas held off a late UC Davis rally to claim a 68-59 victory.

Sanchez scored 12 points and grabbed 12 rebounds to lead four Arkansas players in double figures. Courtney Fortsor paced the Razorbacks with 16 points while Stefan Welsh added 14 and Michael Washington scored 11.

The Razorbacks led by larger margins in the first half as Fortson sparked a charge that turned a 6-point lead into a 13-point margin over a span of 3:31. Arkansas led 36-27 at the half.

UC Davis chipped away at the lead in the second half. The Aggies nailed back-toback 3-pointers with just over 16 minutes left, then got the deficit down to single digits at 44-37

Harden led the Aggies with 16 points and Mark Payne added 11.

HARDWOOD SHOWCASE

11/9 Montana St. at Indiana IU W, 80-35

11/18 UC Davis at UT Arlington

11/18 Indiana at Arkansas 11/20 UT Arlington at Indiana

11/21 Montana St. at Arkansas

11/23 UC Davis at Indiana 11/13 UT Arlington at Arkansas

OPENERS IN BUD WALTON ARENA

11/29/93	murray State	W, 93-61
11/30/94	Jackson State	W, 103-87
11/15/95	Northeast Louisiana	W, 75-67
11/22/96	Jackson State	W, 124-74
11/16/97	Northeastern Illinois	W, 114-56
11/15/98	Jackson State	W, 83-72
11/22/99	UT Arlington \	W, 102-95 (ot)
11/17/00	Tennessee State	W, 90-68
11/12/01	Maine	W, 64-47
11/22/02	Jackson State	W, 81-44
11/21/03	Nicholls State	W, 89-60
11/2704	Gardner-Webb	W, 79-63
11/18/05	Portland State	W, 107-69
11/10/06	Southeast Missouri S	St. W, 92-52
11/09/07	Wofford	W, 67-45
11/14/08	Southeastern La.	W, 91-87 (ot)
11/13/09	Alcorn State	W, 130-68
11/18/10	Grambling State	W, 75-52
11/11/12	USC Upstate	W, 83-63
11/09/12	Sam Houston State	W, 73-68
11/08/13	SIU Edwardsvile	W, 99-65
11/1/14	Alabama State	W, 97-79
11/13/15	Southern	W, 86-68
11/11/16	Ft. Wayne	W, 92-83
11/10/17	Samford	W, 95-65

0.4

ASST-TO

RATIO

0.5

/RESULTS 2018-19 SCHEDU

(all times Central)

OVERALL: 0-1	Home: 0-0	Road: 0-0	Neutral: 0-1
SEC: 0-0	Home: 0-0	Road: 0-0	

(0-1)

_	7		(- /		
9	Fri.	vs. Texas #	Ft. Bliss (El Paso, TX)	ESPN (OT)	L 71 73
12	Mon.	UC Davis +	Bud Walton Arena	SEC+	7:00 pm
18	Sun.	Indiana +	Bud Walton Arena	ESPN	2:30 pm
21	Wed.	Montana State +	Bud Walton Arena	SEC+	7:00 pm
23	Fri.	UT Arlington +	Bud Walton Arena	SEC+	7:00 pm

D	E():	MBER			
1	Sat.	FIU	Bud Walton Arena	SEC+	7:00 pm
5	Wed.	at Colorado State	Fort Collins, Colo.	CBS Sport Net	9:00 pm
8	Sat.	Western Kentucky	Bud Walton Arena	SEC	2:30 pm
15	Sat.	vs. UTSA!	North Little Rock	-	7:00 pm
19	Wed.	Georgia Tech	Bud Walton Arena	SEC	8:00 pm
22	Sat.	Texas State	Bud Walton Arena	SEC	1:00 pm
28	Fri.	Austin Peay	Bud Walton Arena	SEC+	7:00 pm

U	:111				
5	Sat.	at Texas A&M *	College Station, Texas	SEC	5:00 pm
9	Wed.	Florida *	Bud Walton Arena	SEC	7:30 pm
		LSU *	Bud Walton Arena	SEC	5:00 pm
		at Tennessee *	Knoxville, Tenn. ESPN/	ESPN2/ESPNU/SEC	6:00 pm
19	Sat.	at Ole Miss *	Oxford, Miss	SEC	Noon
23	Wed.	Missouri *	Bud Walton Arena	SEC	8:00 pm
26	Sat.	at Texas Tech %	Lubbock, Texas ES	SPN/ESPN2	5:00 pm
29	Tues.	Georgia *	Bud Walton Arena	ESPNU	6:00 pm

H	3 37	WARY			
2	Sat.	at LSU *	Baton Rouge, La.	SEC	5:00 pm
5	Tues.	Vanderbilt *	Bud Walton Aren	a SEC	8:00 pm
9	Sat.	at South Carolina *	Columbia, S.C.	SEC	2:30 pm
12	Tues.	at Missouri *	Columbia, Mo. E	SPN/ESPN2/ESPNU	8:00 pm
16	Sat.	Mississippi State *	Bud Walton Aren	a SEC	7:30 pm
20	Wed.	at Auburn *	Auburn, Ala.	SEC	7:30 pm
23	Sat.	Texas A&M *	Bud Walton Aren	a SEC	7:30 pm
26	Tues.	at Kentucky *	Lexington, Ky.	ESPN/ESPN2/SEC	8:00 pm
V	AR	CH			

ı	20	rues.	at Kelltucky	Lexiligion, Ny.	E34N/E34N5/3EC	8.00 pili		
	MARCH							
	2	Sat.	Ole Miss *	Bud Walton Arena	a SEC	Noon		
			at Vanderbilt *	Nashville, Tenn.	SEC	7:30 pm		
	9	Sat.	Alabama *	Bud Walton Arena	a SEC	5:00 pm		
	13-1	7	SEC Tournament ^	Nashville, Tenn.	SEC/ESPN	TBD		
	20-	23	NCAA 1st-2nd Rds	TBD	TBD	TBD		
	27-	31	NCAA Regionals	TBD	TBD	TBD		
ı	ADDII							

NCAA Final Four Minneapolis, Minn. CBS **TBD**

BOLD - Home Game

- # ESPN Armed Forces Classic (Fort Bliss) - Verizon Arena
- Bridgestone Arena
- * SEC Game
- + Hardwood Showcase
- % Big 12/SEC Challenge
- \$ U.S. Bank Stadium

.143 .862 29.0 6.5 /RazorbackMBB

COMPARING THE

8.0

ASSTS

5.0

BLKS

2.5

PER GM PER GM

6.0

STEALS

PER GM

5.5

46.0

OFF

RPG



73.0

OPP

.313

OPP

FG%

.512

-2.0

REB

MARGIN

-11.0







MIKE ANDERSON **HEAD COACH • TULSA '82**

CAREER NUMBERS

At Arkansas: 151-87 (8 Years)

2018-19

2017-18 23-12 (NCAA First Round) 2016-17 26-10 (NCAA Second Round)

2015-16 » 16-16

2014-15 » 27-9 (NCAA Third Round)

2013-14 22-12 (NIT Second Round)

2012-13 19-13 2011-12 18-14

At Missouri: 111-57 (5 Years)

2010-11 23-11 (NCAA Second Round) 2009-10 » 23-11 (NCAA Second Round)

2008-09 » 31-7 (NCAA Elite Eight)

2007-08 » 16-16

2006-07 » 18-12

At UAB: 89-41 (4 Years)

2005-06 » 24-7 (NCAA First Round) 2004-05 » 22-11 (NCAA Second Round)

2003-04 » 22-10 (NCAA Sweet 16, C-USA Co-Champs)

2002-03 » 21-13 (NIT Quarterfinals)

Overall Record

351-185 (17th Year)

• 17TH SEASON AS HEAD COACH OVERALL 25TH SEASON AT ARKANSAS OVERALL

• 8TH SEASON AS ARKANSAS HEAD COACH

IT'S A NUMBERS GAME

Postseason Tournaments
1 2 3 4 5 6 7 8 9 10 11

20-Win Seasons

1 2 3 4 5 6 7 8 9 10 11

NCAA Tournaments

123456789

30-Win Seasons

1

Losing Seasons



PERSONAL INFO

Born: Dec. 12, 1959

Hometown: Birmingham, Ala. Alma Mater: Tulsa (1982)

Wife: Marcheita

Children: Darcheita, Michael Jr., Yvonne

Date Named Head Coach at Arkansas: March 23, 2011

CONSISTENCY

Head coach Mike Anderson is one of just four current Division I coaches with 15-plus years of head coaching experience and zero losing seasons. He is the only coach to accomplish the feat at three different programs.

Coach	Schools	<u>Yrs</u>
Roy Williams	Kansas/UNC	30
Tom Izzo	Michigan State	23
Mark Few	Gonzaga	18
Mike Anderson	UAB/Missouri/Arkansas	16

Razorback Nation welcomed home one of its own on March 23, 2011, when Mike Anderson was named the 12th head men's basketball coach in Arkansas history. Charged with bringing back the winning tradition that was synonymous with the Razorback program throughout the '80s and '90s, Anderson has accomplished that and is in his eighth season at Arkansas – 17th as a head coach.

Anderson has brought Arkansas back national relevance by leading the Razorbacks to back-to-back NCAA Tournament berths and postseason appearances in four of the last five years. The Razorbacks have won 49 games over the last two years, rank among the top three in league wins over the last six seasons and the Hogs are one of just two teams in the SEC to finish with a .500 winning percentage or better in league play over the last six years. This success has helped Arkansas' last two recruiting classes rank among the nation's top 25, snagging seven of the top eight players in the state over the span.

During his first seven seasons at Arkansas, Anderson produced a 151-86 record and was the first head coach in program history to win 18 or more games in each of his first four years. Anderson has also re-established Bud Walton Arena as one of the toughest places to play and brought excitement back to the tradition-rich program. Since his return to Fayetteville, the Razorbacks own the sixth-most home victories in the country with 110 (national leader has 118).

The success on-and-off the court has translated into great fan support as Arkansas has ranked among the top 25 in national attendance each of the last seven years, including No. 10 in 2017-18. Also, in August of 2018, Anderson was honored by the Burlsworth Foundation for this contributions to the state.

» At least five Arkansas players have earned SEC Academic Honor Roll honors each of the last five years.

» Arkansas has had 18 current and former players graduate since May 2014, averaging nearly four graduates per year.

» During the last five years, men's basketball has earned 22 SEC All-Academic honors, including seven in 2015-16.



PLAY HARD ACT RIGHT

#FASTEST40

		<u> 20</u>	18	319	₩	<u> AZORBAC</u>	KS
No.	Name	Pos.	Yr.	Ht.	Wt.	Hometown	High School/Previous School
0	Desi Sills	G	Fr.	6-2	196	Jonesboro, Ark.	Jonesboro HS
1	Isaiah Joe	G	Fr.	6-5	167	Fort Smith, Ark.	Fort Smith Northside HS
2	Adrio Bailey	F	Jr.	6-6	222	Campti, La.	Lakeview HS
3	Khalil Garland	G	R-Fr.	6-5	198	Little Rock, Ark.	Parkview Magnet HS
4	Emeka Obukwelu	F	Jr.	6-8	222	Plano, Texas	West Plano HS / UT-Tyler
5	Jalen Harris	G	R-So.	6-2	166	Wilson, N.C. Wor	d of God Christian Acad. / New Mexico
10	Daniel Gafford	F	So.	6-11	233	El Dorado, Ark.	El Dorado HS
11	Keyshawn Embery-Simpson	G	Fr.	6-3	202	Midwest City, Okla.	IMG Academy (Fla.)
12	Ty Stevens	G	So.	6-2	180	Republic, Mo.	Republic HS
13	Mason Jones	G	So.	6-5	207	Desoto, Texas Trip	le A Academy / Connors State College
15	Jonathan Holmes	G	Jr.	5-10	190	Columbia, III.	Columbia HS
22	Gabe Osabuohien	F	So.	6-8	221	Toronto, Canada	Southwest Christian Academy (Ark.)
23	Ibrahim Ali	F	Fr.	6-10	244	Maumelle, Ark.	Maumelle HS
24	Ethan Henderson	F	Fr.	6-8	210	Little Rock, Ark.	Parkview Magnet HS
25	Jordan Phillips	G	Fr.	6-7	209	Fort Worth, Texas	Grace Preparatory Academy
35	Reggie Chaney	F	Fr.	6-8	222	Tulsa, Okla.	Findlay Prep (Nev.)

G	Fr.	6-5	167	Fort Smith, Ark.	Fort Smith Northside HS
F	Jr.	6-6	222	Campti, La.	Lakeview HS
G	R-Fr.	6-5	198	Little Rock, Ark.	Parkview Magnet HS
F	Jr.	6-8	222	Plano, Texas	West Plano HS / UT-Tyler
G	R-So.	6-2	166	Wilson, N.C. Word	of God Christian Acad. / New Mexico
F	So.	6-11	233	El Dorado, Ark.	El Dorado HS
G	Fr.	6-3	202	Midwest City, Okla.	IMG Academy (Fla.)
G	So.	6-2	180	Republic, Mo.	Republic HS
G	So.	6-5	207	Desoto, Texas Tripl	e A Academy / Connors State College
G	Jr.	5-10	190	Columbia, III.	Columbia HS
F	So.	6-8	221	Toronto, Canada	Southwest Christian Academy (Ark.)
F	Fr.	6-10	244	Maumelle, Ark.	Maumelle HS
F	Fr.	6-8	210	Little Rock, Ark.	Parkview Magnet HS
G	Fr.	6-7	209	Fort Worth, Texas	Grace Preparatory Academy
F	Fr.	6-8	222	Tulsa, Okla.	Findlay Prep (Nev.)
Mike Anderson			n	Tulsa 1982	8th year as Arkansas Head Coach
	Melvin	Watkir	IS	Charlotte, 1977	8th year at Arkansas
TJ Cleveland				Arkansas, 2002	8th year at Arkansas

Tulsa 1982	8th year as Arkansas Head Coach
Charlotte, 1977	8th year at Arkansas
Arkansas, 2002	8th year at Arkansas
Philander Smith Colleg	e 2003 9th year at Arkansas
Arkansas, 1990	8th year at Arkansas
Montevallo, 1982	8th year at Arkansas
Missouri, 2009	8th year at Arkansas
Arkansas, 2016	3rd year at Arkansas
Arkansas, 1980	36th year at Arkansas
Louisiana-Monroe, 1989	9 1st year at Arkansas
Arkansas, 2017	2nd year at Arkansas
Arkansas, 2018	1st year at Arkansas
	Charlotte, 1977 Arkansas, 2002 Philander Smith Colleg Arkansas, 1990 Montevallo, 1982 Missouri, 2009 Arkansas, 2016 Arkansas, 1980 Louisiana-Monroe, 1989 Arkansas, 2017

PRONUNCIATION GUIDE

ROSTER BY CLASS

Adrio Bailey

Jalen Harris

Daniel Gafford

Mason Jones

Gabe Osabuohien

Tv Stevens

Emeka Obukwelu

Jonathan Holmes

Seniors (0)

Juniors (4)

12

10

24

25

Sophomores (5)

Freshmen (8)

Desi Sills

Isaiah Joe

Ibrahim Ali

Khalil Garland

Ethan Henderson

Jordan Phillips

Reggie Chaney

Keyshawn Embery-Simpson

23 Ibrahim (Ibby)IB-ra-him (IB-ee)

Ali...... ALL-lee Adrio BaileyA-Dree-O Emeka.....Eh-MEHK-uh

Obukwelu Oh-Boo-KWEL-lu

Gabe Osabuohien oh-sah-BOY-en Desi Sills Dez-ee

Graduate Assistant: ROSTER BY STATE

Arkancae (6)

Head Coach:

Associate Head Coach:

Director of Basketball Operations:

Special Assistant to Head Coach:

Dir. of Student-Athlete Development:

Assistant Coach:

Assistant Coach:

Video Coordinator:

Graduate Assistant

Head Athletic Trainer:

Head Strength Coach:

Arkd	IIISdS (0)	
0	Desi Sills	Jonesboro
1	Isaiah Joe	Fort Smith
3	Khalil Garland	Little Rock
10	Daniel Gafford	El Dorado
23	Ibrahim Ali	Maumelle
24	Ethan Henderson	Little Rock
Cana	ada (1)	
22	Gabe Osabuohien	Toronto
Illino	ois (1)	
15	Jonathan Holmes	Columbia
Loui	siana (1)	
2	Adrio Bailey	Campti
Miss	ouri (1)	
12	Ty Stevens	Republic
Nort	th Carolina (1)	
5	Jalen Harris	Wilson

33 Reggie of	,
	6

Emeka Obukwelu

Mason Jones

Jordan Phillips

Reggie Chaney

Texas (2)

Oklahoma (2)

Ibrahim / #23

HOLMES

Jonathan / #15

13

25



Adrio / #2

Isaiah / #1

Keyshawn Embery-Simpson





Mason / #13



Emeka / #4

Plano

Desoto

Tulsa

Fort Worth

Midwest City











Junior

Junior

Junior

Sophomore

Sophomore

Sophomore

Sophomore

Freshman

Freshman

Freshman

Freshman

Freshman

Freshman

Freshman

Redshirt Freshman

Redshirt Sophomore

Fthan / #24





Daniel / #10



Jordan / #2

Khalil / #3





Ty / #12

- Corey Beck had a double-double (15 pts - 10 rebs). Player Quick Hits From the Opener

to give Arkansas a 34-33 lead at the break - Corliss Williamson had a game-high 23 points

- Daniel Gafford recorded his fourth career double-double with 20 points and 12 rebounds. The 12 board tied a carer high and marked the third time he has pulled down 12
- Jalen Harris played a team-high 39 minutes. He finished with 11 points, five rebounds, four assists, just two turnovers and a team-high three steals.
- Isaiah Joe drained five 3-pointers in his debut and scored 17 points
- Adrio Bailey was a solid game, making 4-of-5 shots for eight points with five rebounds, one assist, one blocked shot and one steal.
- Mason Jones scored 11 points and was second on the team with six rebounds.
- Reggie Chaney had five rebounds in 11 minutes.

Gafford Preseason All-SEC; Hogs Picked 10th

- Daniel Gafford was named to the SEC Men's Basketball Preseason All-Conference first team, as selected by a panel of both league and national media members.
- The Razorbacks, one of a league-record eight teams to play in the NCAA Tournament last season, were picked 10th in the preseason poll.
- The good news for Razorback fans is that Arkansas has exceeded the preseason polls in each of the last five years.

YEAR	PRESEASON	FINISH	Record • SEC
2013-14	8th	5th	22-12 •10-8
2014-15	3rd	2nd	27-9 · 13-8
2015-16	1th	t-8th	16-16 • 9-9
2016-17	5th	t-3rd	26-10 • 12-6
2017-18	6th	t-4th	23-12 • 10-8
2018-19	10th	??	

Arkansas Helps SEC Boast

- Heading into this season, the SEC boasts that (1) a record eight teams played in the NCAA Tournament last season, (2) the league held a 6-4 edge in the Big 12/SEC Challenge and (3) four teams have recruiting classes that ranked among the nation's top 25. Arkansas played its part in all accounts.
- (1) Arkansas reached the NCAA for the second straight year - the third time in the last four years - and played in the postseason for the fourth time in the last five years.
- (2) Arkansas defeated Oklahoma State, 66-65, in the 2018 Big 12/SEC Challenge.
- (3) Arkansas' incoming freshman class was ranked 25th in the nation by ESPN.com.

Lest We Forget

- Arkansas drained 39.6 percent of its 3-pointers to lead the SEC and rank 19th nationally last season.
- The Razorbacks also ranked second in the SEC in:
- assist-to-turnover ratio (1.31)
- overall field goal percentage (47.4)
- scoring offense (80.5 ppg)
- fewest turnovers per game (10.9).

Sustained Success, Elite SEC Company

The Razorbacks are one of two teams in the league to finish .500 or better in SEC play each of the last six years. For addition info, SEE CHART ON PAGE 6.

3-Point Exhibition

- The Razorbacks led the SEC in 3-point field goal percentage last season, draining 39.6 percent from long-range. By comparison, in the Razorbacks' two exhibitions and versus Texas, Arkansas has made 39.7 **percent** (29-of-73) of its 3-point shots.
- Isaiah Joe looks to be Arkansas' main threat this season. In two exhibition games and in the opener versus Texas, he made 15-of-25 (60 percent) from beyond the arc.

ZORBACK SPEED

#FASTEST40

CAREER HIGHS



0 • DESI SILLS G • Fr. • 6-2 • 196 • Jonesboro, Ark.

GP GS Min Avg FG FGA Pct

GP GS Min Avg FG FGA Pct

GP GS Min Avg FG FGA Pct

11 • KEYSHAWN EMBERY-SIMPSON

678 21.2

Rated #3 player in the state of Arkansas by 247Sports.com and ESPN while being a consensus top 50 pick among the nation's top point guards ... Named to the USA TODAY All-Arkansas first team ... A two-time, first team 6A All-State selection (2017 and 2018) ... Jonesboro HS won back-to-back 6A state titles. 3FG 3FGA Pct FT FTA Pct Off Def Tot Avg PF FO Ast TO BIK Sti

1 1.0

PTS: 3 vs Texas (11/09/18) REB: 1 vs. Texas (11/09/18)

STI:

BLK:

Hit 5, 3's ad scored 17 in debut vs Texas ... Led Arkansas in scoring in the two exhibitions ... Was the USA TODAY Arkansas Player of the Year as well as the Gatorade Player of the Year for Arkansas ... Led

Represents Arkansas on the SEC Men's Basketball Leadership Council ... LAST SEASON: Played in 31 games,

starting 16 ... Career-high 15 points, making 7-of-8 shot from the field, in a win over Samford ... Posted a

career-high seven rebounds versus Oklahoma ... Has four career double-figure scoring games

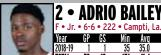
61

FT FTA Pct Off Def Tot Avg PF FO Ast TO BIK

CAREER HIGHS

PTS: 17 vs. Texas (11/09/18) **REB:** 2 vs. Texas (11/09/18) AST:

STL: BLK:



 ISAIAH JOE G • Fr. • 6-5 • 167 • Fort Smith, Ark Northside HS to consecutive 7A state titles. Year GP GS Min Avg FG FGA Pct 3FG 3FGA Pct FT FTA Pct Off Def Tot Avg PF FO Ast TO BIK Stl Pts Avg <u>2018-19 1 1 34 34.0</u> 6 10 .600 0 0 .000 2 2.0 4 0

.000 .481

0 0 .000

1 1000

1 .000

.219

0 .000

10 .200

5 .000

3FG 3FGA

CAREER HIGHS

PTS: 15 vs. Samford (11/10/17) REB: 7 (2x) - last vs Oklahoma (11/23/17) 3 vs. Fresno State (11/17/17) STL: 3 (3x) - last vs South Carolina (03/08/18)



79 142 .556 5 • JALEN HARRIS

• Jr. • 6-6 • 222 • Campti. La

Redshirted at Arkansas last season per NCAA transfer regulations ... At New Mexico in 2016-17, averaged 20.6 minutes and made 18 starts ... Scored a career-high 15 points against Nevada, finishing one rebound shy of a double-double ... Had a career-best eight assists against Utah State. FT FTA Pct Off Def Tot Avg PF FO Ast TO 3FG 3FGA Pct

On Wooden Award, Naismith Trophy and Kareem Abdul-Jabbar Award Watch Lists ... Preseason 1st team

All-SEC ... Consensus lottery pick in the 2019 Mock NBA Drafts ... Freshman All-SEC in 2018 ... Had 20 points

CAREER HIGHS

PTS: 15 vs. Nevada (01/07/17) REB: 9 vs. Nevada (01/07/17) AST: 8 vs. Utah State (01/04/17) STL: 3 (3x) - last vs. Texas (11/09/18) 1 (3x) - last at UNLV (02/01/17)

BLK: 5 vs. North Carolina (11/24/17)



10 • DANIEL GAFFORD

So. • 6-11 • 233 • Fl Dorado, Ark

and tied career high with 12 rebounds in opener vs Texas GP GS Min Avg FG FGA FT FTA Pct Off Def Tot Ava 000.00 2 10 12 12.0 79 150 229 6.4 89 170 .524 117

1 .000

CAREER HIGHS

PTS: 25 vs. Fresno State (11/17/17) REB: 12 (3x) - last vs. Texas (11/09/18) **AST:** 4 vs. Oral Roberts (12/19/17) STL: 3 vs. Ole Miss (01/20/18)



Played his senior year at IMG Acad. (Fla) ... Listed as a four-star recruit by 247Sports.com, Rivals.com and Future150.com ... 247 Sports.com also tabbed him the 22nd-best point guard in the nation ... As a junior at PTS. Midwest City HS, earned a spot on The Oklahoman's Super 5 and ranked as the No. 1 player in the state. REB: 2 vs. Texas (11/09/18) 3FG 3FGA Pct FT FTA Pct Off Gef Tot Avg PF FO Ast TO BIK Stl Pts AST: STI ·



2018-19 1 0 9 9.0

6 • Fr. • 6-3 • 202 • Midwest City, Okla.

Year GP GS Min Avg FG FGA

0 0

12 • TY STEVENS • So. • 6-2 • 180 • Republic, Mo.

Added to 2018-19 roster after walk-on tryouts ... Carries a 4.0 GPA ... Attended University of Arkansas in 2017-18 but was not a member of the team ... At Republic HS, tabbed first team All-COC Large Boys Basketball Team 3FG 3FGA Pct FT FTA Pct Off Def Tot Avg PF FO Ast TO BIK Stl Pts Avg

Played one season at Connors State College ... Averaged 15.5 points, 6.9 rebounds and 2.5 assists per

0 0 0 0 0 0 0 0 0 0 0 0 0

2.0

CAREER HIGHS

CAREER HIGHS

PTS: 0 --REB: 0 --AST: 0

STI: 0 --

BLK: 0 --

BLK:

13 • MASON JONES

6 • So. • 6-5 • 207 • Desoto, Texas

game ... Drained 72 3-pointers and sank 42.9 percent of his shots beyond the arc ... Finished in double figures in scoring 28 times, including nine 20-point games and two 30-point efforts GP GS Min Avg FG FGA Pct FT FTA Pct Off Def Tot Avg PF FO Ast TO BIK 3FG 3FGA Pct 1 1 37 37.0 3 10 .300 6 6.0 .333

2 .500

PTS: 11 vs. Texas (11/09/ RFR: 6 vs Texas (11/09/18) AST: 3 vs. Texas (11/09/18) BLK: 1 vs. Texas (11/09/18)



15 • JONATHAN HOLMES

G • Jr. • 5-10 • 190 • Columbia, III GP GS Min Ava

Fan favorite ... Last season saw action in 11 games and scored 15 points with three rebounds ... Hit his first collegiate 3-pointer versus Bucknell and added a trey versus Troy ... As a freshman, SEC First-Year Academic Honor Roll ... Played in six games as a walk-on. 3FG 3FGA FT FTA Pct Off Def Tot Avg

Pronounced oh-sah-BOY-en ... Last year, played in 20 games, averaging 1.1 points and 1.4 rebounds ... Tied

4 0.2

CAREER HIGHS

PTS: 3 (2x) - last vs. Oral Roberts (12/19/17) REB: 1 (4x) - last vs Vanderbilt (02/10/18) 1 vs. Samford (11/10/17) AST:

STI: 1 vs. Bucknell (11/12/17) BLK: 0 --



22 • GABE OSABUOHIEN

• So. • 6-8 • 221 • Toronto, Canada GP GS Min Avg FG FGA Pct

for the team lead in charges taken with eight out of Arkansas' 47 total 3FG 3FGA Pct FT FTA Pct Off Def Tot Avg PF FO Ast TO BIK Stl Pts Avg

> 31 23

3FG 3FGA PCt FT FTA PCt OFF Def Tot Avg PF FO Ast TO BIK Sti Pts 0 0 0 0 0 0 0 0 0 0 0 0 0 0

Off Def Tot Ava

CAREER HIGHS

6 vs. Texas A&M (02/13/18) REB: 4 vs. South Carolina (02/06/18)

AST: 4 vs. South Carolina (02/06/18) 1 (3x) - last vs. Texas A&M (02/13/18) 1 (4x) - last vs. Texas (11/09/18)



23 • IBRAHIM ALI

GP GS Min Avq FG FGA Pct Prefers to go by lbby (IB-ee) ... Full name is pronounced IB-ra-him All-Lee ... Was a three-star recruit according to Rivals.com ... Sat out 2017-18 season to work on his development.

Rated the top player in Arkansas by 247Sports.com, ESPN.com and Future150.com, which also tabbed him

the 30th-best power forward in the nation ... Named to the USA TODAY All-Arkansas first team ... Helped

TO BIK

CAREER HIGHS

PTS: 0 REB: 0 --

AST: 0 --

BIK:

STL: 0 --

BLK: 0 --

CAREER HIGHS PTS:

REB: 0 --AST: 0

BIK: 0



24 • ETHAN HENDERSON • Fr. • 6-8 • 210 • Little Rock, Ark

GP GS

Had meniscus repair surgery in the summer of 2018 ... Should start fully participating in practice toward 25 • JORDAN PHILLIPS the end of November ... Rated him the 11th-best prospect in Texas and the 37th-best shooting guard in the country by 247Sports.com ... Named an All-Star by the Texas Association of Basketball Coaches

FT FTA

Parkview HS win the 2018 and 2016 5A state championships

CAREER HIGHS PTS: 0

REB: 0 --AST: 0 --



35 • REGGIE CHANEY

GP GS Min Avg

• Fr. • 6-8 • 222 • Tulsa, Okla

247Sports Named to the USA TODAY All-Nevada second team ... As a senior, contributed 13.8 points, 7.3 rebounds and 1.3 steals and led his squad to a 32-5 mark. 3FG 3FGA Pct FT FTA Pct Off Def Tot Ava

Rated No. 3 overall prospect from the state of Texas and as the No. 29 power forward in the country by

3FG 3FGA Pct FT FTA Pct Off Def Tot Avg PF FO Ast TO BIK Stl Pts

0 0 0 0

BLK: 0 -

CAREER HIGHS

REB: 5 vs. Texas (11/09/18) AST:

1 vs. Texas (11/09/18) STL: BLK:







FG FGA Pct









2011-Present - Head Coach 151-87 (.634)

#FASTEST40

Gafford Has Great Summer Experience

- · University of Arkansas sophomore Daniel Gafford, one of the nation's premier big men, was invited to participate in the Nike Basketball Academy (Aug. 8-12) in Los Angeles.
- The annual developmental camp allowed Gafford and 24 other highly-touted college basketball players the opportunity to learn and train with current and past NBA superstars through a series of off-court workouts, drills, film sessions and 5-on-5 competition.
- · Among the NBA players present this summer were LeBron James and Kevin Durant.

Gafford on Both Ends of the Floor

- Daniel Gafford had 76 blocked shots and recorded 75 dunks last season.
- He ranked 22nd nationally and second in the SEC with his 76 rejections.
- He threw down a school-record 75 dunks, which was more than six SEC teams last season and just two dunks behind Missouri, which finished the season with 77. Prior to Gafford's arrival, Arkansas only had 46 dunks as a team for the
- Thanks to high-percentage dunks, Gafford shot 60.5 percent from the field, which would have ranked 14th nationally and tops in the SEC. However, he did not meet the NCAA minimum of making five shots per game (averaged 4.7).

Only Other Real Experience

- Senior Adrio Bailey is the only other returning player with significant experience. He played in 31 games and started 16. including each of the last four.
- Even though he made just 53 field goals, he was second on the team with 16 dunks and third on the squad with 23 blocked shots.

The Newcomers

• The Razorbacks signed eight incoming freshmen during the 2018 early signing period, ranking as the 24th-best class in the country by ESPN.

Percentages Not in Returners Favor

• With three returning players, the 10 newcomers will be counted on heavily to fill several roles.

	Returning	Lost
Scoring	576 / 20.4%	2243 / 79.6%
 3-Pointers Made 	2 / 0.1%	267 / 99.9%
• FT Made	108 / 20.0%	432 / 80.0%
Rebounding	327 / 27.1%	880 / 72.9%
Assists	49 / 9.8%	452 / 90.2%
Blocked Shots	97 / 59.5%	66 / 40.5%
Steals	38 / 17.4%	180 / 82.6%

Arkansas is Not Just Young, But Inexperienced Too

• Arkansas is not only one of the youngest teams in the nation, but also one of the most inexperienced.

TEAMS WITH NO SENIORS	MOST SCHOLARSHIP FR/SO	FEWEST UPPERCLASSMEN ON SCHOLARSHIP
ARKANSAS	12 - Duquesne	1 - ARKANSAS
Seattle	11 - ARKANSAS	1 - Duquesne
Mount St. Mary's Univ.		1 - Mount St. Mary's Univ.

Cal Northridge Duquesne North Florida Virginia

MOST NEWCOMERS FEWEST RETURNING SCHOLARSHIP PLAYERS

12 - FAU	2 - Duquesne
12 - Seattle	3 - ARKANSAS
11 - Missouri State	3 - Detroit Mercy
11 - Duquesne	3 - USF
10 - Belmont	3 - MTSU
10 - Mount St. Mary's Univ	3 - Missouri State
10 - New Mexico	3 - Mount Saint Mary's Univ.
9 - ARKANSAS	3 - FAU

9 - Pepperdine

9 - MTSU

Anderson's Teams Take Care of the Ball

• In each of the last six years, Arkansas basketball has ranked first or second in the SEC in assist-to-turnover ratio.

- SEC RANK IN ASSIST-TO-TURNOVER RATIO

· 2nd (1.31) 2017-18 · 2nd (1.17) 2016-17 • 1st (1.46) 2015-16 · 2nd (1.35) 2014-15 · 1st (15.3) 2013-14 · 2nd (14.8) 2012-13

· Also, in Anderson's first five years, Arkansas led the SEC in turnover margin. The Razorbacks' turnover margin last season was 3.1 (same as their league-leading ratio from 2015-16 season), but it was only good for third last season.

- SEC RANK IN TURNOVER MARGIN

• 1st (3.1) 2015-16 • 1st (3.8) 2014-15 • 1st (5.5) 2013-14 • 1st (5.9) 2012-13

• 1st (3.3) 2011-12

THE GAFFORD FILE

2019 WOODEN AWARD WATCH LIST

• One of 50 candidates. The John R. Wooden Award® presented by Wendy's®. Chosen by a preseason poll of national college basketball experts, the list is comprised of 50 student-athletes who are the early front-runners for the most prestigious honors in college basketball, the Wooden Award All American Team[™] and Most Outstanding Player Award.

2019 CITIZEN NAISMITH TROPHY WATCH LIST

• One of 50 candidates as named by the Atlanta Tipoff Club for the 2019 Citizen Naismith Trophy Men's Player of the Year honor. A list of the mid-season 30 team will be released on Feb. 13, 2019.

2019 KAREEM ABDUL-JABBAR WATCH LIST

· One of 21 candidates as named by the Naismith Memorial Basketball Hall of Fame. The award recognizes the top centers in men's college basketball

2018-19 PRESEASON FIRST TEAM ALL-SEC

Media and Coaches

2017-18 SEC ALL-FRESHMAN TEAM


• Was 3x SEC Freshman of the Week

THE 2019 NBA MOCK DRAFTS

- Is projected to be a NBA Lottery pick in the 2019 draft, including (as of Oct. 20, 2018):
- 7th by NBC Sports
- 8th by Sports Illustrated
- 8th by CBS Sports
- 8th by BustingBrackets.com
- 9th by Forbes
- 10th by ESPN
- 10th by NBADraft.net
- 11th by Draftsite.com
- 13th by BleacherReport.com
- 14th by SBNation.com

HOW HE SPENT HIS SUMMER

- · Invited to participate in the Nike Basketball Academy (Aug. 8-12) in Los Angeles. The annual developmental camp allowed Gafford and 24 other highly-touted college basketball players the opportunity to learn and train with current and past NBA superstars through a series of off-court workouts, drills, film sessions and 5-on-5 competition.
- Among the NBA players present this summer were LeBron James and Kevin Durant.





SCELLANEOUS STATS •

	MISC	-1-1-/4/1	IEUUS 3	IAIS
Double-F	iaure Sc	orina G	ames	
Player	16-17	17-18	18-19	Career
Gafford	NA	22	1	23
Bailey	1	3	i	5
Joe	NA	ŇĂ	i	ĭ
Jones	NA	NA	i	i
0000			•	•
20-Point	Scorina	Games	5	
Player	16-17		18-19	Career
Gafford	NA	2	1	3
30-Point	Scoring	Games	5	
<u>Player</u>	16-17	17-18	18-19	Career
3 . Th	_Da!-4-	i	Came	
3 + Three				0
<u>Player</u>	16-17		18-19	<u>Career</u>
Joe	NA	NA	1	1
5 + Three	Pointe	rs in a	Game	
Player				Career
Joe	NA	NA	1	1
			•	·
Double F	igure Re	boundi	ng Games	
Player	16-17	17-18		Career
Gafford	NA	4	1	5
Double-D				
Player		17-18	18-19	<u>Career</u>
Gafford	NA	3	1	4
F . A ! .				
5 + Assis			10.10	Caraar
<u>Player</u>	10-17	17-18	18-19	Career
3 + Steal	s in a Ga	ıme		
Player	16-17	17-18	18-19	Career
Bailey		1	1	2
Gafford	NA	i		1
Jones	NA	ΝA	1	i
3 + Blocks in a Game				
Player	16-17	17-18	18-19	Career
Gafford	NA	13		13
Bailey	0	1		1

Slam Dunk

- · Arkansas had four dunks in the season opener versus Texas three by Daniel Gafford and one by Adrio Bailey.
- Arkansas' 124 dunks in 2017-18 (3.5 per game) were the most of the Mike Anderson era. The only other Arkansas team to reach 100 dunks in a season was the 2014-15 team who totaled exactly 100 dunks.
- Arkansas' 12 dunks against Samford are the most rim-rockers of the Mike Anderson era in a single game with the previous high of eight coming against Mississippi State on Jan. 23, 2013.
- The Razorbacks tallied just 46 dunks in 2016-17 season in 36 games.

No Place Like Home, Especially SEC Saturdays

- In the seven years of the Mike Anderson era, Arkansas has 110 home wins, which ties for sixth-most in the NCAA over the span (the national leader has 118).
- For the second straight year, Arkansas will play five Saturday games in Bud Walton Arena, including each of the Razorbacks' last four home games of the regular season. Arkansas is an impressive 25-5 in Saturday SEC home games under eighth-year head coach Mike Anderson, including a streak of nine consecutive wins.

Familiar Foe in the Big 12/SEC Challenge

- The SEC announced the 10 matchups for the annual Big 12/SEC Challenge which will take place Jan. 26. Arkansas will travel to Texas Tech, which reached the Elite 8 last season before falling to eventual national champion, Villanova.
- \cdot In the 78 previous meetings with the Red Raiders, Arkansas and Texas Tech are all square with each team winning 39
- The last time the teams met, which was in the 2016 edition of the Big 12/SEC Challenge, the Razorbacks won, 75-68, in overtime. Arkansas has won five of the last six in the series with TTU and 11 of the last 15.
- Arkansas will be playing in its fifth consecutive Big 12/SEC Challenge. The Razorbacks are 2-2 in the Big 12/SEC Challenge with wins over Texas Tech (2016) and Oklahoma State (2018). Arkansas lost at lowa State (2015) and at Oklahoma State (2017).

Other Non-Conference Opponents

- Arkansas owns a 113-74 record versus its 2018-19 non-conference opponents.
- of those combined 187 previous meetings, Arkansas and Texas have met 154 times with the Hogs owning an 87-67 advantage in the series.
- · Arkansas will be facing Montana State and FIU for the first time.
- Arkansas is a combined 18-0 versus UT Arlington (7-0), UTSA (5-0), Texas State (3-0) and Austin Peay (3-0).

Rare Trips for ACC & Big 10 to Bud Walton

- This year will mark just the 10th and 11th time a member of the ACC and/or Big 10 have come to Fayetteville to face the Razorbacks.
- An ACC team (Georgia Tech) is coming to Fayetteville for just the seventh time and first time since Nov. 19, 2014 when Arkansas defeated Wake Forest, 83-53. Arkansas is 4-2 versus ACC members in games played in Favetteville and 2-1 versus ACC members in games played in Bud Walton Arena. Overall, Arkansas has played a member of the ACC 39 previous times (Arkansas trails in such games 15-24) with 25 of those encounters coming at neutral sites (Arkansas trails 10-15).
- A Big 10 team (Indiana) is coming to Favetteville for just the fourth time. Arkansas is 3-0 versus a member of the Big 10 at home and 2-0 in Bud Walton Arena, including a 95-79 victory over 14th-ranked Minnesota last season. (Then #20 Michigan is the only other Big 10 member to come to Bud Walton Arena with the Hogs winning 66-64 on Jan. 21, 2012.) Overall, Arkansas has faced a member of the Big 10 34 times and trail in those games, 14-20. Over the 34 previous meeting with a Big 10 member, 24 have been at neutral sites (Arkansas trails 11-13).

Half Leads to Whole

During the Mike Anderson era, Arkansas is 125-7 in games it leads at the half, including 40 consecutive victories.

MOST SEC WINS IN THE									
LAST 2 YEA	RS	LAST 3 YEA	RS	LAST 4 YEA	RS	LAST 5 YEA	RS	LAST 6 YEA	RS
2017-18		2016-18		2015-18		2014-18		2013-18	
1. Kentucky	26	1. Kentucky	39	1. Kentucky	57	1. Kentucky	69	1. Kentucky	81
2. Florida	25	2. Florida	34	2. ARKANSAS	44	2. Florida	60	2. Florida	74
3. ARKANSAS	22	3. ARKANSAS	31	3. Florida	42	3. ARKANSAS	54	3. ARKANSAS	64
4. Tennessee	21	4. South Carolina	30	4. Texas A&M	41	4. Texas A&M	49	4. Georgia	58
5. Auburn	20	Texas A&M	30	5. Georgia	37	Georgia	49	5. Ole Miss	57
6. South Carolina	19	6. Tennessee	27	6. South Carolina	36	6. Ole Miss	45	6. Texas A&M	56
7. Alabama	18	Vanderbilt	27	Vanderbilt	36	Tennessee	45	Tennessee	56
8. Texas A&M	17	8. Alabama	26	Ole Miss	36	8. Vanderbilt	43	8. Alabama	53
9. Georgia	16	Georgia	26	9. Tennessee	34	9. South Carolina	41	9. Vanderbilt	51
Vanderbilt	16	10. Auburn	25	Alabama	34	Alabama	41	10. LSU	50
11. Ole Miss	15	Ole Miss	25	11. LSU	32	LSU	41	11. South Carolina	45
Miss. State	15	12. Miss. State	22	12. Auburn	29	12. Auburn	35	12. Auburn	38
13. Missouri	12	13. LSU	21	13. Miss. State	28	13. Miss. State	31	Missouri	38
14. LSU	10	14. Missouri	15	14. Missouri	18	14. Missouri	27	14. Miss. State	35

Anderson Honored by Brandon Burlsworth Foundation

ABOUT ARKANSA

- · This past August, University of Arkansas head basketball coach Mike Anderson was honored at the annual Brandon Burlsworth Foundation Legends Dinner. Anderson is the ninth Legend the Burlsworth Foundation has honored,
- "The Legends Dinner recognizes a person each year who has made great contributions to our state," said Marty Burlsworth, Chairman/CEO and Founder of the Brandon Burlsworth Foundation. "Coach Anderson has a long history with the University and the state of Arkansas, so it was an easy choice for our board of directors to honor him in this way."
- · Anderson is one of four Division I coaches with 15-plus years of head coaching experience and has never experienced a losing season while being the only coach to accomplish the feat at three different programs. In his first 16 years of being a head coach, Anderson has led his teams to 11 postseason berths, including nine NCAA Tournament appearances, and posted 11, 20-win seasons.
- · While his on-court success is evident, Coach Anderson is equally a champion in the community. He created his own Mike Anderson Foundation, which provides funding for programs focused on preventative health care education and assists organizations that offer nutritional support for children. Anderson is active with the Yvonne Richardson Center and Samaritan's Feet. Also, each year at the annual Red-White Game, fans get in free with a canned food item, which helps support the Northwest Arkansas Food Bank. In fact, Anderson has done similar food drives as the head coach at Missouri and UAB as well as assist with Special Olympics at all three stops.



MIKE ANDERSON RECORD BREAKDOWN

Conference Games:155-111 at Arkansas:......70-54

Home:.....101-32, 47-15 at Arkansas

Away:.....54-79, 23-39 at Arkansas

Scoring Below 50 Points:0-4

. 0-0, 0-0 at Arkansas

....0-4. 0-2 at Arkansas

at Arkansas:.....

Home:....

Awav:...

Home:	238-40
Away:	63-104
Neutral:	50-41
At Arkansa	s: 151-87 (.634)
Home:	110-17
Away:	24-50
Neutral:	17-20
Against Rai	nked Teams:29-55
at Arkansas:	13-21
Home:	18-14, 10-5 at Arkansas
Away:	4-27, 2-9 at Arkansas
Neutral:	6-14, 0-7 at Arkansas
One-Posses	ssion Games:46-38
	22-16
	22-8, 12-3 at Arkansas
	15-21, 6-8 at Arkansas
Neutral:	8-9, 3-5 at Arkansas

Decided by 5 Pts / Less:.. 68-60

In Overtime Games:..... 12-12

Home:......9-1, 6-1 at Arkansas

Away:......3-8, 2-4 at Arkansas

Neutral:.....0-3. 0-2 at Arkansas

.32-14. 18-4 at Arkansas

...... 10-13. 4-5 at Arkansas

at Arkansas:.....

at Arkansas:....

Home.

Neutral:

Awav.

Overall: 351-185 (.655)

0-0, 0-0 at Arkansas
-59 Points: 5-27
3-13
2-6, 2-2 at Arkansas
1-16, 0-10 at Arkansas
2-5, 1-1 at Arkansas
-69 Points:43-69
17-36
21-13, 11-4 at Arkansas
15-38, 4-21 at Arkansas
7-18, 2-11 at Arkansas
79 Points:93-58
41-25
54-14, 24-6 at Arkansas
26-29, 12-12 at Arkansas
13-15, 5-7 at Arkansas
-89 Points:120-24
45-10
86-7, 36-5 at Arkansas
15-14, 4-4 at Arkansas

Neutral:.....19-3, 5-1 at Arkansas

Scoring 90-	99 Points:65-1
	33-0
Home:	59-0, 30-0 at Arkansas
Away:	3-1, 1-0 at Arkansas
Neutral:	3-0, 2-0 at Arkansas

Scoring 100	or More Points:23-
at Arkansas:	10-0
Home:	17-0, 8-0 at Arkansas
Away:	1-1, 1-0 at Arkansas
Neutral:	5-0. 1-0 at Arkansas

ABOUT ARKANSAS	_
Location	Fayetteville, Ark.
Enrollment	27,558
Founded	1871
Colors	Cardinal (PMS 201) and White
Nickname	Razorbacks
Conference	Southeastern (SEC)
Arena (Capacity)	Bud Walton Arena (19,200)

Dr. Donald R. Bobbitt
Dr. Joseph E. Steinmetz
Hunter Yurachek
Gerald Jordan

COMMUNICATIONS
Basketball SID Mike Cawood
Emailtmcawood@uark.edu
Cell Phone
Office Phone479-575-3114
Office Fax479-575-748
Athletic Website ArkansasRazorbacks.com
Arkansas Ticket Office479-575-515
HISTORY
First Year1923-24
Seasons96th
Overall Conference Championships 24 (2 SEC, 22 SWC)
SEC Overall Championships2 (1992, 1994)
SEC Division Championships 4 (1992, 1993, 1994, 1995)
SEC Tournament Championships1 (2000)
NCAA Tournament Appearances33*
National Championships1 (1994)
National Runner-Up1 (1995)
NCAA Final Fours6 (1941, 1945, 1978, 1990, 1994, 1995)
NCAA Elite Eight10
NCAA Sweet 16

* - Arkansas received a bid in 1944 but was unable to participate due to a car accident. Total number of bids is 33 and total number of appearances is 32.

NIT Record (App.)5-4 (3)

Mike'd Up Radio Show

- Featuring Mike Anderson and Chuck Barrett
- Live 7-8 pm at Sassy's BBQ
- · First six shows at Sassy's BBQ and Grille Steamboat Drive off Wedington Reservations, call 479-435-6996
- Monday, Nov. 5
- Monday, Nov. 19
- Monday, Nov. 26
- Monday, Dec. 3
- Monday, Dec. 10
- Monday, Dec. 17
- Last six shows at Sassy's Red House College Avenue

Reservations, call 479-856-6966

- Monday, Jan. 7
- Monday, Jan. 21
- Monday, Jan. 28
- Monday, Feb. 4
- Monday, Feb. 18
- Monday, Mar. 4



• 2018-19 RECORD BREAKDOWN •

RECORD BREAKDOWN	
At Home (Bud Walton Arena)	0-0
On The Road	0-0
Neutral	0-1
White Uniforms	0-0
Cardinal Uniforms	0-0
Anthracite Uniforms	0-0
Special Edition Armed Forces Classic Uniforms	2-2

LEADS AND DEFICITS

LEADS AND DELICITS	
Leading at the half, home	0-0
Leading at the half, road/neutral	0-0
Tied at the half, home	0-0
Tied at the half, road/neutral	0-0
Trailing at the half, home	0-0
Trailing at the half, road/neutral	0-1
Games decided by 5 points or fewer	0-1
Games decided by 10 points or fewer	0-1
Leading with 5:00 left in regulation	0-1
Leading with 2:00 left in regulation	0-1
Overtime games	0-1

OFFENSE

Scoring less than 70 points	0-0
Scoring 70-79 points	0-1
Scoring 80-89 points	0-0
Scoring 90-99 points	0-0
Scoring 100+ points	0-0
2 Players Or Less in Double Figures	0-0
3 Players in Double Figures	0-0
4 Players in Double Figures	0-1
5 Players in Double Figures	0-0
6 Players in Double Figures	0-0
7 Players in Double Figures	0-0
1 Player Scores 20 Points	0-1
2 Players Score 20 Points	0-0
When shooting 50 percent or higher	0-0
When shooting less than 50 percent	0-1

REBOUNDING/TURNOVERS

wnen out-repounding opponent	0-0
When out-rebounded	0-1
When rebounds are even	0-0
When grabbing 10+ offensive reb	0-1
When forcing 15+ turnovers	0-0
When committing less than 15 turnovers	0-0
When committing 15+ turnovers	4-0

When Top Scorer Is (Includes Ties)

Daniel Gafford	4-2
----------------	-----

When Top Rebounder Is (Includes Ties)

Daniel Gafford	14-6
Adrio Bailey	1-0

Months

MOULTIS	
In November	0-1
In December	0-0
In January	0-0
In February	0-0
In March	0-0

NKPALACE

DUNKS BY PLAYER CAREER 18-19 **Daniel Gafford** 78 3 Adrio Bailey 22 Gabe Osabuohien 3 TOTALS 103

MOST DUNKS IN A HALF 2018-19

2	1st	Texas (11/09/18)
2	2nd	Texas (11/09/18)

RECORD BY DUNKS 2018-19

0-0
0-1
0-0
0-0
0-0

4 DUNKS IN 1 GAME



• DUNKS IN A GAME • (ANDERSON ERA)

Dunks	Opponent	Year
12	Samford	2017-18
8	Auburn	2017-18
8	Mississippi State	2012-13
7	Troy	2017-18
7	Fresno State	2017-18
7	Minnesota	2012-13
7	Alabama A&M	2012-13
7	Northwestern State	2015-16
7	Northwestern State	2014-15
7	Vanderhilt	2014-15



12/30/17 - 33 by Daryl Macon vs. Tennessee

11/13/09 - 51 by Rotnei Clarke vs. Alcorn State

01/11/92 - 43 by Todd Day vs. LSU

• THE LAST TIME •

POINTS »

• Scored 100+:

• Scored 100+ in an SEC game:

• Scored fewer than 50:

Overtime Games »

• Played in an OT game:

• Played in a 20T game:

• Played in a 30T game:

12/19/17 - 104 vs. Oral Roberts 02/10/15 - 101 vs. Auburn

02/09/16 - 46 at Mississippi State

11/09/18 vs Texas, L, 73-71 (OT)

01/23/18 at Georgia, W, 80-77 (2 0T)

02/09/80 vs. Houston, L, 90-84 (3 0T)

Double-Doubles »

• Scored 30-39 points in a game:

• Scored 50+ points in a game:

• Scored 40-49 points in a game:

Points »

• Points/Rebounds: 11/09/18 vs. Texas

- 20 pts and 12 rebs by Daniel Gafford

• Points/Assists: 02/17/16 vs. Auburn

- 12 pts and 10 asts by Jabril Durham

Versus Top-25 opponents »

• Beat an AP Top 25 team: 03/09/18 vs. No. 23 Florida. W. 80-72 • Beat an AP Top 20 team: 02/27/18 vs. No. 14 Auburn. W. 91-82 • Beat an AP Top 15 team: 02/27/18 vs. No. 14 Auburn, W, 91-82 • Beat an AP Top 10 team: 01/27/16 vs. No. 5 Texas A&M, W, 74-71

• Beat an AP Top 5 team: 01/27/16 vs. No. 5 Texas A&M, W, 74-71

Versus Top-25 opponents on the road »

• Beat an AP Top 25 team on road: 02/15/17 at No. 21 South Carolina, W. 83-76 • Beat an AP Top 5 team on road: 02/09/94 at No. 4 Kentucky, W. 90-82

Double-Doubles »

• Two players in same game: 03/09/18 vs. Florida

- Daniel Gafford (16 pts, 12 rebs) and Jaylen Barford (27 pts, 10 rebs)

3-Point Shooting »

11/09/18 - 13 vs. Texas • 10+ 3FGM in a game: • 15+ 3FGM in a game: 01/09/16 - 16 vs. Mississippi State

At the Charity Stripe »

• Attempted 30+ FT in a game: 02/27/18 - 30 vs. Auburn • MADE 20+ FTM in a game: 02/06/18 - 23 (of 29) vs. South Carolina • MADE 25+ FTM in a game: 01/20/18 - 28 (of 35) vs. Ole Miss

ASSISTS »

• Had 20+ assists: 12/19/17 - 27 vs. Oral Roberts • Had 20+ assists in back-to-back games: 12/05/17 (22 vs. Colorado State) 12/09/17 (23 vs. Minnesota) • Had 25+ assists: 12/19/17 - 27 vs. Oral Roberts

- Daryl Macon - 6 and Anton Beard - 5

• Had 2 players with 5+ assists:

• Had 3 players with 5+ assists: 11/10/17 vs. Samford

- Daryl Macon - 8, Jaylen Barford & Anton Beard - 6

Rebounds »

• Had 15+ rebounds in a game: 03/07/15 - 15 by Bobby Portis vs. LSU • Had 20+ rebounds in a game: 11/21/97 - 23 by Nick Davis vs. Jackson State

Three-Point Shooting »

• 5+ 3FGM in a game: 02/06/18 - 5 (9 att) by Jaylen Barford vs. South Carolina

AT THE CHARITY STRIPE »

• 10+ FTA in a game: 03/09/18 - 10 by Daryl Macon vs. Florida • 10+ FTM in a game: 02/06/18 - 12 (of 13) by Daryl Macon vs. South Carolina

Assists »

• 5+ assists in a game: 03/08/18 vs. South Carolina (Beard - 5) • Consecutive 5+ assists games: 02/27/18 vs. Auburn (Macon - 6) 03/03/18 at Missouri (Macon - 6)

01/12/18 by Daryl Macon vs. Missouri (8)

• Three straight 5+ assists games: 01/17/18 by Daryl Macon at Florida (5)

01/20/18 by Daryl Macon vs. Ole Miss (6)

03/05/16 - 11 by Jabril Durham vs. South Carolina • 10+ assists in a game: • Consecutive 10+ assists games: 01/16/10 - by Courtney Fortson vs. Alabama (10) 01/21/10 - by Courtney Fortson vs. Florida (11)

Blocks »

• Had 3+ blocks in a game: 03/08/18 - 4 by Daniel Gafford vs. South Carolina • Had 5+ blocks in a game: 02/27/18 - 7 by Daniel Gafford vs. Auburn

Steals »

• Had 5+ steals in a game: 12/19/17 - 5 by Jaylen Barford vs. Oral Roberts • Had consecutive 5+ steal games: 01/01/06 - by Ronnie Brewer vs. W. Illinois (5) 01/07/06 - by Ronnie Brewer vs. Miss. State (5)

RAZORBACK/IMG SPORTS NETWORK RADIO AFFILIATES

02/27/18 vs. Auburn

Batesville (Games) KW0Z-FM 103.3 Fayetteville KUOA-AM 1290 KENA-FM 104.1 Mena **KBTA-AM 1340** KU0A-FM 95.3 Mena / Hot Springs KTTG-FM 96.3 Batesville (Coaches Show) Fayetteville Camden (Games) **KAMD-FM 97.1** Fayetteville KBVA-FM HD3 106.5 Monett, Mo. KKBL-FM 95.9 KCXY-FM 95.3 KGPQ-FM 99.9 Camden (Coaches Show) Forrest City **KBFC-FM 93.5** Monticello Crossett KAGH-AM 800 Fort Smith **KERX-FM 95.3** Morrilton KCON-FM 99.3 Crossett KAGH-FM 104.9 KHGZ-AM 670 Mountain Home **KOMT-FM 93.5** Glenwood **KDQN-FM 92.1** KHGZ-FM 98.9 KDYN-AM 1540 De Queen Glenwood Ozark Hot Springs/Mena DeWitt **KDEW-FM 97.3** KTG FM 96.3 **KDYN-FM 96.7** Ozark KAGL-FM 93.3 KEGI-FM 100.5 KRZS-FM 99.1 El Dorado Jonesboro Searcy KQSM-FM 92.1 Fayetteville Little Rock KABZ-FM 103.7 Texarkana, Texas KKTK-AM 1400 **KWYN-FM 92.5** Fayetteville (Games) **KYNG-AM 1500** Magnolia KZHE-FM 100.5 Wynne KBCN-FM 104.3 Fayetteville **KAKS-FM 99.5** Marshall

#FASTEST40

2018-19 SEC STANDINGS										
THROUGH SAT – NOV 11										
	SEC	PCT.	HOME	AWAY	OVERAL	L PCT.	HOME	ROAD	NEUTRAL	STRK
Alabama	0-0	.000	0-0	0-0	1-0	1.000	1-0	0-0	0-0	W1
Auburn	0-0	.000	0-0	0-0	2-0	1.000	2-0	0-0	0-0	W2
Georgia	0-0	.000	0-0	0-0	1-0	1.000	1-0	0-0	0-0	W1
LSU	0-0	.000	0-0	0-0	2-0	1.000	2-0	0-0	0-0	W2
Ole Miss	0-0	.000	0-0	0-0	1-0	1.000	1-0	0-0	0-0	W1
Mississippi State	0-0	.000	0-0	0-0	1-0	1.000	1-0	0-0	0-0	W1
Tennessee	0-0	.000	0-0	0-0	2-0	1.000	2-0	0-0	0-0	W2
Vanderbilt	0-0	.000	0-0	0-0	1-0	1.000	1-0	0-0	0-0	W1
Florida	0-0	.000	0-0	0-0	1-1	.500	1-0	0-1	0-0	W1
Kentucky	0-0	.000	0-0	0-0	1-1	.500	1-0	0-0	0-1	W1
Missouri	0-0	.000	0-0	0-0	1-1	.500	1-0	0-1	0-0	L1
South Carolina	0-0	.000	0-0	0-0	1-1	.500	1-1	0-0	0-0	L1
Texas A&M	0-0	.000	0-0	0-0	1-1	.500	1-1	0-0	0-0	L1
Arkansas	0-0	.000	0-0	0-0	0-1	.000	0-0	0-0	0-1	L1

	AP		
1	Kansas (37)	0-0	1,581
2	Kentucky (19)	0-0	1,529
3	Gonzaga (1)	0-0	1,461
4	Duke (4)	0-0	1,452
5	Virginia (2)	0-0	1,286
6	Tennessee (1)	0-0	1,268
7	Nevada	0-0	1,230
8	North Carolina	0-0	1,221
9	Villanova (1)	0-0	1,085
10	Michigan State	0-0	1,024
11	Auburn	0-0	974
12	Kansas State	0-0	922
13	West Virginia	0-0	678
14	Oregon	0-0	638
15	Virginia Tech	0-0	630
16	Syracuse	0-0	620
17	Florida State	0-0	530
18	Mississippi State	0-0	451
19	Michigan	0-0	437
20	TCU	0-0	311
21	UCLA	0-0	297
22	Clemson	0-0	268
23	LSU	0-0	187
24	Purdue	0-0	170
25	Washington	0-0	165

71, Nebraska 35, Maryland 28, Wisconsin 24, Notre Dame 22, Cincinnati 21, Alabama 15, UCF 15, Buffalo 14, Arizona 14, Louisville 11, Miami 10, San Diego St 9, USC 6, Butler 6, Texas Tech 6, Texas 5, Arizona St 3, St. John's 3, Providence 2, Xavier 1, Vanderbilt. 2, Missouri 1, NC State 1, Marshall 1, Davidson 1

1	Kansas (14)	0-0	771
2	Kentucky (12)	0-0	761
3	Duke (4)	0-0	743
4	Gonzaga (1)	0-0	699
5	Virginia (1)	0-0	656
6	Tennessee	0-0	613
7	North Carolina	0-0	610
8	Villanova	0-0	543
9	Nevada	0-0	521
10	Michigan State	0-0	486
11	Kansas State	0-0	469
12	Auburn	0-0	432
13	West Virginia	0-0	343
14	Syracuse	0-0	297
15	Florida State	0-0	287
16	Oregon	0-0	280
17	Virginia Tech	0-0	272
18	Michigan	0-0	265
19	Mississippi State	0-0	213
20	UCLA	0-0	202
21	TCU	0-0	153
22	Purdue	0-0	107
23	Clemson	0-0	106
24	Washington	0-0	75
25	Nebraska	0-0	67

USA TODAY COACHES

Receiving Votes: Loyola (Chi) 162, Receiving Votes: LSU 65, Loyola Marquette 124, Indiana 98, Florida (Chi) 61, Florida 52, Indiana 34, Marquette 34, NC State 30, Cincinnati 30, **Alabama 28**, Maryland 26, Louis- FINAL ville 10, Providence 10, Buffalo 7, USC 6, Arizona 5, Butler 5, UCF 5, Wisconsin 4, Notre Dame 4, **Texas 4, Mis-** Poll... souri 3, Baylor 2, Miami 2, St. John's Top 25: #22

ARKANSAS IN THE
DVNKINGS

RA	NK	INGS	
WEEK	AP	COACH	RPI
Preseason			NA
Nov. 12			
Nov. 19			
Nov. 26			
Dec. 3			
Dec. 10			
Dec. 17			
Dec. 24			
Dec. 31			
Jan. 7			
Jan. 14			
Jan. 21			
Jan. 28			
Feb. 4			
Feb. 1			
Feb. 18			
Feb. 25			
Mar. 4			
Mar. 11			
L			

The last time Arkansas was ranked in the AP

01/01/18 Top 15: #15 11/14/00 Top 10: #6 1995 Final Poll Top 5: #5 03/07/95 #1

Sunday, November 11	Television SEC Network	4:00 n m
Hartford at Mississippi St. Appalachian St. at Alabama	SEC Network	4:00 p.m. 6:00 p.m.
Vanderbilt at Southern California	Pac 12 Networks	8:00 p.m.
Monday, November 12 UC DAVIS AT ARKANSAS	Television SECN+	7:00 PM
Tuesday, November 13	Television	<u>CT</u>
Georgia at Temple	ESPN3	6:00 p.m.
Memphis at LSU	SEC Network	6:00 p.m.
Norfolk St. at South Carolina	SECN+	6:00 p.m.
Georgia Tech at Tennessee	ESPN2	8:00 p.m.
Wednesday, November 14	Television	СТ
LaSalle at Florida	SECN+	6:00 p.m.
Mississippi College at Auburn	SECN+	7:00 p.m.
North Dakota at Kentucky	SEC Network	8:00 p.m.
Thursday, November 15	Television	СТ
Alabama vs. Northeastern (Charleston, SC)) ESPNU	1:00 p.m.
Texas A&M at Gonzaga	ESPN2	10:30 p.m.
Friday, November 16	Television	СТ
Missouri vs. Kennesaw (St. Thomas, USVI)		2:00 p.m.
Sam Houston St. at Georgia	SECN+	6:00 p.m.
Louisiana Tech at LSU	SECN+	7:00 p.m.
Ole Miss at Butler	FS2	7:00 p.m.
Alcorn St. at Vanderbilt	SECN+	7:00 p.m.
Long Beach St. at Mississippi St.	SEC Network	9:00 p.m.
Alabama at Charleston Classic	TBD	TBD
Saturday, November 17	Television	CT
South Carolina vs. Providence (Uncasville,	CT) ESPN3	1:30 p.m.
INDIANA AT ARKANSAS	ESPN	2:30 P.M.
VMI at Kentucky	SEC Network	6:00 p.m.
Texas A&M vs Minnesota (Vancouver, BC)	ESPN2	9:30 p.m.
Alabama at Charleston Classic (Charleston		TBD
Missouri at USVI Paradise Jam (St. Thomas		TBD
S. Carolina at Naismith HOF Tip-Off (Uncas	ville, CT) ESPN/2	TBD

» Arkansas has had 37 all-time NBA Draft selections from 35 different players in program history.

» The Razorbacks have 16 All-Star game appearances by Joe Johnson (7), Sidney Moncrief (5) and Alvin Robertson (4).

» Arkansas has 12 first round NBA Draft picks in program history with Sidney Moncrief going No. 5 overall in 1979.

#PROHOGS

Arkansas has had 29 former players go on to play in the NBA and three are currently on active rosters. Also, Corliss Williamson, currently with Phoenix, is in his sixth season as an assistant coach in the NBA.

Player	Team	Yrs	Draft Class
Patrick Beverley	Clippers	7th	2009 - 42nd (LAC)
Daryl Macon *	Mavericks	1st	2018-FA
Bobby Portis	Bulls	4th	2015 - 22nd (CHI)

* - signed two-way contract with the Mavericks and their G League affiliate Texas Legends.

G League

Jaylen Barford	Greensboro Swarm	1st Year
Dusty Hannahs	Memphis Hustle	2nd Year
Michael Qualls	Wisconsin Herd	2nd Year

Arkansas in the 2017-18 NCAA/SEC

ARKANSAS IN THE NCAA/SEC	NCAA	SEC	NO.
3-pt Field Goal Attempts (351 ranked)	212	12	679
Assist Turnover Ratio (351 ranked)	40	2	1.31
Assists Per Game (351 ranked)	116	4	14.3
Blocked Shots Per Game (351 ranked)	34	8	4.7
Defensive Rebounds per Game (351 ranked)	236	11	36.1
Fewest Fouls (351 ranked)	331	13	701
Fewest Turnovers (351 ranked)	61	4	381
Field-Goal Percentage (351 ranked)	42	2	47.4
Field-Goal Percentage Defense (351 ranked)	115	11	43
Free Throw Attempts (351 ranked)	23	5	793
Free Throws Made (351 ranked)	50	6	540
Free-Throw Percentage (351 ranked)	291	12	68.1
Offensive Rebounds Per Game (351 ranked)	192	11	10.03
Personal Fouls Per Game (351 ranked)	303	13	20
Rebound Margin (351 ranked)	261	13	-1.6
Scoring Defense (351 ranked)	263	13	75.6
Scoring Margin (351 ranked)	100	6	4.9
Scoring Offense (351 ranked)	38	2	80.5
Steals Per Game (351 ranked)	169	8	6.2
Three Pt FG Defense (351 ranked)	230	12	35.7
Three-Point Field Goals Per Game (351 ranked)	169	8	7.7
Three-Point Field-Goal Percentage (351 ranked)	19	1	39.6
Total 3-point FGM (351 ranked)	124	6	269
Total Assists (351 ranked)	85	3	501
Total Blocks (351 ranked)	28	7	163
Total Rebounds (351 ranked)	122	11	1,207
Total Rebounds Per Game (351 ranked)	221	12	34.49
Total Steals (351 ranked)	119	7	218
Turnover Margin (346 ranked)	24	3	3.1
Turnovers Forced (351 ranked)	94	3	14
Turnovers Per Game (351 ranked)	24	2	10.9
Won-Lost Percentage (351 ranked)	71	5	65.7

DAZODDACKE IN THE NEAA /CEC	DI AVED			
RAZORBACKS IN THE NCAA/SEC	PLAYER	NCAA	SEC	
3-pt Field Goal Attempts (245 ranked)	Daryl Macon	159	6	202
	Jaylen Barford	167	7	201
Assist Turnover Ratio (250 ranked)	Anton Beard	63	5	2.33
	Daryl Macon	85	6	2.19
Assists Per Game (250 ranked)	Daryl Macon	176	6	3.9
Blocked Shots Per Game (237 ranked)	Daniel Gafford	29	3	2.17
Field-Goal Percentage (250 ranked)	Jaylen Barford	174	6	47
Free Throw Attempts (245 ranked)	Daryl Macon	118	9	176
	Daniel Gafford	170	15	161
Free Throws Made (245 ranked)	Daryl Macon	62	6	154
Free-Throw Percentage (247 ranked)	Daryl Macon	30	1	87.5
Offensive Rebounds Per Game (250 ranked)	Daniel Gafford	209	11	2.2
Points Per Game (250 ranked)	Jaylen Barford	110	3	17.9
	Daryl Macon	182	5	16.8
3-pt Field Goals Per Game (249 ranked)	Jaylen Barford	132	7	2.49
	Daryl Macon	151	8	2.43
Total 3-point FGM (248 ranked)	Jaylen Barford	93	4	87
	Daryl Macon	105	5	85
Total Assists (244 ranked)	Daryl Macon	137	6	138
Total Blocks (242 ranked)	Daniel Gafford	22	2	76
Total Field Goal Attempts (248 ranked)	Jaylen Barford	62	1	477
Total Field Goals Made (248 ranked)	Jaylen Barford	54	1	224
Total Minutes (250 ranked)	Jaylen Barford	241	7	1094
Total Points (250 ranked)	Jaylen Barford	70	3	628
	Daryl Macon	108	4	587
Total Rebounds (249 ranked)	Daniel Gafford	228	14	217

Versus 2018-19 Opponents

NON-CONFERENCE

School	GMS PLAYED	SERIES RECORD	Н	A	N	Last Meeting
AUSTIN PEAY	3	ARKANSAS LEADS, 3-0	3-0	-	-	H - W, 99-62 (12/03/16)
UC Davis	1	ARKANSAS LEADS, 1-0	1-0	-	-	H - W, 68-59 (11/20/08)
COLORADO STATE	1	ARKANSAS LEADS, 1-0	1-0	-	-	H - W, 92-66 (12/05/17)
FIU	-	 FIRST MEETING • 				
Georgia Tech	5	ARKANSAS TRAILS, 1-4	-	0-2	1-2	N - L, 73-83 (11/26/15)
Indiana	2	SERIES TIED, 1-1	-	0-1	1-0	N - W, 86-72 (03/21/08)
Montana State	-	 FIRST MEETING • 				
TEXAS	155	ARKANSAS LEADS, 87-68	46-21	27-43	14-4	N - L, 73-71 ot (11/09/18)
UT-ARLINGTON	7	ARKANSAS LEADS, 7-0	5-0	1-0	1-0	H - W, 71-67 (11/18/16)
UT-SAN ANTONIO	5	ARKANSAS LEADS, 5-0	3-0	1-0	1-0	H - W, 104-71 (12/28/13)
TEXAS STATE	3	ARKANSAS LEADS, 3-0	3-0	-	-	H - W, 73-67 (12/06/05)
TEXAS TECH	78	SERIES TIED, 39-39	24-11	11-23	4-5	H - W, 75-68 or (01/30/16)
Western Kentucky	6	ARKANSAS LEADS, 4-2	0-1	0-1	4-0	N - L, 63-74 (12/07/74)

SOUTHEASTERN CONFERENCE

School	GMS PLAYED	SERIES RECORD	Н	A	N	LAST MEETING
ALABAMA	61	ARKANSAS LEADS, 33-28	18-6	7-20	8-2	A - W, 76-73 (02/24/18)
• SEC ONLY	51	ARKANSAS LEADS, 27-24				
AUBURN	52	Arkansas Leads, 34-18	21-5	12-13	1-1	H - W, 91-82 (02/27/18)
• SEC ONLY	51	Arkansas Leads, 34-17				
FLORIDA	35	Arkansas Trails, 12-23	8-6	2-13	2-4	N - W, 80-72 (03/09/18)
• SEC ONLY	35	Arkansas Trails, 12-23				
GEORGIA	37	ARKANSAS LEADS, 22-15	10-3	6-9	6-3	A - W, 80-77 2ot (01/23/18)
• SEC ONLY	37	Arkansas Leads, 22-15				
KENTUCKY	42	Arkansas Trails, 11-31	7-7	3-14	1-10	H - L, 72-87 (02/20/18)
• SEC ONLY	37	Arkansas Trails, 11-26				
LSU	65	Arkansas Leads, 35-30	19-7	112-17	5-6	A - L, 86-94 (02/03/18)
• SEC ONLY	56	Arkansas Leads, 31-25				
OLE MISS	79	Arkansas Leads, 47-32	15-11	8-19	24-2	A - W, 75-64 (02/13/18)
• SEC ONLY	51	Arkansas Trails. 25-26				
Mississippi State	61	Arkansas Leads, 33-28	21-6	7-21	5-1	A - L, 75-78 (01/02/18)
• SEC ONLY	52	Arkansas Leads, 27-25				
Missouri	50	Arkansas Leads, 26-23	15-9	10-14	1-0	A - L, 67-77 (03/03/18)
• SEC ONLY	12	Arkansas Trails. 7-5				
South Carolina	33	Arkansas Leads, 20-13	11-4	6-7	3-2	N - W, 69-64 (03/08/18)
• SEC ONLY	33	Arkansas Leads, 20-13				
TENNESSEE	40	Series Tied, 20-20	10-4	4-11	6-4	N - L, 66-84 (03/10/18)
• SEC ONLY	36	Arkansas Trails, 17-19				
Texas A&M	157	Arkansas Leads, 102-55	57-14	38-37	7-4	H - W, 94-75 (02/17/18)
• SEC ONLY	10	Arkansas Leads 6-4				
VANDERBILT	36	Arkansas Leads, 24-12	14-3	6-8	4-1	H - W, 72-54 (02/10/18)
• SEC ONLY	33	Arkansas Leads 22-11				

DID YOU KNOW...

IN 16 YEARS AS A HEAD COACH, MIKE ANDERSON'S **TEAMS HAVE:**

- RANKED AMONG THE NCAA TOP 30 IN STEALS 13 TIMES, INCLUDING FIRST FOUR TIMES AND 8 TIMES IN THE TOP 10.
- RANKED AMONG THE NCAA TOP 30 IN TURNOVER MARGIN 9 TIMES, INCLUDING FIVE TIMES IN THE TOP 5.
- RANKED AMONG THE NCAA TOP 30 IN ASSISTS PER GAME 7 TIMES, INCLUDING FIRST ONCE.
- RANKED AMONG THE NCAA TOP 30 IN SCORING OFFENSE 7 TIMES.
- RANKED AMONG THE NCAA TOP 30 IN BLOCKED SHOTS PER GAME 6 TIMES OVER THE 8 SEASONS.
- RANKED AMONG THE NCAA TOP 30 IN ASSIST-TO-TURNOVER RATIO 6 TIMES **OVER THE LAST 11 SEASONS.**

NOTE: NOT ALL ABOVE STATS WERE KEPT BY NCAA EVERY YEAR



ARKANSAS RAZORBACKS

2018-19 SEASON RESULTS & LEADERS

OVERALL HOME AWAY NEUTRAL RECORD: ALL GAMES 0-1 0-0 0-0 0-1 CONFERENCE 0-0 0-0 0-0 0-0 NON-CONFERENCE 0-1 0-0 0-0

DATE	TIME (CT)		OPPONENT	TV		RESULT	ATTEND	RECORD (SEC)	HIGH POINTS	HIGH REBOUNDS
11/09/18	6:00 pm	#	vs Texas	ESPN	(ot)	71-73 L	1400	0-1	(20)Daniel Gafford	(12)Daniel Gafford
11/12/18	7:00 pm	+	UC DAVIS	SEC Network +						
11/18/18	2:30 pm	+	INDIANA	ESPN						
11/21/18	7:00 pm	+	MONTANA STATE	SEC Network +						
11/23/18	7:00 pm	+	UT ARLINGTON	SEC Network +						
12/01/18	7:00 pm		FIU	SEC Network +						
12/05/18	9:00 pm		at Colorado State	CBS Sports Network						
12/08/18	2:30 pm		WESTERN KENTUCKY	SEC Network						
12/15/18	7:00 pm	!	vs UTSA							
12/19/18	8:00 pm		GEORGIA TECH	SEC Network						
12/22/18	1:00 pm		TEXAS STATE	SEC Network						
12/28/18	7:00 pm		AUSTIN PEAY	SEC Network +						
01/05/19	5:00 pm	*	at Texas A&M	SEC Network						
01/09/19	7:00 pm	*	FLORIDA	SEC Network						
01/12/19	5:00 pm	*	LSU	SEC Network						
01/15/19	6:00 pm	*	at Tennessee	ESPN/ESPN2/ESPNU	/SEC					
01/19/19	Noon	*	at Ole Miss	SEC Network						
01/23/19	8:00 pm	*	MISSOURI	SEC Network						
01/26/19	5:00 pm	%	at Texas Tech	ESPN/ESPN2						
01/29/19	6:00 pm	*	GEORGIA	ESPNU						
02/02/19	5:00 pm	*	at LSU	SEC Network						
02/05/19	8:00 pm	*	VANDERBILT	SEC Network						
02/09/19	2:30 pm	*	at South Carolina	SEC Network						
02/12/19	8:00 pm	*	at Missouri	ESPN/ESPN2/ESPNU						
02/16/19	7:30 pm	*	MISSISSIPPI STATE	SEC Network						
02/20/19	7:30 pm	*	at Auburn	SEC Network						
02/23/19	7:30 pm	*	TEXAS A&M	SEC Network						
02/26/19	8:00 pm	*	at Kentucky	ESPN/ESPN2/SEC						
03/02/19	Noon	*	OLE MISS	SEC Network						
03/06/19	7:30 pm	*	at Vanderbilt	SEC Network						
03/09/19	5:00 pm	*	ALABAMA	SEC Network						
03/13-17/19	9 TBA	۸	SEC Tournament	TBD						

Home Games in CAPS | * - Conference game | # - ESPN Armed Forces Classic (Fort Bliss – El Paso, Texas) | + = Hardwood Classic ! - at Verizon Arena (North Little Rock, Ark.) | % - Big 12/SEC Challenge | ^ - SEC Tournament (Nashville, Tenn. - Bridgestone Arena)

ATTENDANCE SUMMARY	GAMES	TOTALS	AVG/GAME
HOME	0	0	0
AWAY	0	0	0
NEUTRAL	1	1400	1400
TOTAL	1	1400	1400



ARKANSAS RAZORBACKS 2018-19 SEASON STATISTICS • ALL GAMES

RECORD: OVERALL HOME AWAY NEUTRAL ALL GAMES 0-0 0-0 0-0 0-1 0-0 0-0 0-0 0-1 0-0 CONFERENCE NON-CONFERENCE 0-1 0-0 0-1

			• T	OTAL •	•	3-PTS •				• R	EB0	UND	S •							
## Player	GP GS	Min Avg	FG	FGA Pct	3FG	FGA Pct	FT	FTA	Pct	Off	Def	Tot	Avg	PF F	0	Α	TO	Blk	StI	Pts Avg
10 Daniel Gafford	1 1	33 33.0	8	15 .533	0	0 .000	4	9	.444	2	10	12	12.0	3 (0	0	6	2	1	20 20.0
01 Isaiah Joe	1 1	34 34.0	6	10 .600	5	8 .625	0	0	.000	0	2	2	2.0	4 (0	0	1	0	0	17 17.0
13 Mason Jones	1 1	37 37.0	3	10 .300	2	6 .333	3	4	.750	0	6	6	6.0	4 (0	3	4	1	0	11 11.0
05 Jalen Harris	1 1	39 39.0	3	12 .250	0	5 .000	5	6	.833	3	2	5	5.0	2 (0	4	2	0	3	11 11.0
02 Adrio Bailey	1 1	35 35.0	4	5 .800	0	1 .000	0	2	.000	0	5	5	5.0	3 (0	1	1	1	1	8 8.0
00 Desi Sills	1 0	16 16.0	1	2 .500	1	1 1.000	0	0	.000	0	1	1	1.0	2 (0	0	0	0	0	3 3.0
22 Gabe Osabuohien	1 0	11 11.0	0	4 .000	0	1 .000	1	2	.500	2	1	3	3.0	1 (0	0	1	1	0	1 1.0
35 Reggie Chaney	1 0	11 11.0	0	1 .000	0	0 .000	0	0	.000	2	3	5	5.0	4 (0	0	3	0	1	0.0
11 K. Embery-Simpson	1 0	9 9.0	0	2 .000	0	0 .000	0	1	.000	1	1	2	2.0	0 (0	0	0	0	0	0.0
TM TEAM										0	5	5	5.0	0			0			0
Total	1		25	61 .410	8	22 .364	13	24	.542	10	36	46	46.0	23 (0	8	18	5	6	71 71.0
Opponents	1		21	67 .313	10	31 .323	21	30	.700	16	32	48	48.0	25	-	10	14	5	8	73 73.0

SCORE BY PERIODS: 2nd 33 OT 0T2 Total 1st 30 **Arkansas** 71 27 10 **Opponents** 36 73 DEADBALL REBOUNDS: 0FF DEF **TOTAL** Arkansas 0 5 3 **Opponents**

ARKANSAS RAZORBACKS

2018-19 RAZORBACK GAME-BY-GAME POINTS-ASSISTS-REBOUNDS

				00	01	02	05	10	11	13	22	35	
Opponent	Date	Score	WL	SILLS	JOE	BAILEY	HARRIS	GAFFORD	EMBERY-SIMPSON	JONES	OSABUOHIEN	CHANEY	
vs Texas	11/09/18	71-73	LOT	3-1-0	17-2-0	8-5-1	11-5-4	20-12-0	0-2-0	11-6-3	1-3-0	0-5-0	

ARKANSAS RAZORBACKS

2018-19 STARTING LINEUPS

Date	Opponent	GUARD	GUARD	GUARD	FORWARD	FORWARD	Outcome
Nov. 09	vs. Texas	Joe	Harris	Jones	Bailey	Gafford	L, 71-73 ot
RECORD	BY LINEUP:						
Joe	Harris	Jones	Bailey	Gaffo	rd	0-1	



2018-19 RAZORBACK GAME-BY-GAME STATISTICS

				•	IOIAL	. •	• 3	-PIRS	•				•	KFRO	UNDS	•							
Opponent	Date	Score	W/L	FG	FGA	Pct	J3FG	FGA	Pct	FT	FTA	Pct	Off	Def	Tot	Avg	PF	A	T0	Blk	Stl	Pts	Avg
vs Texas	11/09/18	71-73	Lot	25	61	.410	8	22	.364	13	24	.542	10	36	46	46.0	23	8	18	5	6	71	71.0
Arkansas		71		25	61	.410	8	22	.364	13	24	.542	10	36	46	46.0	23	8	18	5	6	71	71.0
Opponents		73		21	67	.313	10	31	.323	21	30	.700	16	32	48	48.0	25	10	14	5	8	73	73.0

Assists/game: 8.0 Turnovers/game: 18.0 Assist/turnover ratio: 0.4

Steals/game: 6.0 Blocks/game: 5.0

2018-19 OPPONENT GAME-BY-GAME STATISTICS

				•	TOTAL	. •	• 3	-PTRS	•				•	REB0	UNDS	•							
<u>Opponent</u>	Date	Score	W/L	FG	FGA	Pct	3FG	FGA	Pct	FT	FTA	Pct	0ff	Def	Tot	Avg	PF	Α	T0	Blk	Stl	Pts	Avg
vs Texas	11/09/18	71-73	Lot	21	67	.313	10	31	.323	21	30	.700	16	32	48	48.0	25	10	14	5	8	73	73.0
Opponents		73		21	67	.313	10	31	.323	21	30	.700	16	32	48	48.0	25	10	14	5	8	73	73.0
Arkansas		71		25	61	.410	8	22	.364	13	24	.542	10	36	46	46.0	23	8	18	5	6	71	71.0

Assists/game: 10.0 Turnovers/game: 14.0 Assist/turnover ratio: 0.7 Steals/game: 8.0 Blocks/game: 5.0





GAME 1 Arkansas vs. Texas November 9, 2018 • Armed Forces Classic • Fort Bliss - El Paso, Texas • ESPN

Arkansas 71 • 0-1

			Total	3-Ptr		Re	boun	ds							
##	Player		FG-FGA	FG-FGA	FT-FTA	Off	Def	Tot	PF	TP	Α	TO	Blk	Stl	Min
02	Adrio Bailey	f	4-5	0-1	0-2	0	5	5	3	8	1	1	1	1	35
10	Daniel Gafford	f	8-15	0-0	4-9	2	10	12	3	20	0	6	2	1	33
01	Isaiah Joe	g	6-10	5-8	0-0	0	2	2	4	17	0	1	0	0	34
05	Jalen Harris	g	3-12	0-5	5-6	3	2	5	2	11	4	2	0	3	39
13	Mason Jones	g	3-10	2-6	3-4	0	6	6	4	11	3	4	1	0	37
00	Desi Sills		1-2	1-1	0-0	0	1	1	2	3	0	0	0	0	16
11	K. Embery-Simpson		0-2	0-0	0-1	1	1	2	0	0	0	0	0	0	9
22	Gabe Osabuohien		0-4	0-1	1-2	2	1	3	1	1	0	1	1	0	11
35	Reggie Chaney		0-1	0-0	0-0	2	3	5	4	0	0	3	0	1	11
	Team					0	5	5							
	Totals		25-61	8-22	13-24	10	36	46	23	71	8	18	5	6	225
	FG % 1st Half: 12-30	40.0%			5.8% OT:	2-7	,	28.69	6	Game:	25-6	51	41.0%		Deadball
	3FG % 1st Half: 4-9				3.3% OT:			25.09		Game:	8-2		36.4%		Rebounds
	FT % 1ct Half: 2-5	40.0%	nd half- 9	-13 61	15% OT:	3-6		50.00	4	Game:	13-1	2.4	5/1/29/		5

Texas 73 • 1-0

				Total	3-Ptr	r		Re	boun	ds							
##	Player		F	G-FGA	FG-FG	iA	FT-FTA	Off	Def	Tot	PF	TP	Α	TO	Blk	StI	Min
20	Jericho Sims		f	4-7	0-0		6-10	2	3	5	5	14	0	4	2	0	36
21	Dylan Osetkowski		f	2-9	1-4		6-10	6	7	13	4	11	1	6	0	3	39
02	Matt Coleman III		g	0-8	0-3		2-2	0	0	0	5	2	4	1	0	1	29
12	Kerwin Roach II		g	6-18	4-11		2-2	1	10	11	2	18	2	2	0	1	39
13	Jase Febres		g	1-6	1-5		0-0	1	0	1	0	3	0	0	0	1	21
03	Courtney Ramey			4-6	2-3		0-0	0	3	3	4	10	2	0	0	0	16
10	Jaxson Hayes			1-2	0-0		0-0	4	4	8	3	2	0	1	2	0	16
33	Kamaka Hepa			1-2	1-1		0-0	0	1	1	0	3	0	0	0	1	5
55	Elijah Mitrou-Long			2-9	1-4		5-6	0	2	2	2	10	1	0	1	1	24
	Team							2	2	4							
	Totals		2	21-67	10-33	1	21-30	16	32	48	25	73	10	14	5	8	225
	FG % 1st Half: 13-34	38.2%	2nd h			19.2				42.99		Game:	21-6		31.3%		Deadball
	3FG % 1st Half: 7-19 FT % 1st Half: 3-4	36.8% 75.0%	2nd h 2nd h			30.0 70.0		0-2 4-6		0.09		Game: Game:	10-3 21-3		32.3% 70.0%		Rebounds 3

Officials: Jerry Pollard, Kip Kissinger, Keith Kimble Technical fouls: Arkansas-None. Texas-None. Attendance: 1400 2:10 in 1st half - Flagrant 1 foul on #3 (Texas) Ramey

Score by periods	1st	2nd	ОТ	Total
Arkansas	30	33	8	71
Texas	36	27	10	73

25th Anniversary 1994 NATIONAL CHAMPIONSH








Record: 31-3, 14-2 SEC **NCAA CHAMPION SEC CHAMPION**









1993-94 RAZORBACKS 3 Alex Dillard Bessemer, Ala.											
Alex Dillard	Bessemer, Ala.										
Clint McDaniel	Tulsa, Okla.										
John Engskov	Berryville, Ark.										
Corey Beck	Memphis, Tenn.										
Dwight Stewart	Memphis, Tenn.										
Davor Rimac	Zagreb, Croatia										
Ken Biley	Pine Bluff, Ark.										
Ray Biggers	Houston, Texas										
Scotty Thurman	Ruston, La.										
Roger Crawford	Birmingham, Ala.										
Lee Wilson	Waco, Texas										
Corliss Williamson	Russellville, Ark.										
Reggie Merritt	Little Rock, Ark.										
Elmer Martin	Memphis, Tenn.										
Darnell Robinson	Oakland, Calif.										
Nolan Richardson	Head Coach										
Nolan Richardson III	Assistant Coach										
Mike Anderson	Assistant Coach										
Brad Dunn	Assistant Coach										
Wayne Stehlik	Dir. of Operations										
Dave England	Athletic Trainer										
	Alex Dillard Clint McDaniel John Engskov Corey Beck Dwight Stewart Davor Rimac Ken Biley Ray Biggers Scotty Thurman Roger Crawford Lee Wilson Corliss Williamson Reggie Merritt Elmer Martin Darnell Robinson Nolan Richardson Nolan Richardson III Mike Anderson Brad Dunn Wayne Stehlik										

