

# BASKETBALL

# 2018-19 GAME NOTES

J.D. CAMPBELL • SENIOR ASSISTANT AD (MBB CONTACT)

JC56@INDIANA.EDU • 812-322-1437

# **2018-19 SCHEDULE**

DATE	OPPONENT	TIME (ET)	TV
N. 1	Southern Indiana (	Ex.) 7pm	W, 96-62
N. 6	Chicago State	6:30pm \	W, 104-55
N. 9	Montana State^	8pm	W, 80-35
N. 14	Marquette#	8:30pm	W, 96-73
N. 18	at Arkansas^	3:30pm	ESPN
N. 20	UT Arlington^	7pm	BTN
N. 23	UC Davis^	7pm	BTN+
N. 27	at Duke@	9:30pm	ESPN
D. 1	Northwestern*	5pm	BTN
D. 4	at Penn State*	7pm	BTN
D. 8	Louisville	2:30pm	FOX
D. 15	vs. Butler%	3:45pm	CBS
D. 19	Central Arkansas	7pm	BTN
D. 22	Jacksonville	6pm	BTN
J. 3	Illinois*	7pm	FS1
J. 6	at Michigan*	1:30/4:30pm	n CBS
J. 11	at Maryland*	7pm	FS1
J. 14	Nebraska*	6:30pm	FS1
J. 19	at Purdue*	2pm	FOX
J. 22	at Northwestern*	9pm	BTN
J. 25	Michigan*	6:30pm	FS1
J. 30	at Rutgers*	7pm	BTN
F. 2	at Michigan State*	2/4/6pm	ESPN/2
F. 7	lowa*	9pm	ESPN/2
F. 10	Ohio State*	1pm	CBS
F. 16	at Minnesota*	2pm	ESPN/2
F. 19	Purdue*	7pm	ESPN/2
F. 22	at lowa*	9pm	FS1
F. 26	Wisconsin*	9pm	ESPN/2
M. 2	Michigan State*	12pm	FOX
M. 7	at Illinois*	8pm	FS1
M. 10	Rutgers*	12pm	BTN
M. 13-17	' Big Ten Tournament	(Chicago)	

Home games in **bold** 

^ - Hardwood Showcase

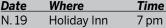
# - Gavitt Tipoff Games

@ - Big Ten/ACC Challenge

% - Crossroads Classic (Bankers Life Fieldhouse)

\* - Big Ten Conference Game

UPCOMING MEDIA AVAILABILITY					
Date	Opponent		Time Where		
N. 26	Duke	2 p.m.	Press Room		
ARCHIE MILLER RADIO SHOW					









@INDIANAMBB

# INDIANA (3-0) AT ARKANSAS (1-1) HARDWOOD SHOWCASE

Sunday, Nov. 18 • 3:30 p.m. ET Bud Walton Arena (19,368) **TV:** ESPN (Karl Ravech and Dalen Cuff) **Radio:** IU Radio Network (Don Fischer, Errek Suhr, Joe Smith) **Last Meeting:** IU 72, ARK 86, 3/21/08



### **OPENING TIP**

Series History: Series tied, 1-1

Indiana University begins its 119th season of competition in men's basketball. The Hoosiers will visit Arkansas in each team's second game of the Hardwood Showcase. Both teams are 1-0 in the multi-team event. The Hoosiers have an 80-35 win over Montana State, while Arkansas defeated UC Davis, 81-58. Texas-Arlington also is in the event. The Razorbacks will visit Assembly Hall next season. IU is coming off a 96-73 win over #24 Marquette in the Gavitt Games. The two teams last met in the 2008 NCAA Tournament in Raleigh, NC., where Arkansas won the first round matchup 86-72. IU won the first meeting in Bloomington in 1949, 75-50.

#### THE COACHES

Indiana Coach **Archie Miller** begins his second season of guiding the Cream and Crimson. Last year, the Hoosiers finished 16-15 and 9-9 in the Big Ten. He is 158-78 in seven- plus years as a head coach, which includes six years at the University of Dayton. His Flyer teams made NCAA Tournament appearances in each of his last four seasons, including a trip to the Elite Eight in 2014. Indiana Associate Head Coach **Tom Ostrom** was an assistant coach for the Razorbacks from 2007-2011. Arkansas is led by **Mike Anderson.** He is in his eighth season in Fayetteville and has a 152-87 record and led them to the NCAA Tournament last season.

### **NEWS & NOTES**

IU's recruiting class is ranked seventh in the country heading into the season. Senior forward **Juwan Morgan** and freshman guard **Romeo Langford** were selected to the 10-member Preseason All-Big Ten team. **Both are among 50 players listed as candidates for the 2019 Naismith Trophy and Wooden Award and Langford is among 20 players on the NABC <b>Player of the Year watch list.** Morgan also is on the Karl Malone Watch List which is awarded to the top power forward in the country, and Langford is on the Jerry West Watch List presented annually to college basketball's top shooting guard. **Langford was named third-team Preseason All-American by ESPN.com and CBSSports.com and earned fourth-team honors from WatchStadium.com.** 

### DEFENSE FUELING OFFENSE EARLY IN THE SEASON FOR IU

Coach Archie Miller's squad has been impressive defensively in three regular season games, an exhibition game and a closed scrimmage. IU is holding opponents to 33.3% from the field, 18.6% from three-point range and have allowed just 54.3 points per game. In addition, it is forcing 19.7 turnovers per game.

IU is averaging 22.6 points off of turnovers and allowing just 12.0 per game. The Hoosiers are also averaging 21.0 points per game on the fast break, while their transition defense is holding opponents to 6.0 fast break points per game. The Hoosiers have been a force inside outscoring its opponents 152-74 in the paint. IU's 63.6% shooting effort against Marquette was the best ever performance for an Archie Miller coached team in his eight seasons as a head coach. His team's previous best came when Dayton beat George Mason and shot 62.9% in 2016.



### **ROSTER**

### NUMERICAL

#	Name	Ht.	Wt.	Pos.	Yr/Exp	Hometown/High School/Previous College
0	Romeo Langford	6-6	215	G	Fr./HS	New Albany, Ind./New Albany
1	Aljami Durham	6-4	181	G	So./1L	Lilburn, Ga./Berkmar
2	Johnny Jager*	6-0	185	G	R-Jr./1L	Bloomington, Indiana/South/Wabash
3	Justin Smith	6-7	227	F	So./1L	Buffalo Grove, III./Adlai Stevenson
4	Jake Forrester	6-8	218	F	Fr./HS	Harrisburg, Pa./Westtown School
5	Quentin Taylor*	6-2	185	G	Sr./3L	Indianapolis, Ind./Brebeuf
10	Rob Phinisee	6-1	182	G	Fr./HS	Lafayette, Ind./McCutcheon
11	Devonte Green	6-3	185	G	Jr./2L	North Babylon, N.Y./Long Island Lutheran
13	Juwan Morgan	6-8	232	F	Sr./3L	Waynesville, Mo./Waynesville
15	Zach McRoberts*	6-6	210	F	R-Sr./2L	Carmel, Ind./Carmel/Vermont
20	De'Ron Davis	6-10	255	F	Jr./2L	Park Hill, Colo./Overland
21	Jerome Hunter	6-7	214	F	Fr./HS	Pickerington, Ohio/Pickerington North
22	Clifton Moore	6-10	230	F	So./1L	Ambler, Pa./Hatboro-Horsham
23	Damezi Anderson	6-7	215	F	Fr./HS	South Bend, Ind./Riley
24	Vijay Blackmon*	6-2	185	G	R-So./RS	Marion, Ind./Marion/St. Francis (Ind.)
25	Race Thompson	6-8	228	F	R-Fr./RS	Plymouth, Minn./Armstrong
55	Evan Fitzner	6-10	225	F	R-Sr./TR	San Diego, Calif./Francis Parker/ St. Mary's (CA)

### **ALPHABETICAL**

#	Name	Ht.	Wt.	Pos.	Yr/Exp	Hometown/High School/Previous College
23	Damezi Anderson	6-7	215	F	Fr./HS	South Bend, Ind./Riley
24	Vijay Blackmon*	6-2	185	G	R-So./RS	Marion, Ind./Marion/St. Francis (Ind.)
20	De'Ron Davis	6-10	255	F	Jr./2L	Park Hill, Colo./Overland
1	Aljami Durham	6-4	181	G	So./1L	Lilburn, Ga./Berkmar
55	Evan Fitzner	6-10	225	F	R-Sr./TR	San Diego, Calif./Francis Parker/ St. Mary's (CA)
4	Jake Forrester	6-8	218	F	Fr./HS	Harrisburg, Pa./Westtown School
11	Devonte Green	6-3	185	G	Jr./2L	North Babylon, N.Y./Long Island Lutheran
21	Jerome Hunter	6-7	214	F	Fr./HS	Pickerington, Ohio/Pickerington North
2	Johnny Jager*	6-0	185	G	R-Jr./1L	Bloomington, Ind./South/Wabash
0	Romeo Langford	6-6	215	G	Fr./HS	New Albany, Ind./New Albany
15	Zach McRoberts*	6-6	210	F	R-Sr./2L	Carmel, Ind./Carmel/Vermont
13	Juwan Morgan	6-8	232	F	Sr./3L	Waynesville, Mo./Waynesville
22	Clifton Moore	6-10	230	F	So./1L	Ambler, Pa./Hatboro-Horsham
10	Rob Phinisee	6-1	182	G	Fr./HS	Lafayette, Ind./McCutcheon
3	Justin Smith	6-7	227	F	So./1L	Buffalo Grove, III./Adlai Stevenson
5	Quentin Taylor*	6-2	185	G	Sr./3L	Indianapolis, Ind./Brebeuf
25	Race Thompson	6-8	228	F	R-Fr./RS	Plymouth, Minn./Armstrong

<sup>\* -</sup> Non-Scholarship

#### **Pronunciation Guide**

Damezi (DUH-me-zee) // Fitzner (FITS-ner) // Phinisee (FIN-ih-see) // Devonte (duh-VON-tay) // De'Ron (DUH-ron) Jager (jay-GUR) // Aljami (al-JUH-me)

Head Coach: Archie Miller (NC State, '02)

Associate Head Coach: Tom Ostrom (Minnesota, '97) Assistant Coach: Bruiser Flint (St. Joseph's, '87) Assistant Coach: Ed Schilling (Miami of Ohio, '88)

Athletic Trainer: Tim Garl (Alabama, '78)

**Director of Athletic Performance:** Clif Marshall (Louisville, '05)

Assistant A.D. - Director of Basketball Administration: Bill Comar (Kenyon, '93)

Director of Basketball Operations: Brian Walsh (Akron '14) Team and Recruitment Analyst: Ben Sander (Arizona. '15) Director of Player Development: Derek Elston (Indiana, '12) Graduate Manager: Drew Gladstone (DePaul, '09)

# POST GAME NOTES AGAINST MARQUETTE

- Indiana improved to 2-1 in the Gavitt Tipoff Games. Its other win in the event came against Creighton in 2015. The Hoosiers now leads the series with Marquette, 8-2.
- Head coach Archie Miller beat the second ranked team of his IU tenure, the previous being an 80-77 OT win over No. 18 Notre Dame on Dec. 16, 2017. It is Indiana's first ranked win at Simon Skjodt Assembly Hall since knocking off No. 3 North Carolina on Nov. 30, 2016. The 63.6 percent shooting is the most for IU in the Archie Miller era. The previous high was 59.1 percent against Illinois on Feb. 14, 2018.
- Indiana had five players in double figures (Langford, Durham, Phinisee, Morgan, Fitzner) for the first time since Feb. 14, 2018 against Illinois. After trailing 2-0 to open the game, the Hoosiers responded with 19-2 run lasting 4:31. On the run, Durham led the way with seven points and two rebounds. When IU took the 4-2 lead, it held it for the remaining 38:42 of the game. The 23-point victory is the largest margin of victory over a ranked team since Indiana beat No. 13 North Carolina by 24 points on Nov. 27, 2012.
- Freshman guard **Romeo Langford** led the Hoosiers in scoring with a season-high 22 points and eight field goals made. The New Albany native added a season-high five rebounds, three steals, and two blocks. Redshirt senior forward **Evan Fitzner** scored 16 points shooting 6-for-7 and tied his career high with four three pointers made.

Freshman guard **Rob Phinisee** shot 5-for-7 from the field on his way to tying his season-high with 12 points and a team-high eight assists.

- Junior forward **De'Ron Davis** played 15 minutes, scored seven points, and went 5-for-6 from the free throw line.
- Sophomore forward **Justin Smith** potted eight points and pulled in six rebounds.
- Senior forward **Juwan Morgan** grabbed a team-high eight rebounds and scored 13 points.
- Sophomore guard **Aljami Durham** made his 10th career start (first of the season) and scored 13 points while tying his career-high with five assists. Durham also four rebounds.
- Freshman forward **Damezi Anderson** had three points and two rebounds.



# **KEY STAFF FOR THE HOOSIERS Tom Ostrom, Associate Head Coach**

Enters his second year at IU...came with Miller from Dayton... also has worked at South Alabama and Florida... worked for Billy Donovan with the Gators.

#### **Bruiser Flint, Assistant Coach**

Long-time head coach at Drexel who also guided UMass and was an assistant for John Calipari at UMass... in second year at IU

### Ed Schilling, Assistant Coach

Native of Indiana starts second year... came to IU from UCLA... guided Park Tudor to multiple state titles where he coached Yogi Ferrell... trained several NBA players... former head coach at Wright State... also assisted John Calipari at UMass, Memphis and New Jersey Nets.

#### Bill Comar. Asst. AD/Basketball Admin.

Enters his second year... came from Dayton. had been a part of teams that made 16 post season appearances, including 12 NCAA Tournament berths in stops that include Miami of Ohio, Xavier and UD.

### **Clif Marshall. Director of Athletic Performance**

In second year... longtime trainer of professional athletes, most notably several NFL standouts. Also worked with BB programs at Xavier and Dayton.

### **Tim Garl, Athletic Trainer**

Enters 38th year in the program... <u>new</u> <u>training room is named in his honor.</u>

#### Dr. Larry Rink

Enters 39th year with the team

#### Dr. Steve Ahlfeld

Enters 34th year with the team

### **Brian Walsh, Director of Operations**

Enters 2nd year with the team

### **Ben Sander, Team and Recruitment Analyst**

Enters 2nd year with the team

#### Don Fischer, Radio Play by Play

Enters 46th year with the team

#### **TEAM PRESEASON RANKINGS**

- 3rd in the Big Ten
- 20th by Watchstadium.com
- 21st by Andy Katz/NCAA.com
- 25th by Lindy's
- 25th by CBSSports.com
- 25th by Dick Vitale
- 27th in AP Poll
- 28th in ESPN Coaches Poll

#### **SOME EARLY MILLER ERA BESTS**

IU eclipsed the century mark for the first time under Archie Miller when it scored 104 points against Chicago State. The team scored a season-high 87 points three times last year.

In addition, the 39 field goals in that game topped last season's best of 33.

The Hoosiers 12 steals versus the Cougars matched their best effort against Youngstown State a year ago.

IU's 33 free throws attempted in the opener tied last year's standard established against Indiana State.

The Hoosiers 35 points allowed against Montana State topped last year's lowest total points allowed (43, at Rutgers).

The 16 points allowed in the second half also matched last years fewest points allowed in a half (16, 1st half at Rutgers).

IU's shooting tally of 63.6% against Marquette also is a best for his teams while at Indiana.

### BENCH PROVIDING CONTRIBUTIONS

The Hoosiers are averaging 35.6 points per game off the bench. The 51 points off the bench against Chicago State eclipsed last year's season-high of 39 against Howard. Junior **Devonte Green** had 15 and senior **Evan Fitzner** added 14 as reserves. Fitzner had 16 off the bench against Marquette. Since the 1996-97 season, IU had only scored 50 points off the bench twice before. The Hoosiers scored 53 against Drake on December 27, 1998 and 50 against Buffalo on December 10. 1999.

### MAKING THEIR COLLEGE DEBUTS

- Race Thompson, F, R-Freshman (#71 in 2018)
- Romeo Langford, G, Freshman (#5 in 2018)
- Jake Forrester, F, Freshman (#127 in 2018)
- Rob Phinisee, G, Freshman (#99 in 2018)
- Jerome Hunter, F, Freshman (#46 in 2018)
- Damezi Anderson, F. Freshman (#92 in 2018)

### **RECENT FROSH STARTERS IN OPENERS**

When freshmen Romeo Langford and Rob Phinisee started the season opener against Chicago State, it marked the first time since 2014 that the Hoosiers had two freshmen in its opening night starting lineup.

2014	James Blackmon, Jr.
	Robert Johnson
2015	Thomas Bryant
2018	Romeo Langford
	Roh Phinisee

#### FRESHMEN STARTING PG AT IU

(First 3 games)

Point Guard	Pts	FG%	Ast	TO
Rob Phinisee	10.0	64.7	14	4
Yogi Ferrell	5.7	28.6	17	6
Isiah Thomas	7.7	31.8	18	14

#### PROMISING SHOOTING NIGHT

In the Hoosiers first two games, despite the large margin of victories, the team needed to improve its shooting from outside and its output from the free throw line.

Against Marquette, IU shot 45.0% from three-point range making 9-of-20 from beyond the arc. Graduate transfer **Evan Fitzner** led the way by making all four of his long-distance attempts.

From the free throw line, IU shot 73.9% and was led by junior DeRon Davis. The Colorado native was a 75.5% shooter from the line as a freshman but dropped to 50.0% as a sophomore. After hitting 2 of 5 from the line to start the season, he hit 5 of 6 against the Golden Eagles.

#### **IMPRESSIVE DEFENSIVE IMPACT**

Coming into the game, Marquette All-American Markus Howard was averaging 26.5 points per game, including a 37 point effort against Bethune Cookman. Hoosier guards **Rob Phinisee** and **Aljami Durham** deserve a great deal of credit for never allowing Howard to become comfortable. they held Howard to just 7 first half points and forced 3 early turnovers as IU jumped out to a 19-4 lead. Howard finished with 18 points, but made just 1 of 5 three-point FG attempts.

### **HUNTER UNDERGOES SURGERY**

Indiana University men's basketball coach Archie Miller announced that freshman Jerome Hunter underwent surgery Wednesday evening at the Cleveland Clinic to treat a lower body condition that first developed early in the semester.

His is recovering from the procedure and hopes to return to campus next week. Hunter, who has not seen any game action, will remain out indefinitely.

Due to HIPPA laws, the program is not allowed to comment on specifics of the condition.



#### **PLAYER NOTES**

Senior All-Big Ten forward Juwan Morgan averaged 16.5 points last season and needs 134 points to become the 52nd player in school history to join the 1,000 point club. This would continue the streak of at least one player from every recruiting class since 2008 eclipsing the mark.

2008 Verdell Jones III

2009 Jordan Hulls, Christian Watford

2010 Victor Oladipo, Will Sheehey

2011 Cody Zeller 2012 Yogi Ferrell 2013 **Troy Williams** 

2014 James Blackmon, Jr., Robert Johnson

Morgan has started 53 career games, the most of any current Hoosier. His 56.8% field goal percentage is ranked 4th all-time in school history. He had his 10th career doubledouble effort with 14 points and 11 rebounds against Montana State. Senior guard Zach McRoberts has started 22 career games at IU, including 17 last season. He shot a teambest 39.4% from three-point range. Including his first year at Vermont, he is a career 39.1% shooter from long distance. He is shooting 40.4% from long range during his career at IU. He is in graduate school in the Kelley School of Business studying Business Analytics.

### Morgan and McRoberts will serve as team captains this season.

Junior center De'Ron Davis will look to come back from a torn Achilles heel which caused him to miss the last 16 games of the season. He was averaging 9.6 points and 4.3 rebounds at the time of his injury and was shooting a Big Ten best 61.5% from the field when he got hurt. He has started 19 career games, including all 15 he played in last season. This year he has averaged 13.0 minutes per game and is averaging 6.3 points and 2.7 rebounds, while shooting 66.7% from the floor.

Junior guard **Devonte Green** also has started 15 career games. He averaged 7.6 points and 2.5 assists last season. In his two-plus seasons with the Hoosiers, he has made 37.3% of his three-point field goal attempts. The Hoosiers were 5-1 in games last year when he shot 50% or better from the field. He helped the IU bench to a historic 51-point effort against Chicago State when he chipped in 15 points off the bench.

Sophomore forward Justin Smith started nine games and led the IU freshman class averaging 6.5 points. He shot 55.0% from the field. In the last six games of the season, he shot 61.2% from the field making 30 of his last 49 field goal attempts. He averaged 12.2 points in those games. He is averaging 11.3 points and shooting 68.4% from the floor.

Sophomore guard **Aljami Durham** started nine games and averaged 4.8 points. He averaged 18.8 minutes of playing time. He made all 10 of his free throws against Rutgers in the Big Ten Tournament had 39 assists on the season. He is averaging 9.0 ppg.

Sophomore Clifton Moore contributed six blocked shots in 43 minutes of action last season and has set career-highs in rebounding in each of his first two games of the season. Redshirt juniors Johnny Jager and Quentin Taylor return to the team as non-scholarship players. Redshirt sophomore Vijay Blackmon is another walk-on who is eligible to play after sitting out last season. He had five points against Chicago State. Redshirt freshman forward Race Thompson skipped his senior vear of high school and spent last season as a redshirt for the Hoosiers. He was the 71st ranked recruit in the country at Armstrong High School in Plymouth, Minnesota after averaging 19.6 points and 8.9 rebounds during his junior season. He benefits from having a full year in Coach Archie Miller's system and has added 10 pounds of muscle to his frame. After missing most of the preseason with a groin injury, he scored his first career basket against Montana State. Graduate transfer Evan Fitzner joins the squad after playing three seasons at St. Mary's in California. The big man has a career shooting percentage of 41.4% from three-point range and averaged 42 triples per season. He averaged 6.4 points and 3.7 rebounds and is taking graduate courses in the school of public health. He had 14 points against Chicago State and had 16 points against Marquette hitting all 4 of 3FG.

### THE FIVE INCOMING FRESHMAN SCORED A COMBINED 9.941 POINTS DURING THEIR HIGH SCHOOL CAREERS.

Freshman guard Romeo Langford, a Preseason All-American, was a McDonald's All-American and is the 27th Mr. Basketball in Indiana to suit up for the Hoosiers. He scored 3,002 points in his career at New Albany High School, including 35.5 points per game as a senior. He was rated the fifth best recruit in the country by 247 and ESPN. He scored 17 of his game-high 19 points against Chicago State in the first half. He had 22 points against Marquette and is shooting 57.1% from the floor.

### Recent IU McDonald's All-Americans

2007 Eric Gordon

2011 Cody Zeller

2012 Yogi Ferrell

2013 Noah Vonleh

2014 James Blackmon, Jr.

2015 Thomas Bryant

2018 **Romeo Langford**  Freshman Jerome Hunter comes to IU from Pickerington North (Ohio) High School and was rated as high as 46th among members of the Class of 2018. First-team All-State selection he scored 1,314 points in his career and averaged 20.2 points and 10.2 rebounds. He was the Ohio Central District Co-Player of the Year. He has not played yet due to a leg injury. Freshman forward Damezi Anderson was the 92nd ranked player in the country. The South Bend native set a St. Joseph County and South Bend record by scoring 2,210 points. He was an All-State pick after averaging 19.1 points as a senior. He is the first South Bend scholarship recruit since IU Hall of Famer Tom Abernethy came to Bloomington in the fall of 1972. He is averaging 4.0 points and 3.0 rebounds off the bench.

Freshman guard Rob Phinisee played at McCutcheon in Lafayette and was the 99th ranked recruit in the country. He scored 2,023 points in his career for the Mavericks and earned multiple All-State accolades. As a senior, he averaged 29.4 points, 6.8 rebounds, 5.8 assists, and 3.7 steals. He is the first Lafayette native to earn a scholarship from IU since 1948. Played for the same AAU program (Indiana Elite) that produced Jordan Hulls. Cody Zeller and Yogi Ferrell. Phinisee has started all 3 games. He had 12 points and 8 assists with just 1 turnover against Marquette. Freshman forward Jake Forrester hails from Westtown High School in Pennsylvania and was the 127th ranked recruit in the Class of 2018. He scored 1,392 career points and helped his team to a state title as a junior. Will get a chance to play against his former prep teammate Cam Reddish when the Hoosiers visit Duke for the Big Ten/ACC Challenge. He played for the same AAU program (PSA Cardinals) as former Hoosier and current Washington Wizard Thomas Bryant. Forrester had 4 points and 4 boards against Chicago State.

#### HOOSIERS IN THE NBA/G LEAGUE

Eric Gordon - Houston Rockets Victor Oladipo - Indiana Pacers Cody Zeller - Charlotte Hornets Noah Vonleh - New York Knicks Yogi Ferrell - Sacramento Kings Troy Williams - Sacramento Kings OG Anunoby - Toronto Raptors Thomas Bryant -Washington Wizards Robert Johnson - Wisconsin Herd Josh Newkirk - Texas Legends Christian Watford - Raptors 905

#### **HOOSIERS OVERSEAS**

Bracey Wright - ČEZ Nymburk (Czec Repub.) D.J. White - Bahcesehir Basketbol (Turkey) Jordan Hulls - s.Oliver Würzburg (Germany) Will Sheehey - FC Porto (Portugal) Nick Zeisloft - Leonis Roma (Italy) James Blackmon, Jr. - VL Pesaro (Italy)



### IFRRY WEST AWARD WATCH LIST

JERRI WESI AWARD	WAICH LIST
Bryce Brown	Auburn
Jarron Cumberland	Cincinnati
Kellan Grady	Davidson
RJ Barrett	Duke
KeVaughn Allen	Florida
Zach Norvell	Gonzaga
Justin Wright-Foreman	Hofstra
ROMEO LANGFORD	INDIANA
Quentin Grimes	Kansas
Barry Brown	Kansas St.
Tyler Herro	Kentucky
Quinndary Weatherspoon	Mississippi St.
James Palmer Jr.	Nebraska
T.J. Gibbs	Notre Dame
Mustapha Heron	St. John's
Tyus Battle	Syracuse
Jarrett Culver	Texas Tech
Kyle Guy	Virginia
Jaylen Nowell	Washington
Fletcher Magee	Wofford

#### KARL MALONE AWARD WATCH LIST

Yoeli Childs	BYU
Zion Williamson	Duke
<b>JUWAN MORGAN</b>	INDIANA
Dedric Lawson	Kansas
Dean Wade	Kansas St
Reid Travis	Kentucky
P.J. Washington	Kentucky
Jordan Murphy	Minnesota
Jordan Brown	Nevada
Luke Maye	North Carolina
Drew McDonald	N. Kentucky
Chris Silva	South Carolina
Mike Daum	South Dakota St.
Grant Williams	Tennessee
Devontae Cacok	UNCW
Bennie Boatwright	USC
Simisola Shittu	Vanderbilt
Eric Paschall	Villanova
Noah Dickerson	Washington
Sagaba Konate	West Virginia

### **LOYOLA LOOK BACK**

IU played a closed scrimmage against 2018 Final Four participant Loyola of Chicago in Bankers Life Fieldhouse in Indianapolis and won the 40-minute contest. 70-48. The Hoosiers led 36-15 at halftime.

Defensively, IU held its opponent to 32.0% shooting from the field and 22.2% from long distance. IU shot 48.2%, including 53.8% in the second half. IU won the battle of the boards, 47-27 and had 11 steals.

Morgan led the way with 13 points and 16 rebounds and 3 assists. Langford had 19 points, 10 rebounds and 2 assists, sophomore Justin Smith had 12 points and 5 rebounds, sophomore **Aljami Durham** had 11 points and freshman Rob Phinisee added 8 points, Senior Zach McRoberts had 4 steals.

### GOLD JERSEY FOR PRACTICE EXCELLENCE

Week 1	Juwan Morgan
Week 2	Juwan Morgan
Week 3	Romeo Langford
Week 4	Jerome Hunter
Week 5	Juwan Morgan

### **CHICAGO STATE POST GAME NOTES**

The Hoosiers are 4-0 against Chicago State. Their last meeting was November 8th, 2013 where IU won 110-72.

Freshmen Romeo Langford and Rob Phinisee received the start in tonight's season opener. This is the first time since James Blackmon Jr. and Robert Johnson in the 2014-15 season that two freshmen have been in the opening night starting lineup.

With one made free throw by Chicago State, the Hoosiers went on a 15-1 run that lasted 2:29 to make the score 53-26, putting the game away late in the first half.

This was the second time in three years that the Hoosiers have scored 100 points or more in the season opener. Last time was against Kansas in 2016, when the Hoosiers defeated the Jayhawk, 103-99 in overtime in Hawaii.

The Indiana bench made their contribution to the victory on Tuesday night with 51 points. Indiana shot 57% in the paint. The Hoosiers out rebounded the Cougars 52-33.

Langford made his Indiana debut scoring a team high 19 points while grabbing four rebounds and three assists. Senior forward Juwan Morgan led the team in rebounds with eight while scoring nine points. Freshman guard Rob Phinisee scored his first points for Indiana as he led the Hoosiers in assists and steals with five each. Junior guard Devonte Green scored 15 points and had three assists.

Sophomore forward Justin Smith tallied 13 points with five rebounds. Redshirt senior forward Evan Fitzner scored 14 points in his first game with the Hoosiers. Redshirt senior guard Zach McRoberts had seven rebounds on the night with six points and three assists. Freshman forward Damezi Anderson scored his first points in the Cream and Crimson as he ended the night with five points and three rebounds. Redshirt sophomore guard Viiav Blackmon five points were his first in the Indiana uniform. Sophomore forward Clifton Moore had a career high four points while also having a career high three rebounds.

Freshman forward Jake Forrester saw his first points at Indiana as he ended the contest with four. Redshirt senior guard Quentin Taylor had one rebounds for Indiana. Junior forward **De'Ron Davis** recorded four points and two rebounds.

#### MONTANA STATE POST GAME NOTES

- Indiana allowed 35 points, its fewest allowed in a game since allowing 29 to Notre Dame on Dec. 18, 1971. IU improved to 3-0 all-time against the Montana State Bobcats. The Hoosiers held the Bobcats to shooting 25 percent from the field, the lowest mark for an opposing team since Rutgers shot 24.1 percent on Feb. 5, 2018. Montana State shot 12 percent from three-point range, the lowest IU has allowed since Youngstown State shot 8 percent on Dec. 29, 2017.
- · Senior forward Juwan Morgan recorded his 10th career double-double (14 points, 11 rebounds). Morgan had a perfect day from the field (6-for-6), marking the second time he's shot 100 percent with six or more attempts. The previous time was when he went 8-for-8 against SIU-Edwardsville on Dec. 2, 2016. Freshman guard Romeo Langford scored in doubles digits (12) for the second straight game including hitting on his first career three pointer. Neither played in the final 14:41 of the
- · Freshman guard Rob Phinisee played the most minutes (26) of any Hoosier and recorded 12 points. From long distance, Phinisee went 3-for-4. Junior guard **Devonte** Green led the Hoosiers with five assists and dropped in two points. Junior forward **De'Ron** Davis notched eight points, four rebounds and a team-high three blocks. Sophomore forward Justin Smith made his mark with 13 points and tied his career-high with two assists while adding two steals and a block. Sophomore forward Clifton Moore had a career-high five rebounds. Redshirt senior forward Evan **Fitzner** went 3-for-4 from the field on his way to scoring six points on top of three rebounds and an assist. Redshirt senior guard Zach McRoberts hit on his only shot attempt and added two assists and a steal in eight minutes. McRoberts didn't play in the second half due to tightness in his back. Freshman forward Damezi Anderson knocked down a three pointer for the second straight game.

Redshirt sophomore guard Vijay Blackmon made his second appearance and played two minutes. Freshman forward Jake Forrester added two rebounds in the effort. • Redshirt senior guard Quentin Taylor tallied a rebound for the sixth time in his career. • Sophomore guard Aljami Durham scored five points and tacked on two assists and two rebounds. • Redshirt junior guard Johnny Jager played in his second straight game. Redshirt freshman forward Race Thompson made his first basket as a Hoosier.



# NATIONAL PLAYER OF THE YEAR

### 2019 NABC Division I Player of the Year Presented by ShotTracker Preseason Watch List

RJ Barrett. Duke (Fr.-F) Tyus Battle, Syracuse (Jr.-G) Mike Daum, South Dakota State (Sr.-F) Carsen Edwards. Purdue (Jr.-G) Kyle Guy, Virginia (Jr.-G) Rui Hachimura, Gonzaga (Jr.-F) Ethan Happ, Wisconsin (Sr.-F) De'Andre Hunter, Virginia (So.-G) Romeo Langford, Indiana (Fr.-G)

Dedric Lawson, Kansas (Jr.-F) Caleb Martin, Nevada (Sr.-F) Luke Maye, North Carolina (Sr.-F) Eric Paschall, Villanova (Sr.-F) Shamorie Ponds, St. John's (Jr.-G) Reid Travis. Kentucky (Grad.-F) Dean Wade, Kansas State (Sr.-F) P.J. Washington, Kentucky (Fr.-F) Tremont Waters, LSU (So.-G) Grant Williams, Tennessee (Jr.-F) Zion Williamson, Duke (Fr.-F)

### 2019 Citizen Naismith Trophy Men's Preseason Watch List

Kamar Baldwin, Butler R.J. Barrett, Duke Tyus Battle, Syracuse Bennie Boatwright, USC Bol Bol, Oregon Phil Booth, Villanova Ky Bowman, Boston College Barry Brown, Kansas State Jordan Caroline, Nevada Clayton Custer, Loyola of Chicago Mike Daum, South Dakota State Carsen Edwards, Purdue Jon Elmore, Marshall Daniel Gafford, Arkansas Darius Garland, Vanderbilt Jessie Govan, Georgetown Kellan Grady, Davidson Quentin Grimes, Kansas Kyle Guy, Virginia Rui Hachimura, Gonzaga Ethan Happ, Wisconsin Markus Howard, Marquette De'Andre Hunter, Virginia Keldon Johnson, Kentucky Sagaba Konate, West Virginia Romeo Langford, Indiana Dedric Lawson, Kansas Nassir Little, North Carolina Caleb Martin, Nevada Charles Matthews, Michigan Luke Maye, North Carolina Juwan Morgan, Indiana Jordan Murphy, Minnesota James Palmer Jr., Nebraska Eric Paschall, Villanova Shamorie Ponds, St. John's Cam Reddish, Duke

Justin Robinson, Virginia Tech Admiral Schofield, Tennessee Chris Silva, South Carolina Killian Tillie, Gonzaga Reid Travis, Kentucky Dean Wade, Kansas State P.J. Washington, Kentucky Tremont Waters, LSU Lindell Wigginton, Iowa State Kris Wilkes, UCLA Grant Williams, Tennessee Zion Williamson, Duke Cassius Winston, Michigan State

### 2019 Wendy's Wooden Award Watch List

Kamar Baldwin, Butler RJ Barrett, Duke Tyus Battle, Syracuse Bennie Boatwright, USC Phil Booth, Villanova Ky Bowman, Boston College Clayton Custer, Loyola Chicago Mike Daum, South Dakota State Carsen Edwards, Purdue Jon Elmore, Marshall Daniel Gafford, Arkansas Darius Garland, Vanderbilt Kellan Grady, Davidson Quentin Grimes, Kansas Kyle Guy, Virginia Rui Hachimura, Gonzaga Ethan Happ, Wisconsin Markus Howard, Marquette Jalen Hudson, Florida De'Andre Hunter, Virginia Keldon Johnson, Kentucky Sagaba Konate, West Virginia

### Romeo Langford, Indiana

Dedric Lawson, Kansas Nassir Little, North Carolina Caleb Martin, Nevada Cody Martin, Nevada Charles Matthews, Michigan Luke Maye, North Carolina

### Juwan Morgan, Indiana

Jordan Murphy, Minnesota Zach Norvell Jr., Gonzaga James Palmer Jr., Nebraska Eric Paschall, Villanova Shamorie Ponds, St. John's Payton Pritchard, Oregon Cam Reddish, Duke Justin Robinson, Virginia Tech Chris Silva, South Carolina Killian Tillie, Gonzaga Reid Travis, Kentucky Dean Wade, Kansas State Nick Ward, Michigan State PJ Washington, Kentucky Tremont Waters, LSU Lindell Wigginton, Iowa State Kris Wilkes, UCLA Grant Williams, Tennessee Zion Williamson, Duke Cassius Winston, Michigan State



	INDIANA ALL-TIM		
1.	Calbert Cheaney	2,613*	1990-93
2.	Steve Alford	2,438	1984-87
3.	Don Schlundt	2,192	1952-55
4.	A.J. Guyton	2,100	1997-00
5.	Mike Woodson Kevin "Yogi" Ferrell	2,061 1,986	1977-80
6. 7.	Alan Henderson	1,979	2012-16 1992-95
7. 8.	Damon Bailey	1,741	1991-94
9.	Kent Benson	1,741	1974-77
10.	Christian Watford	1,730	2010-13
11.	Eric Anderson	1,715	1989-92
12.	Brian Evans	1,701	1993-96
13.	Scott May	1,593	1974-76
14.	Greg Graham	1,590	1990-93
15.	Randy Wittman	1,549	1979-83
16.	Archie Dees	1,546	1956-58
17.	Bracey Wright	1,498	2003-05
18.	D.J. White	1,447	2004-08
19.	Walt Bellamy	1,441	1959-61
20.	Ray Tolbert	1,427	1978-81
21. 22.	Robert Johnson Kirk Haston	1,413	2014-18
23.		1,406 1,401	1999-01 1961-63
24.	Jimmy Rayl Andrae Patterson	1,365	1995-98
25.	Uwe Blab	1,357	1982-85
26.	Verdell Jones III	1,347	2009-12
27.	Ted Kitchel	1,336	1979-83
28.	Jordan Hulls	1,318	2010-13
29.	Tom Bolyard	1,299	1961-63
30.	Joby Wright	1,272	1970-72
31.	Steve Green	1,265	1973-75
32.	Tom VanArsdale	1,252	1963-65
33.	Dick VanArsdale	1,240	1963-65
34.	James Blackmon Jr.	1,235	2015-17
35.	Steve Downing	1,220	1971-73
36. 37.	Tom Coverdale Jeff Newton	1,217 1,203	2000-03 2000-03
38.	Quinn Buckner	1,195	1973-76
39.	Cody Zeller	1,157	2011-13
40.	Will Sheehey	1,120	2011-14
41.	Victor Oladipo	1.117	2010-13
42.	Troy Williams	1,115	2013-16
43.	Marshall Strickland	1,106	2003-06
44.	Vernon Payne	1,101	1966-68
45.	Joe Cooke	1,099	1968-69
46.	Bob Leonard	1,098	1952-54
47.	Daryl Thomas	1,095	1984-87
48.	Rick Calloway	1,073	1986-88 1988-89
49. 50.	Jay Edwards Butch Joyner	1,038 1,030	1966-68
51.	Jared Jeffries	1,030	2001-02
52.	Matt Nover	978	1990-93
53.	Isiah Thomas	968	1980-81
54.	Luke Recker	954	1998-99
55	John Ritter	925	1971-73
56.	Wayne Radford	922	1975-78
57.	Neil Reed	920	1995-97
58.	Ken Johnson	919	1968-70
59.	John Laskowski	903	1973-75
60.	Pat Graham	890	1990-91,93-94
61.	Wally Choice	889	1954-56
62.	Michael Lewis	887 972	1997-00
63. <b>64.</b>	Jon P. McGlocklin Juwan Morgan	873 <b>866</b>	1963-65 <b>2015-Pres.</b>
U-4.	Roderick Wilmont	866	2003-07
		300	2000 07

ARCHIE MILLER RECO	RD WH '13-'14	EN
Controlling the tip Scoring first Leading at the half Trailing at the half Tied at the half Leading with 5:00 left Trailing with 5:00 left Trailing with 5:00 left In overtime Game decided by 1-5 points Game decided by 6-10 points Game decided by 11-15 points Game decided by 16+ points Vs. ranked opponents Vs. unranked opponents	thru '16-'17' W-L 41-8 55-7 75-6 21-25 6-1 85-5 14-27 3-0 4-2 34-15 18-9 19-5 31-3 6-4 95-27	<b>AT IU</b> W-L 8-3 8-6 16-6 3-8 0-1 16-0 3-13 0-1 1-1 5-3 2-6 1-2 11-4 2-7 17-8
REBOUNDING Out-rebounds opponent Out-rebounded by opponent Rebounds are even	66-11 32-19 4-2	17-5 2-9 0-1
TURNOVERS Forces more turnovers Commits more turnovers Turnovers are even	65-14 31-16 6-2	16-5 2-8 1-2
FIELD GOALS Shoots 50% or better Shoots between 40-49% Shoots below 40%	38-2 56-18 8-12	10-3 9-8 0-4
THREE-POINTERS Shoots better than 50% Shoots between 40-49% Shoots below 40%	15-3 36-3 51-26	2-0 4-1 13-14
OFFENSE Scores less than 60 points Scores 60-69 points Scores 70-79 points Scores 80+ points	12-9 21-14 34-8 35-1	0-4 2-7 7-3 10-1
DEFENSE Allows less than 60 points Allows 60-69 points Allows 70-79 points Allows 80+ points	43-1 30-11 23-12 6-8	8-0 4-2 5-7 2-6
BENCH SCORING Bench out-scores opponent Opponent bench scores more Bench scoring is even	67-11 34-21 0-0	13-10 5-5 1-0
FREE THROW SHOOTING Shoots 70% or better Shoots 60-69% Shoots less than 60%	44-13 39-9 16-10	9-3 3-8 7-4
DOUBLE FIGURE SCORING 0 in double figures 1 in double figures 2 in double figures 3 in double figures 4 in double figures 5+ in double figures	0-0 1-3 12-14 41-5 28-9 18-1	0-0 0-1 2-6 7-6 7-2 3-0
BY MONTH November December January February March	19-5 21-5 23-10 23-6 16-6	7-3 4-3 4-5 4-2 0-1
DAY OF THE WEEK Sunday Monday Tuesday Wednesday Thursday Friday Saturday	6-3 1-0 18-3 21-4 8-2 15-5 32-15	3-1 3-1 2-3 3-3 1-1 4-2 3-1

	ASSOCIATED PRESS TOP 25 (Nov. 12)					
RK	TEAM	RECORD	PTS			
1	Duke (48)	2-0	1,606			
2 3 4 5 6 7	Kansas (14)	1-0	1,571			
3	Gonzaga	2-0	1,478			
4	Virginia (2)	2-0	1,326			
5	Tennessee (1)	2-0	1,306			
6	Nevada	2-0	1,277			
/	North Carolina	2-0	1,260			
8	Villanova	2-0	1,139			
9 10	Auburn	2-0	1,132			
11	Kentucky Michigan State	1-1 1-1	1,054 919			
12	Kansas State	1-0	892			
13	Oregon	2-0	739			
14	Florida State	2-0	731			
15	Syracuse	2-0	673			
16	Virginia Tech	1-0	664			
17	Mississippi State	2-0	549			
18	Michigan	2-0	486			
19	Clemson	2-0	350			
20	UCLA	2-0	340			
21	TCU	2-0	323			
22	LSU	2-0	248			
23	Purdue	2-0	218			
24	Marquette	2-0	155			
25	Buffalo	2-0	154			
	rs receiving votes: We					
	Nebraska 41, Wiscon land 28, Notre Dame :					
	labama 11, Florida 9,					
	xas 6, Texas Tech 5,					
	na State 4, Loyola-C					
John'	s 2, Arizona 2, Marsh	all 2. South	ern Illinois 1.			
	sylvania 1, Furman 1, D					
	USA TODAY COA	CHES TO	P 25			
RK	(Oct.	RECORD	PTS			
1	Kansas (14)	0-0	771			
	Kentucky (12)	0-0	761			
3	Duke (4)	0-0	743			
4	Gonzaga (1)	0-0	699			
2 3 4 5	Virginia (1)	0-0	656			
6	Tennessee	0-0	613			
7	North Carolina	0-0	610			
8	Villanova	0-0	543			
9	Nevada	0-0	521			
10	Michigan St	0-0	486			
11	Kansas St	0-0	469			
12	Auburn	0-0	432			
13	West Virginia	0-0	343			
14	Syracuse	0-0	297			
15	Florida St	0-0	287			
16 17	Oregon	0-0	280			
17 18	Virginia Tech Michigan	0-0 0-0	272 265			
10	Michigan	0 0	200			

18 Michigan 0-0 265
19 Mississippi St 0-0 213
20 UCLA 0-0 202
21 TCU 0-0 153
22 Purdue 0-0 107
23 Clemson 0-0 106
24 Washington 0-0 75
25 Nebraska 0-0 67

Others receiving votes: LSU 65, Loyola (Chi) 61, Florida 52, *Indiana 34*, Marquette 34, NC State 30, Cincinnati 30, Alabama 28, Maryland 26, Louisville 10, Providence 10, Buffalo 7, USC 6, Arizona 5, Butler 5, UCF 5, Wisconsin 4, Notre Dame 4, Texas 4, Missouri 3, Baylor 2, Miami 2, St. John's 1, Vanderbilt 1



### **SPECIALTY STATS**

#### <u>Game</u> 2nd Off TO FB **Bench Paint** 25/9 30/8 51/22 Chicago St. 54/24 18/8 Montana St. 48/18 11/4 28/9 12/5 27/8 6/8 15/18 21/5 Marquette 50/32 28/25

### **STARTING LINEUPS**

Game	1	2	3	4	<u>5</u>
Chicago St.	Phinisee	Langford	McRoberts	Smith	Morgan
Montana St.	Phinisee	Langford	McRoberts	Smith	Morgan
Marquette	Phinisee	Langford	Durham	Smith	Morgan

### **INDIANA TEAM GAME-BY-GAME**

				Total		3-Point	ers	Free th	rows		Rebou	nds								
Opponent	Date	Score		fg-fga	pct	3fg-fga	pct	ft-fta	pct	off	def	tot	avg	pf	а	t/o	blk	stl	pts	avg
CHICAGO ST.	11/06/18	104-55	W	39-69	.565	7-21	.333	19-33	.576	16	36	52	52.0	19	20	13	5	12	104	104.0
MONTANA ST.	11/09/18	80-35	W	32-57	.561	6-21	.286	10-19	.526	8	32	40	46.0	17	22	14	5	10	80	92.0
MARQUETTE	11/14/18	96-73	W	35-55	.636	9-20	.450	17-23	.739	5	30	35	42.3	26	18	13	5	7	96	93.3
Indiana		280		106-181	.586	22-62	.355	46-75	.613	29	98	127	42.3	62	60	40	15	29	280	93.3
Opponents		163		58-174	.333	13-70	.186	34-57	.596	33	64	97	32.3	64	29	59	2	15	163	54.3

# **INDIANA OPPONENT GAME-BY-GAME**

				Total		3-Point	ers	Free th	rows		Rebou	nds								
Opponent	Date	Score		fg-fga	pct	3fg-fga	pct	ft-fta	pct	off	def	tot	avg	pf	а	t/o	blk	stl	pts	avg
CHICAGO ST.	11/06/18	104-55	W	19-60	.317	5-21	.238	12-21	.571	10	23	33	33.0	26	13	20	2	10	55	55.0
MONTANA ST.	11/09/18	80-35	W	14-55	.255	3-26	.115	4-10	.400	13	22	35	34.0	18	8	25	0	3	35	45.0
MARQUETTE	11/14/18	96-73	W	25-59	.424	5-23	.217	18-26	.692	10	19	29	32.3	20	8	14	0	2	73	54.3
Opponents		163		58-174	.333	13-70	.186	34-57	.596	33	64	97	32.3	64	29	59	2	15	163	54.3
Indiana		280		106-181	.586	22-62	.355	46-75	.613	29	98	127	42.3	62	60	40	15	29	280	93.3

# **GAME-BY-GAME COMPARISON**

Opponent	1st	2nd	Score	Mar	Total FG	FG Pct	3-Pointers	3FG Pct	Free Throws	FT Pct	Rebo	unds	Assist	T/Over	Block	Steal	Fouls
CHICAGO ST.	53/32	51/23	104-55	+49	39-69/19-60	.565/.317	7-21/5-21	.333/.238	19-33/12-21	.576/.571	52/33	+19	20/13	13/20	5/2	12/10	19/26
MONTANA ST.	43/19	37/16	80-35	+45	32-57/14-55	.561/.255	6-21/3-26	.286/.115	10-19/4-10	.526/.400	40/35	+5	22/8	14/25	5/0	10/3	17/18
MARQUETTE	47/34	49/39	96-73	+23	35-55/25-59	636/424	9-20/5-23	450/217	17-23/18-26	739/692	35/29	+6	18/8	13/14	5/0	7/2	26/20

Note: Game totals are displayed in the format TEAM/OPPONENT for each category



### **INDIANA SINGLE-GAME HIGHS**

POINTS	104		CHICAGO ST. (11/06/18)
	96		MARQUETTE (11/14/18)
	80		MONTANA ST. (11/09/18)
FIELD GOALS MADE	39		CHICAGO ST. (11/06/18)
FIELD GOAL ATTEMPTS	69		CHICAGO ST. (11/06/18)
FIELD GOAL PERCENTAGE	.636	(35-55)	MARQUETTE (11/14/18)
3 PT FIELD GOALS MADE	9		MARQUETTE (11/14/18)
3 PT FG ATTEMPTS	21		MONTANA ST. (11/09/18)
	21		CHICAGO ST. (11/06/18)
3 PT FG PERCENTAGE	.450	(9-20)	MARQUETTE (11/14/18)
FREE THROWS MADE	19		CHICAGO ST. (11/06/18)
FREE THROW ATTEMPTS	33		CHICAGO ST. (11/06/18)
FREE THROW PERCENTAGE	.739	(17-23)	MARQUETTE (11/14/18)
REBOUNDS	52		CHICAGO ST. (11/06/18)
ASSISTS	22		MONTANA ST. (11/09/18)
STEALS	12		CHICAGO ST. (11/06/18)
BLOCKED SHOTS	5		MARQUETTE (11/14/18)
	5		MONTANA ST. (11/09/18)
	5		CHICAGO ST. (11/06/18)
TURNOVERS	14		MONTANA ST. (11/09/18)
FOULS	26		MARQUETTE (11/14/18)

# **OPPONENT SINGLE-GAME HIGHS**

POINTS	73		MARQUETTE (11/14/18)
	55		CHICAGO ST. (11/06/18)
	35		MONTANA ST. (11/09/18)
FIELD GOALS MADE	25		MARQUETTE (11/14/18)
FIELD GOAL ATTEMPTS	60		CHICAGO ST. (11/06/18)
FIELD GOAL PERCENTAGE	.424	(25-59)	MARQUETTE (11/14/18)
3 PT FIELD GOALS MADE	5		MARQUETTE (11/14/18)
	5		CHICAGO ST. (11/06/18)
3 PT FG ATTEMPTS	26		MONTANA ST. (11/09/18)
3 PT FG PERCENTAGE	.238	(5-21)	CHICAGO ST. (11/06/18)
FREE THROWS MADE	18		MARQUETTE (11/14/18)
FREE THROW ATTEMPTS	26		MARQUETTE (11/14/18)
FREE THROW PERCENTAGE	.692	(18-26)	MARQUETTE (11/14/18)
REBOUNDS	35		MONTANA ST. (11/09/18)
ASSISTS	13		CHICAGO ST. (11/06/18)
STEALS	10		CHICAGO ST. (11/06/18)
BLOCKED SHOTS	2		CHICAGO ST. (11/06/18)
TURNOVERS	25		MONTANA ST. (11/09/18)
FOULS	26		CHICAGO ST. (11/06/18)

### INDIANA INDIVIDUAL GAME HIGHS

Points	22		Langford, Romeo vs Marquette (11/14/18)
	19		Langford, Romeo vs Chicago St. (11/06/18)
	16		Fitzner, Evan vs Marquette (11/14/18)
Field Goals Made	8		Langford,Romeo vs Marquette (11/14/18)
Field Goal Att.	15		Langford, Romeo vs Marquette (11/14/18)
FG Pct (min 5 made)	1.000	(6-6)	Morgan, Juwan vs Montana St. (11/09/18)
3-Point FG Made	4		Fitzner, Evan vs Marquette (11/14/18)
3-Point FG Att.	6		Green, Devonte vs Chicago St. (11/06/18)
3-Pt FG Pct (min 3 made)	1.000	(4-4)	Fitzner, Evan vs Marquette (11/14/18)
Free Throws Made	5		Davis, De'Ron vs Marquette (11/14/18)
	5		Langford, Romeo vs Marquette (11/14/18)
	5		Smith, Justin vs Chicago St. (11/06/18)
	5		Langford, Romeo vs Chicago St. (11/06/18)
Free Throw Att.	11		Langford, Romeo vs Chicago St. (11/06/18)
FT Pct (min 5 made)	.833	(5-6)	Davis, De'Ron vs Marquette (11/14/18)
Rebounds	11		Morgan, Juwan vs Montana St. (11/09/18)
Assists	8		Phinisee, Rob vs Marquette (11/14/18)
Steals	5		Phinisee, Rob vs Chicago St. (11/06/18)
Blocked Shots	3		Davis, De'Ron vs Montana St. (11/09/18)
Turnovers	4		Green, Devonte vs Chicago St. (11/06/18)
Fouls	4		Smith, Justin vs Marquette (11/14/18)
	4		Fitzner, Evan vs Marquette (11/14/18)
	4		Morgan, Juwan vs Marquette (11/14/18)
Minutes	35		Langford,Romeo vs Marquette (11/14/18)
	35		Durham, Aljami vs Marquette (11/14/18)
	27		Phinisee,Rob vs Marquette (11/14/18)
	26		Phinisee, Rob vs Montana St. (11/09/18)
	26		Langford, Romeo vs Chicago St. (11/06/18)
	26		Green, Devonte vs Chicago St. (11/06/18)

### OPPONENT INDIVIDUAL GAME HIGHS

Points	18	
	18	
	18	
Field Goals Made	7	
Field Goal Att.	18	
FG Pct (min 5 made)	.667	(6-9
3-Point FG Made	3	
3-Point FG Att.	10	
3-Pt FG Pct (min 3 made)	.500	(3-6
Free Throws Made	5	
	5	
	5	
Free Throw Att.	6	
	6	
FT Pct (min 5 made)	1.000	(5-5
Rebounds	7	
	7	
Assists	6	
Steals	2	
	2	
	2	
	2	
	2	
Blocked Shots	1	
	1	
Turnovers	5	
	5	
Fouls	5	
	5	

Joey Hauser vs Marquette (11/14/18) Markus Howard vs Marquette (11/14/18) Sam Hauser vs Marquette (11/14/18) Sam Hauser vs Marquette (11/14/18) Sam Hauser vs Marquette (11/14/18) Joey Hauser vs Marquette (11/14/18) Travon Bell vs Chicago St. (11/06/18) Sam Hauser vs Marquette (11/14/18) Travon Bell vs Chicago St. (11/06/18) Markus Howard vs Marquette (11/14/18) Joey Hauser vs Marquette (11/14/18) Anthony Harris vs Chicago St. (11/06/18) Markus Howard vs Marquette (11/14/18) Anthony Harris vs Chicago St. (11/06/18) Joey Hauser vs Marquette (11/14/18) Jamal Cain vs Marquette (11/14/18) Devin Kirby vs Montana St. (11/09/18) Rob Shaw vs Chicago St. (11/06/18) Tyler Hall vs Montana St. (11/09/18) Ken Odiase vs Chicago St. (11/06/18) Travon Bell vs Chicago St. (11/06/18) Delshon Strickland vs Chicago St. (11/06/18) Anthony Harris vs Chicago St. (11/06/18) Patrick Szpir vs Chicago St. (11/06/18) Ken Odiase vs Chicago St. (11/06/18) Tyler Hall vs Montana St. (11/09/18) Delshon Strickland vs Chicago St. (11/06/18) Sam Neumann vs Montana St. (11/09/18) Christian Jacob vs Chicago St. (11/06/18)



# THE LAST TIME...

TEAM	TEAM ASSISTS
IU ranked in A.P. top 25:	Had 20-29 assists:22, vs. Montana St., 11/9/18
IU ranked in Coaches' top 25:25th, January 2, 2017	Had 30 or more assists:
Played A.P. No. 1 team:	TEAM DI COVED CUICTO
Defeated A.P. No. 1 team:	TEAM BLOCKED SHOTS
Defeated team ranked 2-10 by A.P.:	Had 10 or more blocked shots:10, vs. Tennessee Tech, 12/21/17
Defeated A.P. top 25 on the road:	TEAM STEALS
Defeated A.P. top 10 on the road:	Had 10 or more steals:10 vs. Montana St., 11/9/18
Defeated A.P. Top 25 on neutral site: 12/16/17 vs. Notre Dame (18) W, 80-77 OT	Had 15 or more steals:
	25, 75, 6, 6, 6, 6, 6, 6, 6, 6, 6, 6, 6, 6, 6,
· · · · · · · · · · · · · · · · · · ·	TEAM TURNOVERS
<u>INDIANA INDIVIDUALS</u>	Had Less than 10 Turnovers:
Had a triple-double:Steve Downing - 28 pts., 17 rebs., 10 blks., vs. Michigan,	
2/23/71	MISCELLANEOUS
Had a double-double: Juwan Morgan vs. Montana St., 14 points and 11 rebounds,	Three IU players had a double-double in the same game:
Had 30+ points and 10+ reb.: Juwan Morgan vs. Notre Dame, 34 points, 11 rebounds,	Thomas Bryant (31p, 11r), Robert Johnson (27p, 11r) and Devonte Green (10p, 10r)
	IU player had double digit assists in consecutive games:
Five players in double figures:Romeo Langford (22), Evan Fitzner (16),	Jamal Meeks (12/1/90 – 12 assists and 12/4/90 – 11 assists)
Juwan Morgan (13), Aljami Durham (13), Rob Phinisee (12) vs. Marquette, 11/14/18	(======================================
Six players in double figures:James Blackmon Jr. (33), Thomas Bryant (13)	IU player scored 30 points in consecutive games:November 20 and 24, 2007
	Eric Gordon, (30 points vs. UNC-Wilmington, 31 points vs. Illinois State)
Scored 30-39 points:	IU player scored 30 points or more in 4 straight games:
Scored 40-49 points:	
Three players scored 20 or more points in the same game:	IU player had 20 points and 20 rebounds in a game:1/8/08
Scored 20 points in a half20 (1st half), James Blackmon, Jr, vs. UMass Lowell, 11/16/16	D.J. White: 21 points, 22 rebounds at Michigan
Perfect from field (5 att)	·
Perfect beyond 3-point line (5 att.): 5-5, Robert Johnson vs, IPFW, 12/9/15	Three players with 10+ rebounds in same game:2/1/17
Perfect at FT line (10 att.):10-10, Juwan Morgan vs. Arkansas State, 11/22/17	Thomas Bryant (11), Robert Johnson (11), Devonte Green (10) vs. Penn State
Had 20+ Rebounds:	
Had 15-19 Rebounds:	IU player made 10 consecutive 3-pointers:
Had 10 or more assists:	Robert Vaden (12 straight over 3 games)
Had 6 or more steals:	IU played OT:12/16/17 vs. Notre Dame, W, 80-77
Tiad 3 of Thore blocked shots	lo played of
TEAM FIELD GOAL SHOOTING	IU played 20T:
Shot 50 percent or better:	
Shot 60 percent or better:	IU played 30T:2/11/17 vs. Penn State, W, 110-102 (2nd-ever 30T game)
Shot 70 percent or better: 706 (26.51) vs. Mount St. Mary's 12 (10./12	
Shot 70 percent or better:	l
Made 30-39 field goals:	IU shot 60 percent from the floor in a half:11/14/18 vs. Marquette
Made 30-39 field goals:       35 vs. Marquette, 11/14/18         Made 40-49 field goals:       41, vs. Penn State, 2/1/17	IU shot 60 percent from the floor in a half:
Made 30-39 field goals:       35 vs. Marquette, 11/14/18         Made 40-49 field goals:       41, vs. Penn State, 2/1/17         Made 50 or more field goals:       52, vs. South Dakota, 11/27/76	
Made 30-39 field goals:         35 vs. Marquette, 11/14/18           Made 40-49 field goals:         41, vs. Penn State, 2/1/17           Made 50 or more field goals:         52, vs. South Dakota, 11/27/76           Attempted 70-79 field goals:         75, at Minnesota, 2/15/17	IU shot 70 percent from the floor in a half:11/30/15 vs. Alcorn State
Made 30-39 field goals:         35 vs. Marquette, 11/14/18           Made 40-49 field goals:         41, vs. Penn State, 2/1/17           Made 50 or more field goals:         52, vs. South Dakota, 11/27/76           Attempted 70-79 field goals:         .75, at Minnesota, 2/15/17           Attempted 80-89 field goals:         .83, vs. Buffalo, 12/10/99           Attempted 90 or more field goals:         .92, vs. lowa, 1/11/75	IU shot 70 percent from the floor in a half:
Made 30-39 field goals:         35 vs. Marquette, 11/14/18           Made 40-49 field goals:         41, vs. Penn State, 2/1/17           Made 50 or more field goals:         52, vs. South Dakota, 11/27/76           Attempted 70-79 field goals:         75, at Minnesota, 2/15/17           Attempted 80-89 field goals:         83, vs. Buffalo, 12/10/99           Attempted 90 or more field goals:         92, vs. Iowa, 1/11/75           Shot 60+ percent in consecutive games:         (.667) vs. Delaware State, 12/19/16	IU shot 70 percent from the floor in a half:
Made 30-39 field goals:         35 vs. Marquette, 11/14/18           Made 40-49 field goals:         41, vs. Penn State, 2/1/17           Made 50 or more field goals:         52, vs. South Dakota, 11/27/76           Attempted 70-79 field goals:         .75, at Minnesota, 2/15/17           Attempted 80-89 field goals:         .83, vs. Buffalo, 12/10/99           Attempted 90 or more field goals:         .92, vs. lowa, 1/11/75	IU shot 70 percent from the floor in a half:11/30/15 vs. Alcorn State
Made 30-39 field goals:         35 vs. Marquette, 11/14/18           Made 40-49 field goals:         41, vs. Penn State, 2/1/17           Made 50 or more field goals:         52, vs. South Dakota, 11/27/76           Attempted 70-79 field goals:         75, at Minnesota, 2/15/17           Attempted 80-89 field goals:         83, vs. Buffalo, 12/10/99           Attempted 90 or more field goals:         92, vs. lowa, 1/11/75           Shot 60+ percent in consecutive games:         (.667) vs. Delaware State, 12/19/16           (.600) vs. Austin Peay, 12/22/16	IU shot 70 percent from the floor in a half:
Made 30-39 field goals:       35 vs. Marquette, 11/14/18         Made 40-49 field goals:       41, vs. Penn State, 2/1/17         Made 50 or more field goals:       52, vs. South Dakota, 11/27/76         Attempted 70-79 field goals:       75, at Minnesota, 2/15/17         Attempted 80-89 field goals:       83, vs. Buffalo, 12/10/99         Attempted 90 or more field goals:       92, vs. lowa, 1/11/75         Shot 60+ percent in consecutive games:       (.667) vs. Delaware State, 12/19/16         TEAM 3-POINT SHOOTING	IU shot 70 percent from the floor in a half:
Made 30-39 field goals:       35 vs. Marquette, 11/14/18         Made 40-49 field goals:       41, vs. Penn State, 2/1/17         Made 50 or more field goals:       52, vs. South Dakota, 11/27/76         Attempted 70-79 field goals:       75, at Minnesota, 2/15/17         Attempted 80-89 field goals:       83, vs. Buffalo, 12/10/99         Attempted 90 or more field goals:       92, vs. lowa, 1/11/75         Shot 60+ percent in consecutive games:       (.667) vs. Delaware State, 12/19/16         (.600) vs. Austin Peay, 12/22/16         TEAM 3-POINT SHOOTING         Shot 50 percent or better:       58.3 (14-24), at lowa, 2/17/18         Shot 60 percent or better:       600 (12-20), vs. lowa (BTT), 3/9/17	IU shot 70 percent from the floor in a half:
Made 30-39 field goals:         35 vs. Marquette, 11/14/18           Made 40-49 field goals:         41, vs. Penn State, 2/1/17           Made 50 or more field goals:         52, vs. South Dakota, 11/27/76           Attempted 70-79 field goals:         75, at Minnesota, 2/15/17           Attempted 80-89 field goals:         83, vs. Buffalo, 12/10/99           Attempted 90 or more field goals:         92, vs. lowa, 1/11/75           Shot 60+ percent in consecutive games:         (.667) vs. Delaware State, 12/19/16           TEAM 3-POINT SHOOTING           Shot 50 percent or better:         .58.3 (14-24), at lowa, 2/17/18           Shot 60 percent or better:         .600 (12-20), vs. lowa (BTT), 3/9/17           Shot 70 percent or better:         .750 (9-12), vs. Mt. St. Mary's, 12/19/12	IU shot 70 percent from the floor in a half:
Made 30-39 field goals:         35 vs. Marquette, 11/14/18           Made 40-49 field goals:         41, vs. Penn State, 2/1/17           Made 50 or more field goals:         52, vs. South Dakota, 11/27/76           Attempted 70-79 field goals:         75, at Minnesota, 2/15/17           Attempted 80-89 field goals:         83, vs. Buffalo, 12/10/99           Attempted 90 or more field goals:         92, vs. lowa, 1/11/75           Shot 60+ percent in consecutive games:         (.667) vs. Delaware State, 12/19/16           TEAM 3-POINT SHOOTING           Shot 50 percent or better:         58.3 (14-24), at lowa, 2/17/18           Shot 60 percent or better:         600 (12-20), vs. lowa (BTT), 3/9/17           Shot 70 percent or better:         750 (9-12), vs. Mt. St. Mary's, 12/19/12           Shot 80 percent or better:         889 (8-9), vs. San Francisco, 12/20/98	IU shot 70 percent from the floor in a half:
Made 30-39 field goals:         35 vs. Marquette, 11/14/18           Made 40-49 field goals:         41, vs. Penn State, 2/1/17           Made 50 or more field goals:         52, vs. South Dakota, 11/27/76           Attempted 70-79 field goals:         75, at Minnesota, 2/15/17           Attempted 80-89 field goals:         83, vs. Buffalo, 12/10/99           Attempted 90 or more field goals:         92, vs. lowa, 1/11/75           Shot 60+ percent in consecutive games:         (.667) vs. Delaware State, 12/19/16           TEAM 3-POINT SHOOTING           Shot 50 percent or better:         58.3 (14-24), at lowa, 2/17/18           Shot 60 percent or better:         600 (12-20), vs. lowa (BTT), 3/9/17           Shot 70 percent or better:         750 (9-12), vs. Mt. St. Mary's, 12/19/12           Shot 80 percent or better:         889 (8-9), vs. San Francisco, 12/20/98           Made 10 or more 3-point field goals:         14, at lowa, 2/17/18	IU shot 70 percent from the floor in a half:
Made 30-39 field goals:         35 vs. Marquette, 11/14/18           Made 40-49 field goals:         41, vs. Penn State, 2/1/17           Made 50 or more field goals:         52, vs. South Dakota, 11/27/76           Attempted 70-79 field goals:         75, at Minnesota, 2/15/17           Attempted 80-89 field goals:         83, vs. Buffalo, 12/10/99           Attempted 90 or more field goals:         92, vs. lowa, 1/11/75           Shot 60+ percent in consecutive games:         (.667) vs. Delaware State, 12/19/16           TEAM 3-POINT SHOOTING           Shot 50 percent or better:         58.3 (14-24), at lowa, 2/17/18           Shot 60 percent or better:         600 (12-20), vs. lowa (BTT), 3/9/17           Shot 70 percent or better:         750 (9-12), vs. Mt. St. Mary's, 12/19/12           Shot 80 percent or better:         889 (8-9), vs. San Francisco, 12/20/98           Made 10 or more 3-point field goals:         14, at lowa, 2/17/18           Made 15 or more 3-point field goals:         15, vs. Austin Peay, 12/22/16	IU shot 70 percent from the floor in a half:
Made 30-39 field goals:         35 vs. Marquette, 11/14/18           Made 40-49 field goals:         41, vs. Penn State, 2/1/17           Made 50 or more field goals:         .52, vs. South Dakota, 11/27/76           Attempted 70-79 field goals:         .75, at Minnesota, 2/15/17           Attempted 80-89 field goals:         .83, vs. Buffalo, 12/10/99           Attempted 90 or more field goals:         .92, vs. lowa, 1/11/75           Shot 60+ percent in consecutive games:         .(.667) vs. Delaware State, 12/19/16	IU shot 70 percent from the floor in a half:
Made 30-39 field goals:         35 vs. Marquette, 11/14/18           Made 40-49 field goals:         41, vs. Penn State, 2/1/17           Made 50 or more field goals:         52, vs. South Dakota, 11/27/76           Attempted 70-79 field goals:         75, at Minnesota, 2/15/17           Attempted 80-89 field goals:         83, vs. Buffalo, 12/10/99           Attempted 90 or more field goals:         92, vs. lowa, 1/11/75           Shot 60+ percent in consecutive games:         (.667) vs. Delaware State, 12/19/16           TEAM 3-POINT SHOOTING           Shot 50 percent or better:         58.3 (14-24), at lowa, 2/17/18           Shot 60 percent or better:         600 (12-20), vs. lowa (BTT), 3/9/17           Shot 70 percent or better:         750 (9-12), vs. Mt. St. Mary's, 12/19/12           Shot 80 percent or better:         889 (8-9), vs. San Francisco, 12/20/98           Made 10 or more 3-point field goals:         14, at lowa, 2/17/18           Made 15 or more 3-point field goals:         15, vs. Austin Peay, 12/22/16	IU shot 70 percent from the floor in a half:
Made 30-39 field goals:         35 vs. Marquette, 11/14/18           Made 40-49 field goals:         41, vs. Penn State, 2/1/17           Made 50 or more field goals:         52, vs. South Dakota, 11/27/76           Attempted 70-79 field goals:         75, at Minnesota, 2/15/17           Attempted 80-89 field goals:         83, vs. Buffalo, 12/10/99           Attempted 90 or more field goals:         92, vs. lowa, 1/11/75           Shot 60+ percent in consecutive games:         (.667) vs. Delaware State, 12/19/16           TEAM 3-POINT SHOOTING           Shot 50 percent or better:         .58,3 (14-24), at lowa, 2/17/18           Shot 60 percent or better:         .600 (12-20), vs. lowa (BTT), 3/9/17           Shot 70 percent or better:         .750 (9-12), vs. Mt. St. Mary's, 12/19/12           Shot 80 percent or better:         .889 (8-9), vs. San Francisco, 12/20/98           Made 10 or more 3-point field goals:         .14, at lowa, 2/17/18           Made 15 or more 3-point field goals:         .15, vs. Austin Peay, 12/22/16           Attempted 20-29 3-point field goals:         .20, vs. Marquette, 11/14/18           Attempted 30-39 3-point field goals:         .31, vs. Kansas, 11/11/16	IU shot 70 percent from the floor in a half:
Made 30-39 field goals:       35 vs. Marquette, 11/14/18         Made 40-49 field goals:       41, vs. Penn State, 2/1/17         Made 50 or more field goals:       52, vs. South Dakota, 11/27/76         Attempted 70-79 field goals:       75, at Minnesota, 2/15/17         Attempted 80-89 field goals:       83, vs. Buffalo, 12/10/99         Attempted 90 or more field goals:       92, vs. lowa, 1/11/75         Shot 60+ percent in consecutive games:       (.667) vs. Delaware State, 12/19/16         (.600) vs. Austin Peay, 12/22/16       TEAM 3-POINT SHOOTING         Shot 50 percent or better:       58.3 (14-24), at lowa, 2/17/18         Shot 60 percent or better:       500 (12-20), vs. lowa (BTT), 3/9/17         Shot 70 percent or better:       750 (9-12), vs. Mt. St. Mary's, 12/19/12         Shot 80 percent or better:       889 (8-9), vs. San Francisco, 12/20/98         Made 10 or more 3-point field goals:       14, at lowa, 2/17/18         Made 15 or more 3-point field goals:       15, vs. Austin Peay, 12/22/16         Attempted 20-29 3-point field goals:       20, vs. Marquette, 11/14/18         Attempted 30-39 3-point field goals:       31, vs. Kansas, 11/11/16         TEAM FREE THROW SHOOTING         Shot 80 percent or better:       818 (18-22) vs. Penn State 1/9/18	IU shot 70 percent from the floor in a half:
Made 30-39 field goals:         35 vs. Marquette, 11/14/18           Made 40-49 field goals:         41, vs. Penn State, 2/1/17           Made 50 or more field goals:         52, vs. South Dakota, 11/27/76           Attempted 70-79 field goals:         75, at Minnesota, 2/15/17           Attempted 80-89 field goals:         83, vs. Buffalo, 12/10/99           Attempted 90 or more field goals:         92, vs. lowa, 1/11/75           Shot 60+ percent in consecutive games:         (.667) vs. Delaware State, 12/19/16           TEAM 3-POINT SHOOTING           Shot 50 percent or better:         58.3 (14-24), at lowa, 2/17/18           Shot 60 percent or better:         600 (12-20), vs. lowa (BTT), 3/9/17           Shot 70 percent or better:         750 (9-12), vs. Mt. St. Mary's, 12/19/12           Shot 80 percent or better:         889 (8-9), vs. San Francisco, 12/20/98           Made 10 or more 3-point field goals:         14, at lowa, 2/17/18           Made 15 or more 3-point field goals:         15, vs. Austin Peay, 12/22/16           Attempted 20-29 3-point field goals:         20, vs. Marquette, 11/14/18           Attempted 30-39 3-point field goals:         31, vs. Kansas, 11/11/16           TEAM FREE THROW SHOOTING           Shot 80 percent or better:         818 (18-22), vs. Penn State, 1/9/18           Shot 90 percent or better:         900 (9-10), at	IU shot 70 percent from the floor in a half:
Made 30-39 field goals:         35 vs. Marquette, 11/14/18           Made 40-49 field goals:         41, vs. Penn State, 2/1/17           Made 50 or more field goals:         52, vs. South Dakota, 11/27/76           Attempted 70-79 field goals:         75, at Minnesota, 2/15/17           Attempted 80-89 field goals:         83, vs. Buffalo, 12/10/99           Attempted 90 or more field goals:         92, vs. lowa, 1/11/75           Shot 60+ percent in consecutive games:         (.667) vs. Delaware State, 12/19/16           TEAM 3-POINT SHOOTING           Shot 50 percent or better:         58.3 (14-24), at lowa, 2/17/18           Shot 60 percent or better:         600 (12-20), vs. lowa (BTT), 3/9/17           Shot 70 percent or better:         750 (9-12), vs. Mt. St. Mary's, 12/19/12           Shot 80 percent or better:         889 (8-9), vs. San Francisco, 12/20/98           Made 10 or more 3-point field goals:         14, at lowa, 2/17/18           Made 15 or more 3-point field goals:         15, vs. Austin Peay, 12/22/16           Attempted 20-29 3-point field goals:         20, vs. Marquette, 11/14/18           Attempted 30-39 3-point field goals:         31, vs. Kansas, 11/11/16           TEAM FREE THROW SHOOTING           Shot 80 percent or better:         818 (18-22), vs. Penn State, 1/9/18           Shot 90 percent or better:         900 (9-10), at	IU shot 70 percent from the floor in a half:
Made 30-39 field goals:         35 vs. Marquette, 11/14/18           Made 40-49 field goals:         41, vs. Penn State, 2/1/17           Made 50 or more field goals:         52, vs. South Dakota, 11/27/76           Attempted 70-79 field goals:         75, at Minnesota, 2/15/17           Attempted 80-89 field goals:         83, vs. Buffalo, 12/10/99           Attempted 90 or more field goals:         92, vs. lowa, 1/11/75           Shot 60+ percent in consecutive games:         (.667) vs. Delaware State, 12/19/16           TEAM 3-POINT SHOOTING           Shot 50 percent or better:         58,3 (14-24), at lowa, 2/17/18           Shot 50 percent or better:         600 (12-20), vs. lowa (BTT), 3/9/17           Shot 70 percent or better:         750 (9-12), vs. Mt. St. Mary's, 12/19/12           Shot 80 percent or better:         889 (8-9), vs. San Francisco, 12/20/98           Made 10 or more 3-point field goals:         14, at lowa, 2/17/18           Made 15 or more 3-point field goals:         15, vs. Austin Peay, 12/22/16           Attempted 20-29 3-point field goals:         20, vs. Marquette, 11/14/18           Attempted 30-39 3-point field goals:         31, vs. Kansas, 11/11/16           TEAM FREE THROW SHOOTING           Shot 80 percent or better:         818 (18-22), vs. Penn State, 1/9/18           Shot 90 percent or better:         900 (9-10), at	IU shot 70 percent from the floor in a half:
Made 30-39 field goals:         35 vs. Marquette, 11/14/18           Made 40-49 field goals:         41, vs. Penn State, 2/1/17           Made 50 or more field goals:         .52, vs. South Dakota, 11/27/76           Attempted 70-79 field goals:         .75, at Minnesota, 2/15/17           Attempted 80-89 field goals:         .83, vs. Buffalo, 12/10/99           Attempted 90 or more field goals:         .92, vs. lowa, 1/11/75           Shot 60+ percent in consecutive games:         .(.667) vs. Delaware State, 12/19/16           TEAM 3-POINT SHOOTING           Shot 50 percent or better:         .58.3 (14-24), at lowa, 2/17/18           Shot 60 percent or better:         .58.3 (14-24), at lowa, 2/17/18           Shot 70 percent or better:         .58.3 (14-24), at lowa, 2/17/18           Shot 80 percent or better:         .750 (9-12), vs. Mt. St. Mary's, 12/19/12           Shot 80 percent or better:         .889 (8-9), vs. San Francisco, 12/20/98           Made 15 or more 3-point field goals:         .15, vs. Austin Peay, 12/22/16           Attempted 20-29 3-point field goals:         .15, vs. Austin Peay, 12/22/16           Attempted 30-39 3-point field goals:         .31, vs. Kansas, 11/11/16           TEAM FREE THROW SHOOTING           Shot 80 percent or better:         .818 (18-22), vs. Penn State, 1/9/18           Shot 90 percent or better:         .900	IU shot 70 percent from the floor in a half:
Made 30-39 field goals:         35 vs. Marquette, 11/14/18           Made 40-49 field goals:         41, vs. Penn State, 2/1/17           Made 50 or more field goals:         52, vs. South Dakota, 11/27/76           Attempted 70-79 field goals:         75, at Minnesota, 2/15/17           Attempted 80-89 field goals:         83, vs. Buffalo, 12/10/99           Attempted 90 or more field goals:         92, vs. lowa, 1/11/75           Shot 60+ percent in consecutive games:         (.667) vs. Delaware State, 12/19/16           TEAM 3-POINT SHOOTING           Shot 50 percent or better:         58.3 (14-24), at lowa, 2/17/18           Shot 60 percent or better:         600 (12-20), vs. lowa (BTT), 3/9/17           Shot 70 percent or better:         750 (9-12), vs. Mt. St. Mary's, 12/19/12           Shot 80 percent or better:         889 (8-9), vs. San Francisco, 12/20/98           Made 10 or more 3-point field goals:         14, at lowa, 2/17/18           Made 15 or more 3-point field goals:         15, vs. Austin Peay, 12/22/16           Attempted 20-29 3-point field goals:         20, vs. Marquette, 11/4/18           Attempted 30-39 3-point field goals:         31, vs. Kansas, 11/11/16           TEAM FREE THROW SHOOTING           Shot 80 percent or better:         818 (18-22), vs. Penn State, 1/9/18           Shot 90 percent or better:         900 (9-10), at W	IU shot 70 percent from the floor in a half:
Made 30-39 field goals:         35 vs. Marquette, 11/14/18           Made 40-49 field goals:         41, vs. Penn State, 2/1/17           Made 50 or more field goals:         .52, vs. South Dakota, 11/27/76           Attempted 70-79 field goals:         .75, at Minnesota, 2/15/17           Attempted 80-89 field goals:         .83, vs. Buffalo, 12/10/99           Attempted 90 or more field goals:         .92, vs. lowa, 1/11/75           Shot 60+ percent in consecutive games:         .(.667) vs. Delaware State, 12/19/16           TEAM 3-POINT SHOOTING           Shot 50 percent or better:         .58.3 (14-24), at lowa, 2/17/18           Shot 60 percent or better:         .58.3 (14-24), at lowa, 2/17/18           Shot 70 percent or better:         .58.3 (14-24), at lowa, 2/17/18           Shot 80 percent or better:         .750 (9-12), vs. Mt. St. Mary's, 12/19/12           Shot 80 percent or better:         .889 (8-9), vs. San Francisco, 12/20/98           Made 15 or more 3-point field goals:         .15, vs. Austin Peay, 12/22/16           Attempted 20-29 3-point field goals:         .15, vs. Austin Peay, 12/22/16           Attempted 30-39 3-point field goals:         .31, vs. Kansas, 11/11/16           TEAM FREE THROW SHOOTING           Shot 80 percent or better:         .818 (18-22), vs. Penn State, 1/9/18           Shot 90 percent or better:         .900	IU shot 70 percent from the floor in a half:
Made 30-39 field goals:         35 vs. Marquette, 11/14/18           Made 40-49 field goals:         41, vs. Penn State, 2/1/17           Made 50 or more field goals:         52, vs. South Dakota, 11/27/76           Attempted 70-79 field goals:         75, at Minnesota, 2/15/17           Attempted 80-89 field goals:         83, vs. Buffalo, 12/10/99           Attempted 90 or more field goals:         92, vs. lowa, 1/11/75           Shot 60+ percent in consecutive games:         (.667) vs. Delaware State, 12/19/16           TEAM 3-POINT SHOOTING           Shot 50 percent or better:         58.3 (14-24), at lowa, 2/17/18           Shot 60 percent or better:         58.3 (14-24), at lowa, 2/17/18           Shot 70 percent or better:         750 (9-12), vs. lowa (BTT), 3/9/17           Shot 80 percent or better:         889 (8-9), vs. San Francisco, 12/20/98           Made 10 or more 3-point field goals:         14, at lowa, 2/17/18           Made 15 or more 3-point field goals:         15, vs. Austin Peay, 12/22/16           Attempted 20-29 3-point field goals:         20, vs. Marquette, 11/14/18           Attempted 30-39 3-point field goals:         31, vs. Kansas, 11/11/16           TEAM FREE THROW SHOOTING           Shot 80 percent or better:         818 (18-22), vs. Penn State, 1/9/18           Shot 90 percent or better:         900 (9-10), at Wisconsin,	IU shot 70 percent from the floor in a half:
Made 30-39 field goals:         35 vs. Marquette, 11/14/18           Made 40-49 field goals:         41, vs. Penn State, 2/1/17           Made 50 or more field goals:         52, vs. South Dakota, 11/27/76           Attempted 70-79 field goals:         75, at Minnesota, 2/15/17           Attempted 80-89 field goals:         83, vs. Buffalo, 12/10/99           Attempted 90 or more field goals:         92, vs. lowa, 1/11/75           Shot 60+ percent in consecutive games:         (.667) vs. Delaware State, 12/19/16           (.600) vs. Austin Peay, 12/22/16         TEAM 3-POINT SHOOTING           Shot 50 percent or better:         58.3 (14-24), at lowa, 2/17/18           Shot 60 percent or better:         600 (12-20), vs. lowa (BTT), 3/9/17           Shot 70 percent or better:         750 (9-12), vs. Mt. St. Mary's, 12/19/12           Shot 80 percent or better:         889 (8-9), vs. San Francisco, 12/20/98           Made 10 or more 3-point field goals:         15, vs. Austin Peay, 12/22/16           Attempted 20-29 3-point field goals:         15, vs. Austin Peay, 12/22/16           Attempted 30-39 3-point field goals:         20, vs. Marquette, 11/14/18           Attempted 30-39 3-point field goals:         31, vs. Kansas, 11/11/16           TEAM FREE THROW SHOOTING           Shot 80 percent or better:         818 (18-22), vs. Penn State, 11/9/18           Shot 90 per	IU shot 70 percent from the floor in a half:
Made 30-39 field goals:         35 vs. Marquette, 11/14/18           Made 40-49 field goals:         41, vs. Penn State, 2/1/17           Made 50 or more field goals:         52, vs. South Dakota, 11/27/76           Attempted 70-79 field goals:         75, at Minnesota, 2/15/17           Attempted 80-89 field goals:         83, vs. Buffalo, 12/10/99           Attempted 90 or more field goals:         92, vs. lowa, 1/11/75           Shot 60+ percent in consecutive games:         (.667) vs. Delaware State, 12/19/16           TEAM 3-POINT SHOOTING           Shot 50 percent or better:         58.3 (14-24), at lowa, 2/17/18           Shot 60 percent or better:         58.3 (14-24), at lowa, 2/17/18           Shot 70 percent or better:         750 (9-12), vs. lowa (BTT), 3/9/17           Shot 80 percent or better:         889 (8-9), vs. San Francisco, 12/20/98           Made 10 or more 3-point field goals:         14, at lowa, 2/17/18           Made 15 or more 3-point field goals:         15, vs. Austin Peay, 12/22/16           Attempted 20-29 3-point field goals:         20, vs. Marquette, 11/14/18           Attempted 30-39 3-point field goals:         31, vs. Kansas, 11/11/16           TEAM FREE THROW SHOOTING           Shot 80 percent or better:         818 (18-22), vs. Penn State, 1/9/18           Shot 90 percent or better:         900 (9-10), at Wisconsin,	IU shot 70 percent from the floor in a half:
Made 30-39 field goals:         35 vs. Marquette, 11/14/18           Made 40-49 field goals:         41, vs. Penn State, 2/1/17           Made 50 or more field goals:         52, vs. South Dakota, 11/27/76           Attempted 70-79 field goals:         75, at Minnesota, 2/15/17           Attempted 80-89 field goals:         92, vs. lowa, 1/11/75           Shot 60+ percent in consecutive games:         (.667) vs. Delaware State, 12/19/16           TEAM 3-POINT SHOOTING           Shot 50 percent or better:         58.3 (14-24), at lowa, 2/17/18           Shot 50 percent or better:         600 (12-20), vs. lowa (BTT), 3/9/17           Shot 70 percent or better:         750 (9-12), vs. Mt. St. Mary's, 12/19/12           Shot 80 percent or better:         889 (8-9), vs. San Francisco, 12/20/98           Made 10 or more 3-point field goals:         14, at lowa, 2/17/18           Made 15 or more 3-point field goals:         15, vs. Austin Peay, 12/22/16           Attempted 20-29 3-point field goals:         20, vs. Marquette, 11/14/18           Attempted 30-39 3-point field goals:         31, vs. Kansas, 11/11/16           TEAM FREE THROW SHOOTING           Shot 80 percent or better:         818 (18-22), vs. Penn State, 1/9/18           Shot 90 percent or better:         900 (9-10), at Wisconsin, 1/2/18           Shot 100 percent:         1.000 (7-7), at Illinois	IU shot 70 percent from the floor in a half:
Made 30-39 field goals:         35 vs. Marquette, 11/14/18           Made 40-49 field goals:         41, vs. Penn State, 2/1/17           Made 50 or more field goals:         52, vs. South Dakota, 11/27/76           Attempted 70-79 field goals:         75, at Minnesota, 2/15/17           Attempted 80-89 field goals:         83, vs. Buffalo, 12/10/99           Attempted 90 or more field goals:         92, vs. lowa, 1/11/75           Shot 60+ percent in consecutive games:         (.667) vs. Delaware State, 12/19/16           TEAM 3-POINT SHOOTING           Shot 50 percent or better:         58.3 (14-24), at lowa, 2/17/18           Shot 60 percent or better:         58.3 (14-24), at lowa, 2/17/18           Shot 50 percent or better:         500 (12-20), vs. lowa (BTT), 3/9/17           Shot 70 percent or better:         750 (9-12), vs. Mt. St. Mary's, 12/19/12           Shot 80 percent or better:         889 (8-9), vs. San Francisco, 12/20/98           Made 10 or more 3-point field goals:         14, at lowa, 2/17/18           Made 15 or more 3-point field goals:         15, vs. Austin Peay, 12/22/16           Attempted 20-29 3-point field goals:         20, vs. Marquette, 11/14/18           Attempted 30-39 3-point field goals:         31, vs. Kansas, 11/11/16           TEAM FREE THROW SHOOTING           Shot 80 percent or better:         818 (18-22), vs. Pen	IU shot 70 percent from the floor in a half:
Made 30-39 field goals:         35 vs. Marquette, 11/14/18           Made 40-49 field goals:         41, vs. Penn State, 2/1/17           Made 50 or more field goals:         52, vs. South Dakota, 11/27/76           Attempted 70-79 field goals:         75, at Minnesota, 2/15/17           Attempted 80-89 field goals:         83, vs. Buffalo, 12/10/99           Attempted 90 or more field goals:         92, vs. lowa, 1/11/75           Shot 60+ percent in consecutive games:         (.667) vs. Delaware State, 12/19/16           TEAM 3-POINT SHOOTING           Shot 50 percent or better:         58.3 (14-24), at lowa, 2/17/18           Shot 60 percent or better:         600 (12-20), vs. lowa (BTT), 3/9/17           Shot 70 percent or better:         750 (9-12), vs. Mt. St. Mary's, 12/19/12           Shot 80 percent or better:         889 (8-9), vs. San Francisco, 12/20/98           Made 10 or more 3-point field goals:         14, at lowa, 2/17/18           Made 15 or more 3-point field goals:         15, vs. Austin Peay, 12/22/16           Attempted 20-29 3-point field goals:         20, vs. Marquette, 11/4/18           Attempted 30-39 3-point field goals:         31, vs. Kansas, 11/11/16           TEAM FREE THROW SHOOTING           Shot 80 percent or better:         818 (18-22), vs. Penn State, 1/9/18           Shot 90 percent or better:         900 (9-10), at W	IU shot 70 percent from the floor in a half:
Made 30-39 field goals:         35 vs. Marquette, 11/14/18           Made 40-49 field goals:         41, vs. Penn State, 2/1/17           Made 50 or more field goals:         52, vs. South Dakota, 11/27/76           Attempted 70-79 field goals:         75, at Minnesota, 2/15/17           Attempted 80-89 field goals:         83, vs. Buffalo, 12/10/99           Attempted 90 or more field goals:         92, vs. Iowa, 1/11/75           Shot 60+ percent in consecutive games:         (.667) vs. Delaware State, 12/19/16           TEAM 3-POINT SHOOTING           Shot 50 percent or better:         .58,3 (14-24), at lowa, 2/17/18           Shot 60 percent or better:         .600 (12-20), vs. lowa (BTT), 3/9/17           Shot 70 percent or better:         .750 (9-12), vs. Mt. St. Mary's, 12/19/12           Shot 80 percent or better:         .889 (8-9), vs. San Francisco, 12/20/98           Made 10 or more 3-point field goals:         .14, at lowa, 2/17/18           Made 15 or more 3-point field goals:         .15, vs. Austin Peay, 12/22/16           Attempted 20-29 3-point field goals:         .20, vs. Marquette, 11/4/18           Attempted 30-39 3-point field goals:         .20, vs. Marquette, 11/4/18           Shot 80 percent or better:         .818 (18-22), vs. Penn State, 1/9/18           Shot 80 percent or better:         .818 (18-22), vs. Penn State, 1/9/18           Shot	IU shot 70 percent from the floor in a half:
Made 30-39 field goals:         35 vs. Marquette, 11/14/18           Made 40-49 field goals:         41, vs. Penn State, 2/1/17           Made 50 or more field goals:         52, vs. South Dakota, 11/27/76           Attempted 70-79 field goals:         75, at Minnesota, 2/15/17           Attempted 80-89 field goals:         83, vs. Buffalo, 12/10/99           Attempted 90 or more field goals:         92, vs. lowa, 1/11/75           Shot 60+ percent in consecutive games:         (.667) vs. Delaware State, 12/19/16           TEAM 3-POINT SHOOTING           Shot 50 percent or better:         58.3 (14-24), at lowa, 2/17/18           Shot 60 percent or better:         600 (12-20), vs. lowa (BTT), 3/9/17           Shot 70 percent or better:         750 (9-12), vs. Mt. St. Mary's, 12/19/12           Shot 80 percent or better:         889 (8-9), vs. San Francisco, 12/20/98           Made 10 or more 3-point field goals:         14, at lowa, 2/17/18           Made 15 or more 3-point field goals:         15, vs. Austin Peay, 12/22/16           Attempted 20-29 3-point field goals:         20, vs. Marquette, 11/4/18           Attempted 30-39 3-point field goals:         31, vs. Kansas, 11/11/16           TEAM FREE THROW SHOOTING           Shot 80 percent or better:         818 (18-22), vs. Penn State, 1/9/18           Shot 90 percent or better:         818	IU shot 70 percent from the floor in a half:
Made 30-39 field goals:         35 vs. Marquette, 11/14/18           Made 40-49 field goals:         41, vs. Penn State, 2/1/17           Made 50 or more field goals:         52, vs. South Dakota, 11/27/76           Attempted 70-79 field goals:         75, at Minnesota, 2/15/17           Attempted 80-89 field goals:         83, vs. Buffalo, 12/10/99           Attempted 90 or more field goals:         92, vs. low, 11/175           Shot 60+ percent in consecutive games:         (.667) vs. Delaware State, 12/19/16           Shot 50 percent or better:         58.3 (14-24), at lowa, 2/17/18           Shot 60 percent or better:         600 (12-20), vs. lowa (BTT), 3/9/17           Shot 80 percent or better:         750 (9-12), vs. Mt. St. Marys, 12/19/12           Shot 80 percent or better:         889 (8-9), vs. San Francisco, 12/20/98           Made 10 or more 3-point field goals:         15, vs. Austin Peay, 12/22/16           Attempted 20-29 3-point field goals:         15, vs. Austin Peay, 12/22/16           Attempted 30-39 3-point field goals:         20, vs. Marquette, 11/14/18           Attempted 30-39 3-point field goals:         31, vs. Kansas, 11/11/16           TEAM FREE THROW SHOOTING           Shot 80 percent or better:         818 (18-22), vs. Penn State, 1/9/18           Shot 90 percent or better:         900 (9-10), at Wisconsin, 11/2/18           Shot 90 p	IU shot 70 percent from the floor in a half:
Made 30-39 field goals:         35 vs. Marquette, 11/14/18           Made 50 or more field goals:         41, vs. Penn State, 2/1/17           Attempted 70-79 field goals:         52, vs. South Dakota, 11/27/76           Attempted 80-89 field goals:         83, vs. Buffalo, 12/10/99           Attempted 90 or more field goals:         92, vs. lowa, 1/11/75           Shot 60+ percent in consecutive games:         (.667) vs. Delaware State, 12/19/16           Cool (600) vs. Austin Peay, 12/22/16         TEAM 3-POINT SHOOTING           Shot 50 percent or better:         58.3 (14-24), at lowa, 2/17/18           Shot 60 percent or better:         600 (12-20), vs. lowa (BTT), 3/9/17           Shot 80 percent or better:         750 (9-12), vs. Mx. St. Mary's, 12/19/12           Shot 80 percent or better:         889 (8-9), vs. San Francisco, 12/20/98           Made 10 or more 3-point field goals:         15, vs. Austin Peay, 12/22/16           Attempted 20-29 3-point field goals:         15, vs. Austin Peay, 12/22/16           Attempted 30-39 3-point field goals:         20, vs. Marquette, 11/14/18           Attempted 30-39 3-point field goals:         31, vs. Kansas, 11/11/16           TEAM FREE THROW SHOOTING           Shot 80 percent or better:         818 (18-22), vs. Penn State, 1/9/18           Shot 90 percent or better:         90 (9-10), at Wisconsin, 1/2/18 <td< th=""><th>IU shot 70 percent from the floor in a half:</th></td<>	IU shot 70 percent from the floor in a half:
Made 30-39 field goals:         35 vs. Marquette, 11/14/18           Made 40-49 field goals:         41, vs. Penn State, 2/1/17           Made 50 or more field goals:         52, vs. South Dakota, 11/27/76           Attempted 70-79 field goals:         75, at Minnesota, 2/15/17           Attempted 80-89 field goals:         83, vs. Buffalo, 12/10/99           Attempted 90 or more field goals:         92, vs. low, 11/175           Shot 60+ percent in consecutive games:         (.667) vs. Delaware State, 12/19/16           Shot 50 percent or better:         58.3 (14-24), at lowa, 2/17/18           Shot 60 percent or better:         600 (12-20), vs. lowa (BTT), 3/9/17           Shot 80 percent or better:         750 (9-12), vs. Mt. St. Marys, 12/19/12           Shot 80 percent or better:         889 (8-9), vs. San Francisco, 12/20/98           Made 10 or more 3-point field goals:         15, vs. Austin Peay, 12/22/16           Attempted 20-29 3-point field goals:         15, vs. Austin Peay, 12/22/16           Attempted 30-39 3-point field goals:         20, vs. Marquette, 11/14/18           Attempted 30-39 3-point field goals:         31, vs. Kansas, 11/11/16           TEAM FREE THROW SHOOTING           Shot 80 percent or better:         818 (18-22), vs. Penn State, 1/9/18           Shot 90 percent or better:         900 (9-10), at Wisconsin, 11/2/18           Shot 90 p	IU shot 70 percent from the floor in a half:



# **BOX SCORES**

Official Basketball Box Score - Final **Chicago St. at Indiana** 11/06/18 Simon Skjodt Assembly Hall, Bloomington, IN 2018-19 Men's Basketball

	igo St 55			FO	an.	-	ъ.	L		г.						DI-	-1	
				FG	3P	FT			ınds			TP	24	то	СТ		cks	+/-
NO.	Name		Min	M-A	M-A	M-A	OR	DR	TOT	PF	FD		~		٥.	BS	BA	.,-
13	Christian Jacob	T	09:44	1-4	0-0	0-2	0	2	2	5	2	2	0	3	1	0	1	-16
21	Cameron Bowles	F	23:21	1-7	0-2	1-2	1	3	4	4	3	3	2	3	0	0	0	-36
1	Rob Shaw	G	27:30	1-10	0-1	1-2	0	2	2	0	2	3	6	1	1	0	2	-36
2	Delshon Strickland	G	30:05	4-11	1-7	2-4	1	4	5	3	4	11	0	5	2	0	0	-37
10	Anthony Harris	G	32:18	4-6	1-3	5-6	0	3	3	3	5	14	1	1	2	0	0	-38
23	Patrick Szpir		16:38	2-3	0-0	0-0	1	1	2	4	0	4	1	0	0	1	0	-21
0	Ken Odiase		17:04	2-8	0-1	1-1	1	5	6	3	1	5	1	2	2	1	1	-17
4	Miles Oliver		05:20	0-2	0-1	1-2	0	1	1	0	1	1	0	2	0	0	1	-8
3	Travon Bell		24:47	4-9	3-6	0-0	1	2	3	1	0	11	2	2	2	0	0	-28
15	Noah Bigirumwami		13:13	0-0	0-0	1-2	1	0	1	3	1	1	0	1	0	0	0	-8
Tear	n						4	0	4			0		0				
Tota	ıls			19-60	5-21	12-21	10	23	33	26	19	55	13	20	10	2	5	-49
													_	ech	-1	Ear	der N	IONI

Shooti	ng By Pe	eriod
1st FG%	12-31	38.7%
3PT%	4-11	36.4%
FT%	4-5	80%
2 <sup>nd</sup> FG%	7-29	24.1%
3PT%	1-10	10.0%
FT%	8-16	50%
GM FG%	19-60	31.7%
3PT%	5-21	23.8%
FT%	12-21	57.1%
Dead	Ball Rebo	ounds: 4, 1

				FG	3P	FT	Re	hou	nds	Fo	uls					Rio	cks	
NO.	Name		Min	M-A	M-A	M-A		DR		PF		TP	AS	то	ST	BS	BA	+/-
3	Justin Smith	F	16:51	4-7	0-0	5-8	2	3	5	2	7	13	0	2	2	0	0	13
13	Juwan Morgan	F	22:13	4-9	1-2	0-0	5	3	8	3	2	9	3	2	0	2	1	24
0	Romeo Langford	G	25:52	7-12	0-3	5-11	1	3	4	0	7	19	3	1	1	0	0	27
10	Rob Phinisee	G	20:14	2-4	0-1	2-2	0	3	3	2	1	6	5	2	5	0	0	28
15	Zach McRoberts	G	17:44	2-2	2-2	0-0	0	7	7	2	1	6	3	0	0	0	0	36
55	Evan Fitzner		15:52	5-6	1-2	3-3	0	6	6	0	2	14	0	0	0	1	0	23
23	Damezi Anderson		20:16	2-5	1-3	0-0	1	3	4	2	0	5	2	0	0	0	0	16
20	De'Ron Davis		12:03	2-2	0-0	0-3	0	2	2	2	2	4	0	1	0	1	0	22
11	Devonte Green		26:10	5-12	1-6	4-4	0	0	0	2	2	15	3	4	2	0	0	27
22	Clifton Moore		06:56	2-3	0-0	0-1	2	1	3	1	1	4	1	0	1	1	1	8
4	Jake Forrester		06:05	2-3	0-0	0-1	2	2	4	1	1	4	0	1	0	0	0	8
2	Johnny Jager		04:24	0-1	0-1	0-0	0	0	0	2	0	0	0	0	0	0	0	5
5	Quentin Taylor		02:40	0-1	0-0	0-0	0	1	1	0	0	0	0	0	1	0	0	4
24	Vijay Blackmon		02:40	2-2	1-1	0-0	0	1	1	0	0	5	0	0	0	0	0	4
Tear	n						3	1	4			0		0				
Tota	ıls			39-69	7-21	19-33	16	36	52	19	26	104	20	13	12	5	2	49

Shooti	ng By Pe	riod
1st FG%	18-33	54.5%
3PT%	5-13	38.5%
FT%	12-22	54.5%
2 <sup>nd</sup> FG%	21-36	58.3%
3PT%	2-8	25.0%
FT%	7-11	63.6%
GM FG%	39-69	56.5%
3PT%	7-21	33.3%
FT%	19-33	57.6%
Dead	Ball Rebo	unds: 4, 0

	CSU	IND
Biggest lead	1 (1 <sup>st</sup> 17:55)	49 (2 <sup>nd</sup> 0:20)
Best Scoring Run	5 (1 <sup>st</sup> 12:27)	9 (1 <sup>st</sup> 2:46)
Lead Changes		2
Times Tied		0
Time with Lead	00:13	38:43

Points from	CSU	IND	Period	by Pe	eriod S	coring
Turnovers	9	25		1st	2nd	TOT
Paint	24	54				
Second Chance	8	18	CSU	32	23	55
Fast Breaks	8	30	IND	53	51	104
Bench	22	51	IND	53	51	104

Official Basketball Box Score - Final **Marquette at Indiana** 11/14/18 Simon Sigodt Assenbly Hall, Bloomington, IN 2018-19 Man's Basketball

Officials: Mike Stephens, Mike Roberts, Bo Boroski

Marq	uette - 73		R	ecord: 2	!-1													
				FG	3P	FT	Re	bou	nds	Fo	uls	ΤP	40	то	от	Blo	cks	+/-
NO.	Name		Min	M-A	M-A	M-A	OR	DR	TOT	PF	FD	115	AS	10	31	BS	BA	T/-
1	Brendan Bailey	F	14:05	0-3	0-2	2-2	1	0	1	0	1	2	0	0	0	0	1	-11
4	Theo John	F	18:23	3-4	0-0	0-2	0	2	2	3	2	6	0	2	0	0	0	-12
0	Markus Howard	G	34:21	6-14	1-5	5-6	0	2	2	2	6	18	4	4	0	0	1	-15
2	Sacar Anim	G	27:04	2-7	0-0	0-0	1	2	3	1	1	4	0	2	0	0	2	-15
10	Sam Hauser	G	33:55	7-18	2-10	2-3	1	3	4	3	5	18	1	1	1	0	1	-14
30	Ed Morrow		04:14	0-0	0-0	1-2	0	1	1	1	2	1	1	1	0	0	0	-9
22	Joey Hauser		27:48	6-9	1-3	5-5	1	3	4	2	5	18	1	3	0	0	0	-6
23	Jamal Cain		15:29	1-3	1-3	1-4	3	4	7	3	3	4	0	0	1	0	0	-14
12	Matt Heldt		07:31	0-1	0-0	2-2	1	0	1	3	1	2	0	1	0	0	0	-7
21	Joseph Chartouny		17:10	0-0	0-0	0-0	1	2	3	2	0	0	1	0	0	0	0	-12
Tear	n						1	0	1			0		0				
Tota	ıls			25-59	5-23	18-26	10	19	29	20	26	73	8	14	2	0	5	-23
_													7	Tech	nica	ΙFοι	ıls: N	ONE

u	nooti	ng By Pe	erioa
1st F	G%	14-33	42.4%
3	PT%	4-15	26.7%
F	Т%	2-7	28.6%
2 <sup>nd</sup> F	G%	11-26	42.3%
3	PT%	1-8	12.5%
F	T%	16-19	84.2%
GM F	G%	25-59	42.4%
3	PT%	5-23	21.7%
F	T%	18-26	69.2%

India	na - 96		R	ecord: 3	-0													
				FG	3P	FT	Re	bou	ınds	Fo	uls	ΤP	40	то	от	Blo	cks	+/-
NO.	Name		Min	M-A	M-A	M-A	OR	DR	TOT	PF	FD	115	AS	10	31	BS	BA	T/-
3	Justin Smith	F	21:20	3-4	0-0	2-2	2	4	6	4	3	8	1	1	1	1	0	10
13	Juwan Morgan	F	22:12	5-8	1-3	2-4	1	7	8	4	5	13	2	2	0	1	0	29
0	Romeo Langford	G	35:17	8-15	1-5	5-7	1	4	5	2	6	22	2	2	3	2	0	28
1	Aljami Durham	G	35:01	5-8	1-4	2-2	0	4	4	3	1	13	5	0	1	1	0	29
10	Rob Phinisee	G	26:53	5-7	1-3	1-2	0	2	2	3	1	12	8	1	1	0	0	23
20	De'Ron Davis		15:06	1-2	0-0	5-6	0	2	2	2	4	7	0	1	1	0	0	6
55	Evan Fitzner		17:41	6-7	4-4	0-0	0	3	3	4	0	16	0	3	0	0	0	7
23	Damezi Anderson		17:15	1-2	1-1	0-0	0	2	2	2	0	3	0	1	0	0	0	-4
2	Johnny Jager		01:51	0-0	0-0	0-0	0	0	0	0	0	0	0	0	0	0	0	-3
4	Jake Forrester		01:51	1-1	0-0	0-0	1	0	1	0	0	2	0	0	0	0	0	-3
22	Clifton Moore		02:26	0-0	0-0	0-0	0	1	1	0	0	0	0	0	0	0	0	-3
24	Vijay Blackmon		01:51	0-1	0-0	0-0	0	0	0	1	0	0	0	0	0	0	0	-3
5	Quentin Taylor		01:16	0-0	0-0	0-0	0	1	1	1	0	0	0	1	0	0	0	-1
Tear	n						0	0	0			0		1				
Tota	ıls			35-55	9-20	17-23	5	30	35	26	20	96	18	13	7	5	0	23
							•			•			_	1	-11	Ear	les Ni	ONE

ı		Shooti	ng By Pe	eriod
ı	1st	FG%	17-26	65.4%
Ī		3PT%	5-12	41.7%
		FT%	8-10	80%
	2 <sup>nd</sup>	FG%	18-29	62.1%
		3PT%	4-8	50.0%
		FT%	9-13	69.2%
	GM	FG%	35-55	63.6%
ı		3PT%	9-20	45.0%
	ĺ	FT%	17-23	73.9%
ı		Dead	Ball Rebo	unds: 2, 0

	MAR	IND
Biggest lead	2 (1 <sup>st</sup> 19:23)	28 (2 <sup>nd</sup> 3:03)
Best Scoring Run	10 (1 <sup>st</sup> 1:40)	12 (2 <sup>nd</sup> 17:27)
Lead Changes		1
Times Tied		1
Time with Lead	00:14	38:41

Points from	MAR	IND	Period	by Pe	riod S	Scoring
Turnovers	18	15		1st	2nd	TOT
Paint	32	50		~4	00	70
Second Chance	8	6	MAR	34	39	73
Fast Breaks	5	21	IND	47	•	96
Bench	25	28	IND	47	49	96

Official Basketball Box Score - Final **Montana St. at Indiana** 11/09/18 Simon Skjott Assentby Hall, Bloomington, IN 2018-19 Man's Basketball

Monta	na St 35		Re	cord: 0	-2																
				FG	3P	FT	Re	bou	nds	Fo	uls	Τ.	•	то		Blo	cks	+/-	Shoot	ing By Po	riod
NO.	Name		Min	M-A	M-A	M-A	OR	DR	TOT	PF	FD	IP	AS	10	51	BS	BA	+/-	1st FG%	8-27	29.6%
2	Keljin Blevins	F	27:01	5-15	0-4	3-5	2	4	6	1	3	13	0	4	1	0	2	-29	3PT%	2-15	13.3%
31	Devin Kirby	С	22:33	1-3	0-0	1-3	5	2	7	2	3	3	0	3	0	0	1	-29	FT%	1-4	25%
3	Tyler Hall	G	32:20	3-14	1-8	0-0	0	1	1	1	1	7	2	5	2	0	0	-40	2 <sup>nd</sup> FG%	6-28	21.4%
5	Harald Frey	G	30:01	2-8	0-4	0-0	0	3	3	2	2	4	2	2	0	0	1	-35	3PT%		9.1%
20	Russell Daniels	G	20:26	0-0	0-0	0-0	0	1	1	1	3	0	3	4	0	0	0	-23	FT%	3-6	50%
4	Sam Neumann		11:53	0-2	0-1	0-0	2	1	3	5	0	0	0	0	0	0	0	-15	GM FG%	14-55	25.5%
11	Ladan Ricketts		24:58	2-9	2-9	0-0	1	1	2	2	1	6	0	0	0	0	0	-33	3PT%		11.5%
13	Lassi Nikkarinen		09:53	0-1	0-0	0-0	0	2	2	0	2	0	1	1	0	0	1	-4	FT%	4-10	40.0%
21	Usman Haruna		10:30	1-2	0-0	0-0	0	3	3	0	0	2	0	2	0	0	0	-14	Dear	Ball Reb	ounds: 2, 0
32	Maximilian Schuecker		03:54	0-0	0-0	0-1	0	1	1	2	1	0	0	0	0	0	0	0			
12	Quentin Guliford		02:22	0-1	0-0	0-1	0	1	1	0	1	0	0	0	0	0	0	0			
0	Zeke Quinlan		04:09	0-0	0-0	0-0	0	2	2	2	0	0	0	2	0	0	0	-3			
Team	1				•		3	0	3			0		2							
Total	s			14-55	3-26	4-10	13	22	35	18	17	35	8	25	3	0	5	-45			
														Tech	nica	l Fou	ıls: N	ONE			

ndia	na - 80		R	ecord: 2	-0																	
				FG	3P	FT	Re	bou	ınds	Fo	uls	ΤP	40	то	ет	Blo	cks	+/-		Shootir	ng By P	eriod
NO.	Name		Min	M-A	M-A	M-A	OR	DR	TOT	PF	FD	115	AS	10	31	BS	BA	T/-	1st	FG%	17-31	54.8%
3	Justin Smith	F	17:22	6-8	0-1	1-2	1	1	2	1	1	13	2	0	2	1	0	26		3PT%	2-11	18.2%
13	Juwan Morgan	F	22:15	6-6	0-0	2-4	1	10	11	1	2	14	4	1	0	0	0	33		FT%	7-12	58.3%
0	Romeo Langford	l G	22:59	5-8	1-4	1-3	0	3	3	0	3	12	2	1	0	0	0	32	2 <sup>nd</sup>	FG%	15-26	57.7%
10	Rob Phinisee	G	26:05	4-6	3-4	1-1	0	1	1	1	3	12	1	1	0	0	0	36		3PT%	4-10	40.0%
15	Zach McRoberts	G	07:23	1-1	0-0	0-0	0	0	0	0	0	2	2	0	1	0	0	8		FT%	3-7	42.9%
1	Aljami Durham		14:45	2-7	1-3	0-0	0	2	2	3	1	5	2	2	1	1	0	16		FG%	32-57	56.1%
55	Evan Fitzner		15:28	3-4	0-1	0-0	1	2	3	2	1	6	1	0	0	0	0	15		3PT%	6-21	28.6%
23	Damezi Anderso	n	17:07	1-4	1-4	0-0	1	1	2	1	0	3	1	1	1	0	0	15		FT%	10-19	52.6%
11	Devonte Green		23:03	0-3	0-2	2-2	0	4	4	3	2	2	5	3	2	0	0	28		Dead	Ball Reb	ounds: 4,
20	De'Ron Davis		11:14	3-5	0-0	2-2	2	2	4	2	1	8	1	2	1	3	0	11				
25	Race Thompson		04:09	1-1	0-0	0-0	0	0	0	0	0	2	0	0	0	0	0	1				
2	Johnny Jager		03:54	0-1	0-1	0-2	0	0	0	0	1	0	1	1	2	0	0	0				
4	Jake Forrester		04:53	0-2	0-0	0-1	1	1	2	2	1	0	0	1	0	0	0	2				
5	Quentin Taylor		02:22	0-0	0-0	0-0	0	1	1	1	0	0	0	0	0	0	0	0				
24	Vijay Blackmon		02:22	0-1	0-1	0-0	0	0	0	0	0	0	0	1	0	0	0	0				
22	Clifton Moore		04:39	0-0	0-0	1-2	1	4	5	0	2	1	0	0	0	0	0	2				
Tea	m						0	0	0			0		0								
Tota	als			32-57	6-21	10-19	8	32	40	17	18	80	22	14	10	5	0	45				
													Т	ech	nical	Fou	ls: N	ONE				
		MSII	IND																			

	MSU	IND	Points from	MSU	IND				
Biggest lead	0 (1St 20:00)	47 (2 <sup>nd</sup> 4:52)		IVIOU		Period	_		
	,	,	I WILLOVEL 3	9	28		1st	2nd	TOT
Best Scoring Run	5 (1 <sup>st</sup> 16:37)	10 (1 <sup>st</sup> 4:20)	Paint	18	48				
Lead Changes		0	Second Chance	4	11	MSU	19	16	35
Times Tied		1	Fast Breaks	5	12	IND	40	07	-00
Time with Lead	00:00	39:10	Bench	8	27	IND	43	37	80



# **2018-19 SEASON STATS (ALL GAMES)**

Overall record: 3-0 Conf: 0-0 Home: 3-0 Away: 0-0 Neutral: 0-0

					Total		3-Poi	nt	F-Thre	ow	F	Rebou	nds									
##	Player	gp-gs	min	avg	fg-fga	fg%	3fg-fga	3fg%	ft-fta	ft%	off	def	tot	avg	pf	dq	а	to	blk	stl	pts	avg
00	Langford,Romeo	3-3	85	28.3	20-35	.571	2-12	.167	11-21	.524	2	10	12	4.0	2	0	7	4	2	4	53	17.7
13	Morgan,Juwan	3-3	67	22.3	15-23	.652	2-5	.400	4-8	.500	7	20	27	9.0	8	0	9	5	3	0	36	12.0
55	Fitzner,Evan	3-0	47	15.7	14-17	.824	5-7	.714	3-3	1.000	1	11	12	4.0	6	0	1	3	1	0	36	12.0
03	Smith, Justin	3-3	55	18.3	13-19	.684	0-1	.000	8-12	.667	5	8	13	4.3	7	0	3	3	2	5	34	11.3
10	Phinisee,Rob	3-3	73	24.3	11-17	.647	4-8	.500	4-5	.800	0	6	6	2.0	6	0	14	4	0	6	30	10.0
01	Durham,Aljami	2-1	50	25.0	7-15	.467	2-7	.286	2-2	1.000	0	6	6	3.0	6	0	7	2	2	2	18	9.0
11	Green, Devonte	2-0	48	24.0	5-15	.333	1-8	.125	6-6	1.000	0	4	4	2.0	5	0	8	7	0	4	17	8.5
20	Davis,De'Ron	3-0	39	13.0	6-9	.667	0-0	.000	7-11	.636	2	6	8	2.7	6	0	1	4	4	2	19	6.3
15	McRoberts, Zach	2-2	25	12.5	3-3	1.000	2-2	1.000	0-0	.000	0	7	7	3.5	2	0	5	0	0	1	8	4.0
23	Anderson, Damezi	3-0	54	18.0	4-11	.364	3-8	.375	0-0	.000	2	6	8	2.7	5	0	3	2	0	1	11	3.7
25	Thompson,Race	1-0	4	4.0	1-1	1.000	0-0	.000	0-0	.000	0	0	0	0.0	0	0	0	0	0	0	2	2.0
04	Forrester, Jake	3-0	13	4.3	3-6	.500	0-0	.000	0-2	.000	4	3	7	2.3	3	0	0	2	0	0	6	2.0
22	Moore, Clifton	3-0	15	5.0	2-3	.667	0-0	.000	1-3	.333	3	6	9	3.0	1	0	1	0	1	1	5	1.7
24	Blackmon,Vijay	3-0	7	2.3	2-4	.500	1-2	.500	0-0	.000	0	1	1	0.3	1	0	0	1	0	0	5	1.7
02	Jager, Johnny	3-0	10	3.3	0-2	.000	0-2	.000	0-2	.000	0	0	0	0.0	2	0	1	1	0	2	0	0.0
05	Taylor,Quentin	3-0	6	2.0	0-1	.000	0-0	.000	0-0	.000	0	3	3	1.0	2	0	0	1	0	1	0	0.0
	Team										3	1	4					1				
	Total	3	598		106-181	.586	22-62	.355	46-75	.613	29	98	127	42.3	62	0	60	40	15	29	280	93.3
	Opponents	3	599		58-174	.333	13-70	.186	34-57	.596	33	64	97	32.3	64	-	29	59	2	15	163	54.3

TEAM STATISTICS	IND	OPP
SCORING	280	163
Points per game	93.3	54.3
Scoring margin	+39.0	-
FIELD GOALS-ATT	106-181	58-174
Field goal pct	.586	.333
3 POINT FG-ATT	22-62	13-70
3-point FG pct	.355	.186
3-pt FG made per game	7.3	4.3
FREE THROWS-ATT	46-75	34-57
Free throw pct	.613	.596
F-Throws made per game	15.3	11.3
REBOUNDS	127	97
Rebounds per game	42.3	32.3
Rebounding margin	+10.0	-
ASSISTS	60	29
Assists per game	20.0	9.7
TURNOVERS	40	59
Turnovers per game	13.3	19.7
Turnover margin	+6.3	-
Assist/turnover ratio	1.5	0.5
STEALS	29	15
Steals per game	9.7	5.0
BLOCKS	15	2
Blocks per game	5.0	0.7
ATTENDANCE	51666	0
Home games-Avg/Game	3-17222	0-0
Neutral site-Avg/Game	-	0-0

Score by Periods	1st	2nd	Totals
Indiana	143	137	280
Opponents	85	78	163

Date	Opponent		Score	Att.
11/06/18	CHICAGO STATE	W	104-55	17222
11/09/18	MONTANA ST.	W	80-35	17222
11/14/18	MARQUETTE	W	96-73	17222

<sup>^ =</sup> Hardwood Showcase

<sup>\* =</sup> Conference game



# **ARCHIE MILLER**

### SECOND YEAR AT INDIANA • EIGHTH YEAR AS COLLEGE HEAD COACH

Career Record: 158-78 Overall • 77-36 Conference Record at Indiana: 19-15 Overall • 9-9 Big Ten

- · Named the 29th head coach of the Indiana Men's Basketball program on March 25, 2017, by Indiana University Vice President and Director of Athletics Fred Glass.Care
- He won his 150th game as a head coach, January 14, 2018, when the Hoosiers beat Northwestern, 66-46.
- · Miller saw the Hoosiers improve dramatically during the season. After seeing IU allow 76 points per game on 45.9 percent shooting and 41.7 percent accuracy from 3-point range in the month of November, IU limited teams to 65.4 points on 41.3 percent shooting from the floor and 33.1 percent from long distance in the month of February.
- IU posted a two-win improvement in the Big Ten from 2016-17 to 2017-18.
- · He saw junior forward Juwan Morgan emerge as the most improved player in the Big Ten adding more than 10 points per game scoring in Big Ten play during the 2017-18 season. Morgan earned secondteam All-Big Ten honors and was named All-District by the USBWA and NABC in 2018. Senior Rob Johnson averaged a career-best 14.0 points per game earned honorable mention All-Big-Ten honors his senior year.
- · Regarded as one of the top young coaches in the country, Miller is a tireless recruiter, noted developer of talent, and a gifted tactician whose teams are known for their stout defense and efficient offense. His 2018 recruiting class at IU was ranked 7th in the nation after a successful haul of players from the Big Ten footprint. Joining IU in 2018 will be Indiana Mr. Basketball and McDonald's All-American guard Romeo Langford from New Albany, point guard Rob Phinisse from Lafayette and wing Damezi Anderson from South Bend. In addition, Ohio native and forward Jerome Hunter and Pennsylvania native and forward Jake Forrester, make up his first full recruiting class.
- The 40-year old native of Beaver Falls, Pennsylvania, came to IU after serving six seasons as head coach at the University of Dayton, where he won Atlantic 10 Conference regular season championships in 2016 and 2017.

- He guided the Flyers to a 139-63 record (69.8) and a 68-34 mark (66.7) in the Atlantic 10. He took Dayton to the NCAA Tournament each of the last four years with the Flyers advancing to the Elite Eight in the 2014 Tournament. UD was nationally ranked in three of Miller's six seasons (2013-14, 2014-15 and 2015-16).
- · During their elite eight run, UD topped Ohio State (60-59), Syracuse (55-53) and Stanford (82-72) before falling to Florida (62-52) in the regional finals. In 2015, they defeated Boise State (56-55) and Providence (66-53) and were eliminated by Oklahoma (72-66) in the Sweet Sixteen. In 2016, they were defeated by Final Four participant Syracuse (70-51) in the second round and by Wichita State (64-58) in their first tournament game this season.
- · Miller is one of five active coaches who had at least five NCAA wins in his first four seasons. The others are Mark Few, Thad Matta, Shaka Smart and Roy Williams. With three NCAA wins in 2014 and another two in 2015, Dayton was one of just six teams to have at least five NCAA tournament wins in those two years. The others were Arizona, UConn, Kentucky, Michigan State and Wisconsin.
- · For his efforts during the 2016-17 season, he was named Atlantic 10 and NABC District Coach of the Year. He led UD to perform at a championship level despite playing a 2016-17 campaign where the team's top six scorers missed a total of 32 games during the year due to injury. He also was a finalist for the 2015 Jim Phelan National Coach of the Year Award.
- · He comes from a family of coaches with his father, John, having guided Archie and his brother Sean at Blackhawk High School in Beaver Falls. His brother Sean has been the head coach at the University of Arizona and also was the head coach at Xavier University. John was one of the country's top high school coaches when he retired in 2005, with 657 wins in a 35year coaching career. Archie, Sean and their sister Lisa all played Division I college basketball.

- Miller is regarded as a top recruiter Arizona's 2011 recruits were a Top 10 class – and game strategist – he was the architect of the Wildcats upset of eighthranked Texas to get them to the Sweet 16. He was reunited with his brother during the summer of 2015 on the coaching staff of USA Basketball's U19 World Championship. When Sean was elevated to the team's head coach, he turned to his brother to help USA basketball win the gold at the 2015 FIBA U19 World Championship that was held June 27-July 5 in Heraklion, Crete, Greece.
- He was a four-year letterwinner at North Carolina State from 1998-2002. A point guard, he is currently third at NC State in career FT% (.846, 165-195), sixth in career 3-pt. FG% (.429, 218-509), and fourth in career threes (218). As a senior, he helped lead the Wolfpack to the finals of the ACC championship game and was named to the all-tournament team. That season was coach Herb Sendek's first NCAA team at NC State.
- As an assistant, Miller coached in the Big Ten. Pac-12 and ACC, where he honed his craft under some of the most respected coaches in the country. He began his coaching career at NC State, serving as a coaching intern under Sendek in 2002-03. Miller then went to Western Kentucky as a full-time member of Darrin Horn's staff for one season. He returned to NC State, first as Director of Basketball Operations (2004-05), and then as a fulltime assistant coach (2005-06). When Sendek went to Arizona State in 2006-07, Miller remained on his coaching staff before joining Thad Matta at Ohio State for two seasons (2007-09). As a coach, he has been part of 20-plus win and NCAA seasons at NC State (2005-06), Ohio State (2008-09), Arizona (2010-11), and Dayton (2013-14, 2014-15, 2015-16 and 2016-17).
- In April, 2015, he joined his father and brother in the Beaver County Sports Hall of Fame. Other greats in the Beaver County Hall include Mike Ditka, Tony Dorsett, Terry Francona, Pete and Press Maravich, Joe Namath, Babe Parilli and Norm Van Lier.
- · Miller earned his bachelor's degree in Parks. Recreation and Tourism from NC State in 2002. He was born October 30, 1978. He is married to the former Morgan Nicole Cruse and they have a 14-year old daughter, Leah.



**BIRTHDATE** Oct. 30, 1978

**BIRTHPLACE** Beaver Falls, Pa.

> WIFE Morgan

**CHILDREN** Leah

**HIGH SCHOOL** Blackhawk (Pa.)

COLLEGE N.C. State ('02)

**DEGREE** B.A., Parks, Recreation & Tourism

> **COACHING EXPERIENCE**

NC STATE 2002-03: Intern

WESTERN KENTUCKY 2003-04: Assistant Coach

### NC STATE

2004-05: Director of Operations 2005-06: Assistant Coach

**ARIZONA STATE** 2006-07: Assistant Coach

OHIO STATE 2007-09: Assistant Coach

ARIZONA 2009-11: Assistant Coach

DAYTON 2011-17: Head Coach

INDIANA 2017-Present: Head Coach



# **#0 • ROMEO LANGFORD**

FRESHMAN • GUARD • 6-6 • 215 NEW ALBANY, INDIANA • NEW ALBANY H.S.

- Naismith Trophy Watch List
- Wooden Award Watch List
- · NABC Player of the Year Watch List
- Third Team Preseason All-American by CBSSports.com
- Third Team Preseason All-American by ESPN.com
- Fourth Team Preseason All-American by Watchstadium.com
- Jerry West Award Watch List
- Preseason All-Big Ten
- · Preseason Big Ten Freshman of the Year
- Ranked 9th in Preseason Player of the Year Watch by Sl.com
- Ranked 15th best player in the country by CBS Sports
- · Ranked 25th best player in the country by Lindy's
- Ranked as the 2nd most impactful freshman in the country by Athlon
- Ranked as the 3rd most impactful freshman by CBSSports.com
- · Had 19 points and 10 rebounds against Loyola in a closed scrimmage... led team with 6 steals in two games (closed scrimmage and exhibition)... scored 19 points, 17 in the first half, against Chicago State... added 4 rebounds and 3 assists... had 12 points, 3 rebounds and 2 assists against Montana State... had a game-high 22 points with 5 rebounds, 3 steals, 2 assists and 2 blocked shots.



# **SINGLE-GAME CAREER HIGHS**

POINTS - 22 vs. Marquette, 11/14/18

FG MADE - 8 vs. Marquette, 11/14/18

3FG MADE - 1 (2x) last vs. Marquette, 11/14/18

**REBOUNDS - 5** vs. Marquette, 11/14/18

ASSISTS - 3 vs. Chicago State, 11/6/18

BLOCKS - 2 vs. Marquette, 11/14/18

STEALS - 3 vs. Marquette, 11/14/18

MINUTES - 35 vs. Marguette, 11/14/18

### **2018-19 GAME-BY-GAME**

				Tota	1	3-Point	ters	Free the	rows		Rebou	nds								
Opponent	Date	gs	min	fg-fga	pct	3fg-fga	pct	ft-fta	pct	off	def	tot	avg	pf	а	t/o	blk	stl	pts	avg
CHICAGO STATE	11/06/18	*	27	7-12	.583	0-3	.000	5-11	.455	1	3	4	4.0	0	3	1	0	1	19	19.0
MONTANA ST.	11/09/18	*	23	5-8	.625	1-4	.250	1-3	.333	0	3	3	3.5	0	2	1	0	0	12	15.5
MARQUETTE	11/14/18	*	35	8-15	.533	1-5	.200	5-7	.714	1	4	5	4.0	2	2	2	2	3	22	17.7
Totals		3	85	20_35	571	2-12	167	11_21	524	2	10	12	4.0	2	7	1	2	-1	53	17.7

			Total		3-Point	:	F-Throw	ıs		Rebo	unds								Scori	ng
Season	gp-gs	min/avg	fg-fga	pct	fg-fga	pct	ft-fta	pct	off	def	tot	avg	pf	fo	ast	to	blk	stl	pts	avg
2018-19	3-3	84/28.0	20-35	.571	2-12	.167	11-21	.524	2	10	12	4.0	2	0	7	4	2	4	53	17.7



# #1 • ALJAMI DURHAM

SOPHOMORE • GUARD • 6-4 • 181 LILBURN, GEORGIA • BERKMAR

· Had 11 points against Loyola in a closed scrimmage... did not play against Chicago State due to a foot injury... played 15 minutes against Montana State and had 5 points, 2 boards, 2 assists, a steal and a block... made his first start of the season against Marquette... had 13 points, 5 assists and 4 rebounds... had a block and a steal and did not have a turnover in 35 minutes.



# **SINGLE-GAME CAREER HIGHS**

POINTS - 16 vs. Howard, 11/12/17

FG MADE - 5 (2x) - last vs. Illinois, 2/14/18

3FG MADE - 3 vs. Howard, 11/12/17

**REBOUNDS - 5** vs. South Florida, 11/19/17

ASSISTS - 5

(2x) last vs. Marquette, 11/14/18

BLOCKS - 1

(6x) - vs. Marquette, 11/14/18

STEALS - 2 vs. Maryland, 1/22/18

**MINUTES - 35** 

vs. Marquette, 11/14/18

### **2018-19 GAME-BY-GAME**

				Total		3-Point	ers	Free th	rows		Rebou	nds								
Opponent	Date	gs	min	fg-fga	pct	3fg-fga	pct	ft-fta	pct	off	def	tot	avg	pf	а	t/o	blk	stl	pts	avg
MONTANA ST.	11/09/18		15	2-7	.286	1-3	.333	0-0	.000	0	2	2	2.0	3	2	2	1	1	- 5	5.0
MARQUETTE	11/14/18	*	35	5-8	.625	1-4	.250	2-2	1.000	0	4	4	3.0	3	5	0	- 1	1	13	9.0
Totals		1	50	7-15	.467	2-7	.286	2-2	1.000	0	6	6	3.0	6	7	2	2	2	18	9.0

			Total		3-Point		F-Throv	ws		Rebo	unds								Scori	ng
Season	gp-gs	min/avg	fg-fga	pct	fg-fga	pct	ft-fta	pct	off	def	tot	avg	pf	fo	ast	to	blk	stl	pts	avg
2017-18	31-9	583/18.8	47-115	.409	14-49	.286	40-56	.714	5	54	59	1.9	57	0	39	25	4	11	148	4.8
2018-19	2-1	50/25.0	7-15	.467	2-7	.286	2-2	1.000	0	6	6	3.0	6	0	7	2	2	2	18	9.0
TOTAL	33-10	633/19.2	54-130	.415	16-56	.286	42-58	.724	5	60	65	2.0	63	0	46	27	6	13	166	5.0



# #2 • JOHNNY JAGER

**REDSHIRT JUNIOR • GUARD • 6-0 • 185 BLOOMINGTON, INDIANA • BLOOMINGTON SOUTH H.S.** 

• Played nine minutes against Southern Indiana and had 3 points, 3 assists and 0 turnovers... played 5 minutes against Chicago State and 4 minutes against Montana State... had 2 steals against the Bobcats.



# **SINGLE-GAME CAREER HIGHS**

POINTS - N/A

FG MADE - N/A

3FG MADE - N/A

**REBOUNDS - N/A** 

ASSISTS - 1

vs. Montana State, 11/9/18

**BLOCKS - N/A** 

STEALS - 2 vs. Montana State, 11/9/18

MINUTES - 4 (2x) last vs. Montana St., 11/9/18

### **2018-19 GAME-BY-GAME**

				i otai	- 1	3-Point	ers	Free tn	rows		Kebou	nas								
Opponent	Date	gs	min	fg-fga	pct	3fg-fga	pct	ft-fta	pct	off	def	tot	avg	pf	а	t/o	blk	stl	pts	avg
CHICAGO STATE	11/06/18		4	0-1	.000	0-1	.000	0-0	.000	0	0	0	0.0	2	0	0	0	0	0	0.0
MONTANA ST.	11/09/18		4	0-1	.000	0-1	.000	0-2	.000	0	0	0	0.0	0	1	1	0	2	0	0.0
MARQUETTE	11/14/18		2	0-0	.000	0-0	.000	0-0	.000	0	0	0	0.0	0	0	0	0	0	0	0.0
Totals		0	10	0-2	.000	0-2	.000	0-2	.000	0	0	0	0.0	2	1	1	0	2	0	0.0

			Total		3-Point		F-Throw	s		Rebo	unds								Scori	ng
Season	gp-gs	min/avg	fg-fga	pct	fg-fga	pct	ft-fta	pct	off	def	tot	avg	pf	fo	ast	to	blk	stl	pts	avg
2017-18	6-0	7/1.2	0-0	.000	0-0	.000	0-0	.000	0	0	0	0.0	1	0	2	0	0	0	0	0.0
2018-19	3-0	10/3.3	0-2	.000	0-2	.000	0-2	.000	0	0	0	0.0	2	0	1	1	0	2	0	0.0
TOTAL	9-0	17/1.9	0-2	.000	0-2	.000	0-2	.000	0	0	0	0.0	3	0	3	1	0	2	0	0.0



# #3 • JUSTIN SMITH

SOPHOMORE • FORWARD • 6-7 • 227 **BUFFALO GROVE, ILLINOIS • STEVENSON H.S.** 

• Had 11 points and 5 boards against USI... shot 62.5% from the floor (10/16) in two games (closed scrimmage and exhibition)... notched 13 points, 5 rebounds and 2 steals against Chicago State... had 13 points, 2 steals and a block against Montana State... had 8 points, 6 boards, an assist, a steal and a blocked shot against Marquette.



# **SINGLE-GAME CAREER HIGHS**

POINTS - 20 at Minnesota, 1/6/18

FG MADE - 8 vs. Howard, 11/12/17

3FG MADE - 2 at Minnesota, 1/6/18

**REBOUNDS - 12** vs. Howard, 11/12/17

**ASSISTS - 2** (2x) last vs. Montana St., 11/9/18

BLOCKS - 2

(3x) - last at Rutgers, 2/5/18

STEALS - 2

(2x) last vs. Montana St., 11/9/18

MINUTES - 37 vs. Ohio State, 2/23/18

# **2018-19 GAME-BY-GAME**

				Total	1	3-Point	ers	Free th	rows		Rebou	nds								
Opponent	Date	gs	min	fg-fga	pct	3fg-fga	pct	ft-fta	pct	off	def	tot	avg	pf	а	t/o	blk	stl	pts	avg
CHICAGO STATE	11/06/18	*	17	4-7	.571	0-0	.000	5-8	.625	2	3	5	5.0	2	0	2	0	2	13	13.0
MONTANA ST.	11/09/18	*	17	6-8	.750	0-1	.000	1-2	.500	1	1	2	3.5	1	2	0	- 1	2	13	13.0
MARQUETTE	11/14/18	*	21	3-4	.750	0-0	.000	2-2	1.000	2	4	6	4.3	4	1	1	1	1	8	11.3
Totals		3	55	13-19	.684	0-1	.000	8-12	.667	5	8	13	4.3	7	3	3	2	5	34	11.3


			Total		3-Point		F-Throw	s		Rebo	ounds								Scori	ing
Season	gp-gs	min/avg	fg-fga	pct	fg-fga	pct	ft-fta	pct	off	def	tot	avg	pf	fo	ast	to	blk	stl	pts	avg
2017-18	31-9	463/14.9	82-149	.550	3-10	.300	33-49	.673	43	55	98	3.2	58	1	7	34	10	7	200	6.5
2018-19	3-3	55/18.3	13-19	.684	0-1	.000	8-12	.667	5	8	13	4.3	7	0	3	3	2	5	34	11.3
TOTAL	34-12	518/15.2	95-168	.565	3-11	.273	41-61	.672	48	63	111	3.3	65	1	10	37	12	12	234	6.9



# #4 • JAKE FORRESTER

FRESHMAN • FORWARD • 6-8 • 218 HARRISBURG, PENNSYLVANIA • WESTTOWN SCHOOL

• Came off the bench and had 5 points and 3 rebounds in 7 minutes against USI... had 4 points and 4 rebounds against Chicago State... had two boards against Montana State... had a basket and offensive rebound against Marquette.



# **SINGLE-GAME CAREER HIGHS**

POINTS - 4

vs. Chicago State, 11/6/18

FG MADE - 2

vs. Chicago State, 11/6/18

3FG MADE - N/A

**REBOUNDS - 4** 

vs. Chicago State, 11/6/18

ASSISTS - N/A

**BLOCKS - N/A** 

STEALS - N/A

MINUTES - 6

vs. Chicago State, 11/6/18

### **2018-19 GAME-BY-GAME**

				Tota	ıl	3-Point	ers	Free th	rows		Rebou	nds								
Opponent	Date	gs	min	fg-fga	pct	3fg-fga	pct	ft-fta	pct	off	def	tot	avg	pf	а	t/o	blk	stl	pts	avg
CHICAGO STATE	11/06/18		6	2-3	.667	0-0	.000	0-1	.000	2	2	4	4.0	1	0	1	0	0	4	4.0
MONTANA ST.	11/09/18		5	0-2	.000	0-0	.000	0-1	.000	1	1	2	3.0	2	0	1	0	0	0	2.0
MARQUETTE	11/14/18		2	1-1	1.000	0-0	.000	0-0	.000	1	0	1	2.3	0	0	0	0	0	2	2.0
Tetale		Λ	12	2.6	EOO	0.0	000	0.0	000	- 4	2	7	2.2	2	Λ	2	Λ.	Λ.	c	2.0

			Total		3-Point		F-Throw	s		Rebo	unds								Scori	ng
Season	gp-gs	min/avg	fg-fga	pct	fg-fga	pct	ft-fta	pct	off	def	tot	avg	pf	fo	ast	to	blk	stl	pts	avg
2018-19	3-0	13/4.3	3-6	.500	0-0	.000	0-2	.000	4	3	7	2.3	3	0	0	2	0	0	6	2.0



# **#5 • QUENTIN TAYLOR**

**SENIOR • GUARD • 6-2 • 185** INDIANAPOLIS, INDIANA • BREBEUF H.S.

· Played 4 minutes against Chicago State and had a rebound and a steal... saw action against Montana State and added a rebound... had a rebound against Marquette.



# **SINGLE-GAME CAREER HIGHS**

**POINTS - 2** (2x) - last vs. Delaware St., 12/19/16

FG MADE - 1

(2x) - last vs. Delaware St., 12/19/16

3FG MADE - N/A

**REBOUNDS - 1** 

(7x) - last vs. Marquette, 11/14/18

ASSISTS - 1

vs. Youngstown State, 12/29/17

**BLOCKS - N/A** 

**STEALS** - 1 (2x) last vs. Chicago St., 11/6/18

MINUTES - 2 (9x) - last vs. Montana St., 11/9/18

### **2018-19 GAME-BY-GAME**

				Tota		3-Point	ers	Free th	rows		Rebou	nds								
Opponent	Date	gs	min	fg-fga	pct	3fg-fga	pct	ft-fta	pct	off	def	tot	avg	pf	а	t/o	blk	stl	pts	avg
CHICAGO STATE	11/06/18		3	0-1	.000	0-0	.000	0-0	.000	0	1	1	1.0	0	0	0	0	1	0	0.0
MONTANA ST.	11/09/18		2	0-0	.000	0-0	.000	0-0	.000	0	1	1	1.0	1	0	0	0	0	0	0.0
MARQUETTE	11/14/18		1	0-0	.000	0-0	.000	0-0	.000	0	1	1	1.0	1	0	1	0	0	0	0.0
Totals		0	6	0-1	.000	0-0	.000	0-0	.000	0	3	3	1.0	2	0	1	0	1	0	0.0

CAREER	S	TAT	ΓS
F Throus		l	

			Total		3-Point	ĺ	F-Throw	- 1		Rebo	unds								Scori	ng
Season	gp-gs	min/avg	fg-fga	pct	fg-fga	pct	ft-fta	pct	off	def	tot	avg	pf	fo	ast	to	blk	stl	pts	avg
2015-16	8-0	9/1.1	1-2	.500	0-0	.000	1-2	.500	0	2	2	0.3	0	0	0	0	0	0	3	0.4
2016-17	6-0	10/1.7	1-1	1.000	0-0	.000	0-0	.000	1	1	2	0.3	2	0	0	4	0	1	2	0.3
2017-18	1-0	2/2.0	0-0	.000	0-0	.000	0-0	.000	0	0	0	0.0	0	0	1	0	0	0	0	0.0
2018-19	3-0	6/2.0	0-1	.000	0-0	.000	0-0	.000	0	3	3	1.0	2	0	0	1	0	1	0	0.0
TOTAL	18-0	27/1.5	2-4	.500	0-0	.000	1-2	.500	1	6	7	0.4	4	0	1	5	0	2	5	0.3



# #10 • ROB PHINISEE

FRESHMAN • GUARD • 6-1 • 182 LAFAYETTE, INDIANA • MCCUTCHEON H.S.

· Started against Loyola and USI... had 13 points and 4 assists against USI... had 6 points, 3 rebounds, 5 assists and 5 steals against Chicago State... had 12 points against Montana State and made 3 of 4 threepointers... had 12 points with 8 assists against Marquette... had just 1 turnover in 27 minutes.



### **2018-19 GAME-BY-GAME**

				Total		3-Point	ers	Free th	rows		Rebou	nds								
Opponent	Date	gs	min	fg-fga	pct	3fg-fga	pct	ft-fta	pct	off	def	tot	avg	pf	а	t/o	blk	stl	pts	avg
CHICAGO STATE	11/06/18	*	20	2-4	.500	0-1	.000	2-2	1.000	0	3	3	3.0	2	5	2	0	5	6	6.0
MONTANA ST.	11/09/18	*	26	4-6	.667	3-4	.750	1-1	1.000	0	1	1	2.0	1	1	1	0	0	12	9.0
MARQUETTE	11/14/18	*	27	5-7	.714	1-3	.333	1-2	.500	0	2	2	2.0	3	8	1	0	1	12	10.0
Totals		3	73	11-17	.647	4-8	.500	4-5	.800	0	6	6	2.0	6	14	4	0	6	30	10.0

			Total		3-Point	:	F-Throw	rs		Rebo	unds								Scori	ing
Season	gp-gs	min/avg	fg-fga	pct	fg-fga	pct	ft-fta	pct	off	def	tot	avg	pf	fo	ast	to	blk	stl	pts	avg
2018-19	3-3	73/24.3	11-17	.647	4-8	.500	4-5	.800	0	6	6	2.0	6	0	14	4	0	6	30	10.0



# #11 • DEVONTE GREEN

JUNIOR • GUARD • 6-3 • 185 NORTH BABYLON, NEW YORK • LONG ISLAND LUTHERAN H.S.

• Missed exhibition season due to a bruised thigh... came off the bench to have 15 points, 3 assists and 2 steals against Chicago State... had 5 assists and 2 steals against Montana State... sat out against Marquette due to a recurrence of his thigh bruise.



# **SINGLE-GAME CAREER HIGHS**

POINTS - 20 at Ohio State, 1/30/18

FG MADE - 7 at Iowa, 2/17/18

**3FG MADE - 4** (4x) - last at lowa, 2/17/18

**REBOUNDS - 10** vs. Penn State, 2/1/17

ASSISTS - 7 vs. Minnesota, 2/9/18

BLOCKS - 2

vs. Maryland, 1/22/18 STEALS - 5

vs. Northwestern, 1/14/18

**MINUTES - 45** vs. Penn State, 2/1/17

### **2018-19 GAME-BY-GAME**

				Total	1	3-Point	ers	Free th	rows		Rebou	nds								
Opponent	Date	gs	min	fg-fga	pct	3fg-fga	pct	ft-fta	pct	off	def	tot	avg	pf	а	t/o	blk	stl	pts	avg
CHICAGO STATE	11/06/18		25	5-12	.417	1-6	.167	4-4	1.000	0	0	0	0.0	2	3	4	0	2	15	15.0
MONTANA ST.	11/09/18		23	0-3	.000	0-2	.000	2-2	1.000	0	4	4	2.0	3	5	3	0	2	2	8.5
Totale		Λ	40	E 1E	222	1.0	105	6.6	1 000	۸	- 4	- 4	2.0		0	7	Λ	- 4	17	0.5

			Total		3-Point		F-Throv	vs		Rebo	ounds								Scori	ng
Season	gp-gs	min/avg	fg-fga	pct	fg-fga	pct	ft-fta	pct	off	def	tot	avg	pf	fo	ast	to	blk	stl	pts	avg
2016-17	32-3	485/15.2	47-106	.443	24-55	.436	24-34	.706	9	48	57	1.8	24	0	34	40	6	22	142	4.4
2017-18	31-12	697/22.5	80-220	.364	33-98	.337	43-61	.705	9	51	60	1.9	33	0	76	59	6	32	236	7.6
2018-19	2-0	49/24.5	5-15	.333	1-8	.125	6-6	1.000	0	4	4	2.0	5	0	8	7	0	4	17	8.5
TOTAL	65-15	1231/18.9	132-341	.387	58-161	.360	73-101	.723	18	103	121	1.9	62	0	118	106	12	58	395	6.1



# #13 • JUWAN MORGAN

SENIOR • FORWARD • 6-8 • 232 WAYNESVILLE, MISSOURI • WAYNESVILLE H.S.

- Team Captain
- Naismith Trophy Watch List
- Wooden Award Watch List
- · Karl Malone Award Watch List
- · Preseason All-Big Ten
- · Ranked 7th best senior by ESPN.com
- · Ranked 31st best player in the country by CBS Sports
- · Ranked 20th best player in the country by Athlon
- Ranked 15th best player in the country by NCAA.com
- Had 13 points and 16 rebounds against Loyola in a closed scrimmage... shot 71.4 (10/14) in two games (closed scrimmage and exhibition)... had 9 points, 8 boards, 3 assists and 2 blocked shots against Chicago State... had his 10th career double-double against Montana State with 14 points and 11 rebounds... added 4 assists in just 22 minutes... had 13 points, 8 rebounds, 2 assists and a block against Marquette.



# **SINGLE-GAME CAREER HIGHS**

POINTS - 34 vs.Notre Dame, 12/16/17

FG MADE - 13 vs. Notre Dame, 12/16/17

3FG MADE - 3

(2x) - last at Rutgers, 2/5/18

**REBOUNDS - 12** (2x) - last at Minnesota, 1/6/18

ASSISTS - 5 vs. Minnesota, 2/9/18

BLOCKS - 5 vs. Illinois, 2/14/18

STEALS-4

(2x) - last vs. Illinois, 2/14/18

MINUTES - 40 vs. Notre Dame, 12/16/17

**DOUBLE-DOUBLES - 10** last vs. Montana State, 11/9/18

### **2018-19 GAME-BY-GAME**

				Tota	al	3-Point	ers	Free th	rows		Rebou	nds								
Opponent	Date	gs	min	fg-fga	pct	3fg-fga	pct	ft-fta	pct	off	def	tot	avg	pf	а	t/o	blk	stl	pts	avg
CHICAGO STATE	11/06/18	*	23	4-9	.444	1-2	.500	0-0	.000	5	3	8	8.0	3	3	2	2	0	9	9.0
MONTANA ST.	11/09/18	*	22	6-6	1.000	0-0	.000	2-4	.500	1	10	11	9.5	1	4	- 1	0	0	14	11.5
MARQUETTE	11/14/18	*	22	5-8	.625	1-3	.333	2-4	.500	1	7	8	9.0	4	2	2	- 1	0	13	12.0
Totals		3	67	15-23	.652	2-5	.400	4-8	.500	7	20	27	9.0	8	9	5	3	0	36	12.0

			Total		3-Point		F-Throw	s		Rebo	ounds								Scori	ng
Season	gp-gs	min/avg	fg-fga	pct	fg-fga	pct	ft-fta	pct	off	def	tot	avg	pf	fo	ast	to	blk	stl	pts	avg
2015-16	30-0	273/9.1	21-41	.512	5-11	.455	24-30	.800	23	41	64	2.1	41	1	5	15	11	9	71	2.4
2016-17	32-20	722/22.6	86-157	.548	10-40	.250	65-88	.739	65	113	178	5.6	84	5	34	36	29	19	247	7.7
2017-18	31-30	912/29.4	195-337	.579	16-53	.302	106-168	.631	84	144	228	7.4	77	0	47	51	44	37	512	16.5
2018-19	3-3	66/22.0	15-23	.652	2-5	.400	4-8	.500	7	20	27	9.0	8	0	9	5	3	0	36	12.0
TOTAL	96-53	1973/20.6	317-558	.568	33-109	.303	199-294	.677	179	318	497	5.2	210	6	95	107	87	65	866	9.0



# **#15 • ZACH MCROBERTS**

**REDSHIRT SENIOR • GUARD • 6-6 • 210** CARMEL, INDIANA • CARMEL H.S. • UNIVERSITY OF VERMONT

### Team Captain

• Had 7 points and 5 boards in an exhibition game against USI... made 2 of 3 triples... led team with 4 steals against Loyola in a closed scrimmage... made both of his three-point field goal attempts against Chicago State and added 7 boards and 3 assists... had a basket, 2 assists and a steal in first half of Montana State game... did not play in the second half due to tightness in his back... missed Marquette game with same injury.



# **SINGLE-GAME CAREER HIGHS**

POINTS - 13 at Hofstra, 3/18/15

FG MADE - 5 (2x) - last at Hofstra, 3/18/15

3FG MADE - 2 (5x) - last vs. Chicago St., 11/6/18

**REBOUNDS - 11** (2x) - last at New Hampshire, 1/22/15

ASSISTS - 4 vs. Houston Baptist. 12/10/16

**BLOCKS - 3** at Stony Brook, 2/7/15

STEALS - 4 (2x) - last vs. Michigan State, 2/3/18

MINUTES - 43 vs. Ohio State, 2/23/18

### **2018-19 GAME-BY-GAME**

				Tota	al	3-Point	ters	Free th	rows		Rebou	nds								
Opponent	Date	gs	min	fg-fga	pct	3fg-fga	pct	ft-fta	pct	off	def	tot	avg	pf	а	t/o	blk	stl	pts	avg
CHICAGO STATE	11/06/18	*	18	2-2	1.000	2-2	1.000	0-0	.000	0	7	7	7.0	2	3	0	0	0	6	6.0
MONTANA ST.	11/09/18	*	7	1-1	1.000	0-0	.000	0-0	.000	0	0	0	3.5	0	2	0	0	1	2	4.0
Totals		2	25	3-3	1.000	2-2	1.000	0-0	.000	0	7	7	3.5	2	5	0	0	1	8	4.0

			Total		3-Poin	ıt	F-Throv	vs		Rebo	ounds								Scori	ng
Season	gp-gs	min/avg	fg-fga	pct	fg-fga	pct	ft-fta	pct	off	def	tot	avg	pf	fo	ast	to	blk	stl	pts	avg
2014-15*	27-3	541/20.0	42-86	.488	6-17	.353	24-40	.600	37	82	119	4.4	54	0	24	18	9	17	114	4.2
2016-17	31-3	350/11.3	9-27	.333	4-12	.333	2-2	1.000	13	32	45	1.5	45	0	29	8	6	12	24	0.8
2017-18	28-17	613/21.9	27-63	.429	13-33	.394	11-16	.688	35	60	95	3.4	66	3	33	18	4	37	78	2.8
2018-19	2-2	25/12.5	3-3	1.000	2-2	1.000	0-0	.000	0	7	7	3.5	2	0	5	0	0	1	8	4.0
TOTAL	61-22	988/16.2	39-93	.419	19-47	.404	13-18	.722	48	99	147	2.4	113	3	67	26	10	50	110	1.8
All*	88-25	1529/17.4	81-179	.453	25-64	.391	37-58	.638	85	181	266	3.0	167	3	91	44	19	67	224	2.5

<sup>\*</sup> Statistics from prior team/school



# #20 • DE'RON DAVIS

JUNIOR • FORWARD • 6-10 • 255 PARK HILL, COLORADO • OVERLAND H.S.

• Returning from a torn achilles, he had 6 points against USI... made both field goals and 2 of 3 FTs... had 4 points, 2 rebounds and a block against Chicago State... contributed 8 points, 4 rebounds and 3 blocked shots against Montana State... played a season-high 15 minutes against Marquette... had 7 points, 2 boards and a steal... made 5 of 6 FTs.



# **SINGLE-GAME CAREER HIGHS**

POINTS - 17 vs. Howard, 11/12/17

FG MADE - 7 (2x) - last vs. Howard, 11/12/17

3FG MADE - N/A

**REBOUNDS - 8** 

(2x) - last vs. Penn State, 2/1/17

**ASSISTS - 5** 

vs. Austin Peay, 12/122/16

**BLOCKS - 4** vs. lowa, 12/4/17

**STEALS - 2** (5x) last vs. Montana St., 11/9/18

**MINUTES - 29** vs. Howard, 11/12/17

### **2018-19 GAME-BY-GAME**

				Tota	al	3-Point	ers	Free th	rows		Rebou	nds								
Opponent	Date	gs	min	fg-fga	pct	3fg-fga	pct	ft-fta	pct	off	def	tot	avg	pf	а	t/o	blk	stl	pts	avg
CHICAGO STATE	11/06/18		13	2-2	1.000	0-0	.000	0-3	.000	0	2	2	2.0	2	0	1	1	0	4	4.0
MONTANA ST.	11/09/18		11	3-5	.600	0-0	.000	2-2	1.000	2	2	4	3.0	2	1	2	3	1	8	6.0
MARQUETTE	11/14/18		15	1-2	.500	0-0	.000	5-6	.833	0	2	2	2.7	2	0	- 1	0	1	7	6.3
Totals		0	39	6-9	667	0-0	000	7-11	636	2	6	8	27	6	1	4	4	2	19	6.3

			Total		3-Point	:	F-Throw	rs		Rebo	ounds								Scori	ng
Season	gp-gs	min/avg	fg-fga	pct	fg-fga	pct	ft-fta	pct	off	def	tot	avg	pf	fo	ast	to	blk	stl	pts	avg
2016-17	34-4	471/13.9	66-136	.485	0-0	.000	68-90	.756	53	53	106	3.1	82	4	31	41	24	14	200	5.9
2017-18	15-15	282/18.8	56-91	.615	0-0	.000	32-64	.500	27	37	64	4.3	37	1	16	12	22	12	144	9.6
2018-19	3-0	38/12.7	6-9	.667	0-0	.000	7-11	.636	2	6	8	2.7	6	0	1	4	4	2	19	6.3
TOTAL	52-19	791/15.2	128-236	.542	0-0	.000	107-165	.648	82	96	178	3.4	125	5	48	57	50	28	363	7.0



# #21 • JEROME HUNTER

FRESHMAN • FORWARD • 6-7 • 214 PICKERINGTON, OHIO • PICKERINGTON NORTH H.S.

• Has not played yet due to a leg injury.





# **#22 • CLIFTON MOORE**

SOPHOMORE • FORWARD • 6-10 • 230 AMBLER, PENNSYLVANIA • HATBORO-HORSHAM H.S.

• Pulled in 3 defensive rebounds in 6 minutes against USI... had a career-high 4 points and 3 rebounds in 8 minutes against Chicago State... established another career-high against Montana State with 5 rebounds.



# **SINGLE-GAME CAREER HIGHS**

POINTS - 4

vs. Chicago State, 11/6/18

FG MADE - 2 vs. Chicago State, 11/6/18

3FG MADE - N/A

**REBOUNDS - 5** 

vs. Montana State, 11/9/18

ASSISTS - 1

(3x) - last vs. Chicago St., 11/6/18

BLOCKS - 2

(2x) - last vs. Northwestern, 1/14/18

STEALS - 1

(2x) last vs. Chicago St., 11/6/18

**MINUTES - 7** 

(4x) - last vs. Chicago St., 11/6/18

### **2018-19 GAME-BY-GAME**

				Total		3-Point	ers	Free th	rows		Rebou	nds								
Opponent	Date	gs	min	fg-fga	pct	3fg-fga	pct	ft-fta	pct	off	def	tot	avg	pf	а	t/o	blk	stl	pts	avg
CHICAGO STATE	11/06/18		7	2-3	.667	0-0	.000	0-1	.000	2	1	3	3.0	1	1	0	1	1	4	4.0
MONTANA ST.	11/09/18		5	0-0	.000	0-0	.000	1-2	.500	- 1	4	5	4.0	0	0	0	0	0	1	2.5
MARQUETTE	11/14/18		3	0-0	.000	0-0	.000	0-0	.000	0	1	1	3.0	0	0	0	0	0	0	1.7
Totals		0	15	2-3	.667	0-0	.000	1-3	.333	3	6	9	3.0	1	1	0	1	1	5	1.7

			Total		3-Point		F-Throw	rs		Rebo	ounds								Scori	ng
Season	gp-gs	min/avg	fg-fga	pct	fg-fga	pct	ft-fta	pct	off	def	tot	avg	pf	fo	ast	to	blk	stl	pts	avg
2017-18	9-0	43/4.8	3-12	.250	0-2	.000	0-0	.000	2	6	8	0.9	6	0	2	2	6	1	6	0.7
2018-19	3-0	15/5.0	2-3	.667	0-0	.000	1-3	.333	3	6	9	3.0	1	0	1	0	1	1	5	1.7
TOTAL	12-0	58/4.8	5-15	.333	0-2	.000	1-3	.333	5	12	17	1.4	7	0	3	2	7	2	11	0.9



# #23 • DAMEZI ANDERSON

FRESHMAN • FORWARD • 6-7 • 215 SOUTH BEND, INDIANA • RILEY H.S.

• Energized the Hoosiers with 14 points in 15 minutes against USI... was 4 of 7 from long distance... had 5 points, 4 rebounds and 2 assists against Chicago State... had 3 points, 2 rebounds, an assist and a steal against Montana State... had 3 points and 2 rebounds against Marquette.



# **SINGLE-GAME CAREER HIGHS**

POINTS - 5

vs. Chicago State, 11/6/18

FG MADE - 2

vs. Chicago State, 11/6/18

3FG MADE - 1

(3x) last vs. Marquette, 11/14/18

**REBOUNDS - 4** 

vs. Chicago State, 11/6/18

ASSISTS - 2

vs. Chicago State, 11/6/18

**BLOCKS - N/A** 

STEALS - 1

vs. Montana St., 11/9/18

MINUTES - 20 (2x) last vs. Montana St., 11/9/18

### **2018-19 GAME-BY-GAME**

				Total		3-Poin	ters	Free th	rows		Rebou	nds								
Opponent	Date	gs	min	fg-fga	pct	3fg-fga	pct	ft-fta	pct	off	def	tot	avg	pf	а	t/o	blk	stl	pts	avg
CHICAGO STATE	11/06/18		20	2-5	.400	1-3	.333	0-0	.000	1	3	4	4.0	2	2	0	0	0	- 5	5.0
MONTANA ST.	11/09/18		17	1-4	.250	1-4	.250	0-0	.000	1	1	2	3.0	1	1	1	0	1	3	4.0
MARQUETTE	11/14/18		17	1-2	.500	1-1	1.000	0-0	.000	0	2	2	2.7	2	0	1	0	0	3	3.7
Totals		0	54	4-11	.364	3-8	375	0-0	000	2	6	8	27	5	3	2	0	1	11	3.7

			Total		3-Point		F-Throw	s		Rebo	unds								Scor	ing
Season	gp-gs	min/avg	fg-fga	pct	fg-fga	pct	ft-fta	pct	off	def	tot	avg	pf	fo	ast	to	blk	stl	pts	avg
2018-19	3-0	54/18.0	4-11	.364	3-8	.375	0-0	.000	2	6	8	2.7	5	0	3	2	0	1	11	3.7



# #24 • VIJAY BLACKMON

REDSHIRT SOPHOMORE • GUARD • 6-2 • 185 MARION, INDIANA • MARION H.S. • ST. FRANCIS (IND.)

• Had an assist against USI in his first game action as a Hoosier... had 5 points and made both of his field goal attempts against Chicago State.



# **2018-19 GAME-BY-GAME**

				Tot	al	3-Poin	ters	Free th	rows		Rebou	nds								
Opponent	Date	gs	min	fg-fga	pct	3fg-fga	pct	ft-fta	pct	off	def	tot	avg	pf	а	t/o	blk	stl	pts	avg
CHICAGO STATE	11/06/18		3	2-2	1.000	1-1	1.000	0-0	.000	0	1	1	1.0	0	0	0	0	0	5	5.0
MONTANA ST.	11/09/18		2	0-1	.000	0-1	.000	0-0	.000	0	0	0	0.5	0	0	1	0	0	0	2.5
MARQUETTE	11/14/18		2	0-1	.000	0-0	.000	0-0	.000	0	0	0	0.3	1	0	0	0	0	0	1.7
Totals		Λ	7	2-4	500	1_2	500	0-0	000	Λ	1	1	U 3	- 1	Λ	- 1	Λ	Λ	- 5	17

			Total		3-Point		F-Throw	s		Rebo	unds								Scor	ing
Season	gp-gs	min/avg	fg-fga	pct	fg-fga	pct	ft-fta	pct	off	def	tot	avg	pf	fo	ast	to	blk	stl	pts	avg
2018-19	3-0	7/2.3	2-4	.500	1-2	.500	0-0	.000	0	1	1	0.3	1	0	0	1	0	0	5	1.7



# **#25 • RACE THOMPSON**

**REDSHIRT FRESHMAN • FORWARD • 6-8 • 228** PLYMOUTH, MINNESOTA • ARMSTRONG H.S.

· Sat out exhibition game and season opener with a groin injury... scored his first basket of his Hoosier career in 4 minutes of action against Montana State... out with a concussion.



### **2018-19 GAME-BY-GAME**

				Tota	al	3-Point	ers	Free th	rows		Rebou	nds								
Opponent	Date	gs	min	fg-fga	pct	3fg-fga	pct	ft-fta	pct	off	def	tot	avg	pf	а	t/o	blk	stl	pts	avg
MONTANA ST.	11/09/18		4	1-1	1.000	0-0	.000	0-0	.000	0	0	0	0.0	0	0	0	0	0	2	2.0
Totals		0	4	1-1	1 000	0-0	000	0-0	000	0	0	٥	0.0	0	٥	٥	0	0	2	2.0

			Total		3-Point		F-Throws	s		Rebo	unds								Scori	ng
Season	gp-gs	min/avg	fg-fga	pct	fg-fga	pct	ft-fta	pct	off	def	tot	avg	pf	fo	ast	to	blk	stl	pts	avg
2018-19	1-0	4/4.0	1-1	1.000	0-0	.000	0-0	.000	0	0	0	0.0	0	0	0	0	0	0	2	2.0



# #55 • EVAN FITZNER

REDSHIRT SENIOR • FORWARD • 6-10 • 225 SAN DIEGO, CALIFORNIA • FRANCIS PARKER H.S. • ST. MARY'S (CALIF.)

· Had 10 points and made 4 of 5 shots against USI, including 2 of 3 long distance calls... added 14 points and six rebounds off the bench against Chicago State in 23 minutes... had six points and 3 boards against Montana State... came off the bench and scored 16 points and added 3 rebounds against Marquette... made 6 of 7 from the field, including all 4 of his 3FG attempts.



# **SINGLE-GAME CAREER HIGHS**

POINTS - 21 at Santa Clara, 12/23/15

FG MADE - 8 vs. Washington, 3/19/18

3FG MADE - 4 (5x) - last vs. Marquette, 11/14/18

**REBOUNDS - 13** vs. Prairie View A&M, 11/16/16

**ASSISTS - 6** vs. Southern Utah, 12/16/15

BLOCKS - 2 (2x) - last vs. Santa Clara, 2/25/16

STEALS - 2 vs. Stanford, 11/22/15

MINUTES - 42 vs. Georgia, 11/26/17

### **2018-19 GAME-BY-GAME**

				Total		3-Poin	ters	Free th	rows		Rebou	nds								
Opponent	Date	gs	min	fg-fga	pct	3fg-fga	pct	ft-fta	pct	off	def	tot	avg	pf	а	t/o	blk	stl	pts	avg
CHICAGO STATE	11/06/18		14	5-6	.833	1-2	.500	3-3	1.000	0	6	6	6.0	0	0	0	1	0	14	14.0
MONTANA ST.	11/09/18		16	3-4	.750	0-1	.000	0-0	.000	1	2	3	4.5	2	1	0	0	0	6	10.0
MARQUETTE	11/14/18		17	6-7	.857	4-4	1.000	0-0	.000	0	3	3	4.0	4	0	3	0	0	16	12.0
Totale		Λ	47	1/1 17	924	5.7	71/	2.2	1 000	- 1	11	12	4.0	6	1	2	- 1	Λ	26	12.0

			Total		3-Point		F-Throws		Rebounds										Scori	ng
Season	gp-gs	min/avg	fg-fga	pct	fg-fga	pct	ft-fta	pct	off	def	tot	avg	pf	fo	ast	to	blk	stl	pts	avg
2015-16*	35-35	820/23.4	109-233	.468	55-134	.410	31-41	.756	36	119	155	4.4	65	1	29	29	16	10	304	8.7
2016-17*	34-34	515/15.1	67-148	.453	45-105	.429	7-10	.700	20	89	109	3.2	32	0	12	13	4	3	186	5.5
2017-18*	36-7	563/15.6	68-141	.482	26-65	.400	19-22	.864	23	79	102	2.8	59	0	11	23	8	8	181	5.0
2018-19	3-0	49/16.3	14-17	.824	5-7	.714	3-3	1.000	1	11	12	4.0	6	0	1	3	1	0	36	12.0
TOTAL	3-0	49/16.3	14-17	.824	5-7	.714	3-3	1.000	1	11	12	4.0	6	0	1	3	1	0	36	12.0
All*	108-76	1947/18.0	258-539	.479	131-311	.421	60-76	.789	80	298	378	3.5	162	1	53	68	29	21	707	6.5

# **2018-19 ROSTER**



#0 **Romeo Langford** Fr. • G • 6-6 • 215 New Albany, Ind. New Albany



#1 **Aljami Durham** So. • G • 6-4 • 181 Lilburn, Ga. Berkmar



#2 **Johnny Jager** R- Jr. • G • 6-0 • 185 Bloomington, Ind. Bloomington South/ Wabash College



#3 **Justin Smith** So. • F • 6-7 • 227 Buffalo Grove, III. Adlai Stevenson



#4 **Jake Forrester** Fr. • F • 6-8 • 218 Harrisburg, Pa. Westtown School



#5 **Quentin Taylor** Sr. • G • 6-2 • 185 Indianapolis, Ind. Brebeuf



#10 **Rob Phinisee** Fr. • G • 6-1 • 182 Lafayette, Ind. McCutcheon



#11 **Devonte Green** Jr. • G • 6-3 • 185 North Babylon, N.Y. Long Island Lutheran



#13 **Juwan Morgan** Sr. • F • 6-8 • 232 Waynesville, Mo. Waynesville




#15 **Zach McRoberts** R-Sr. • G • 6-6 • 210 Carmel, Ind. Carmel/ Vermont



#20 **De'Ron Davis** Jr. • F • 6-10 • 255 Park Hill, Colo. Overland



#21 Jerome Hunter Fr. • F • 6-7 • 214 Pickerington, Oh. Pinkerington North



#22 **Clifton Moore** So. • F • 6-10 • 230 Ambler, Pa. Hatboro-Horsham



#23 **Damezi Anderson** Fr. • F • 6-7 • 215 South Bend, Ind. Riley



#24 Vijay Blackmon R-So. • G • 6-2 • 185 Marion, Ind. Marion H.S./ St. Francis (Ind.)



#25 **Race Thompson** R-Fr. • F • 6-8 • 228 Plymouth, Minn. Robbinsdale



#55 **Evan Fitzner** R-Sr. • F • 6-10 • 225 San Diego, Calif. Francis Parker/ St. Mary's (Calif.)



**Archie MIller** 2nd Year at IU 8th year as college head coach