

# **BOBCAT BASKETBALL**

GAME #5: MSU Heads to West Coast to Face Gauchos Saturday

Bobcats Visit Dynamic UCSB in Beautiful Santa Barbara

Basketball SID: Bill Lamberty 406/994-5133 blamberty@msubobcats.com www.msubobcats.com

	NEXT	UP	
	Bobcats	Gauchos	
<u> 18-19 RECORD</u>		2-1	
Home/Road/Neu		1-0/1-1/0-0	
Conf./Record	Big Sky/0-0	Big West/0-0	
HEAD COACH	Brian Fish	Joe Pasternack	
Alma Mater	Marshall/'89	Indiana/'99	
At School/Years Overall/Years	51-78/5th	80-70/6th 25-10/2nd	(0000)
vs. Opponent	same 0-1 (0-1/0-0/0-0)	0-0 (0-0/0-0/0-0)	
	0-1 (0-1/0-0/0-0)	0-0 (0-0/0-0/0-0)	ULSE
SCHOOL INFO	Debests/Dlue gold	Couches/Dlue	
Location	Bobcats/Blue, gold Bozeman, MT	Gauchos/Blue, g Santa Barbara, C	
Arena	Worthington Arena		
GAME INFO vs.	-		
	ntana State at UCSE	3	
Specifics Sat	urday, Nov. 17 at 3 pr	m MT in Thunderdor	ne, Santa Barbara
Audio Bol	bcat Radio Network/r	msubobcats.com	
(	avid Gascon)		
	West TV	h 0 . 0047 in D	
	SB 91-69 on Decem	ber 9, 2017 in Boz	eman
	0 (1-4/0-5/0-1) straight losses to UC	SR is MSI l's long	est current streak
TEAM ST	AT COMPAR	rison	
Shooting		Other	
FG Pct	3FG Pct FT Pct	Reb Avg TO A	Vg Scoring Avg

# UCSB .494/.335 .326/.217 .742

Own/Otepp

.306/.281

MSU's PROJECTED LINEUP...

Own

.606

#32 Maximilian Schuecker (SH00-eck-er). 6-9 230 Fr HS

Own/Opp

MSU .422/.473

Montana State's road show continues Saturday, when the Bobcats meet UC Santa Barbara in a matinee. Tipoff is 3 pm MT at the Thunderdome. The Gauchos enter Saturday's game 2-1, with a road win at Wyoming. Devearl Ramsey leads a balanced attack with 11.3 points, shooting 52.6% from the floor. JaQuori McLaughlin averages 10.7. Tyler Hall's 30 points led all players in MSU's loss at CSU Wednesday.

Own/Opp

34.5/37.8

42.0/30.0

Own/Opp

17.0/11.3

14.0/10.0

Own/Opp

66.5/82.5

75.7/60.0

1.3

0.3

### MISCELLANY...

• MSU shot more free throws than its opbonent in 12 of the last 15 games of 2017-18, ed the league in free throws made (330) and attempted (445), but the Cats have shot 30 ree throws fewer than its opponents through our games in 2018-19

• The Colorado marked the 38th time (out of 68 opportunities) that Tyler Hall and Harald Frey have each scored in double-digits in the same game

Keljin Blevins' 26-point, 15-rebound outing vs. Presentation was his second career double-double, matched his career scoring high, and set a personal rebound standard
 Utah State's 101 points was the most

against the Cats in a season opener since UCLA's 113 in 2014-15

 Montana State's 45-point loss at Indiana was its largest margin of defeat since falling 86-28 at Kentucky in 2014-15

### ON THE OFFENSE...

MSU's 11.5% from three-point range at Indiana was lower than any 2017-18 game except Central Michigan (6.3%), and the Cats shoot just 26.0% from the arc so far in 2018-19
Montana State shot 37.2% from the arc at home last season, and is 16-47 (37.0%) after two games this season

• The Bobcats shot 25.5% at Indiana, the team's lowest shooting percentage since opening the 2006-07 season with the by shooting 25.5% in a loss at Utah Valley

### **ON THE DEFENSE...**

• The Cats blocked four Presentation shots, and Tyler Hall leads the team averaging 1.0 per game

Four points vs. Presentation

	Ht	Wt	CI	Ехр	PPG	RPG	Quickly
F #3	Tyler Hall6-5	215	Sr	3V	16.8	3.8	2nd in BSC history in three-pointers
F #2	Keljin Blevins (like heavens)6-6	200	Sr	1V	13.5	7.0	Career-high 26 points vs. Presentation
C #31	Devin Kirby (rhymes with heaven) 6-11	205	So	1V/RS	6.8	5.3	Blocked one USU shot
G #5	Harald Frey (fray)6-2	180	Jr	2V	9.8	4.5	Season high 17 points at CSU
G #20	Russell Daniels5-11	165	Jr	JC	1.5	0.8	Scoreless in last three games
BOBC	AT RESERVES						
#0	Zeke Quinlan6-7	220	Fr	HS	0.3	1.0	Two boards vs. IU, Presentation
#4	Sam Neumann6-5	225	Sr	3V	2.8	3.5	Two-year starter
#11	Ladan Ricketts (LAY-duhn)6-5	185	Jr	JC	9.8	2.3	Livingston product, JC transfer
#12	Quentin Guliford (GULL-iff-ord) 6-6	180	Fr	HS	0.0	0.3	First-year freshman
#13	Lassi Nikkarinen (LAW-see nick-uh-RIN-ehn).6-1	180	So	1V	1.3	2.0	Returning backup point
#21	Usman Haruna (00S-mawn huh-R00-nuh) 6-11	235	Sr	Tr	3.3	2.3	East Carolina transfer

					<b>—</b>		
Specialty Sta In Pai Opponent MSU/ Utah State 14/36 at Indiana 18/48 Presentation 48/24 at CSU 20/40 at UCSB at Arkansas at Omaha North Dakota vs. Wash. St.	nt Opp 1	<b>Dff Turnovers</b> <b>MSU/Opp</b> 10/18 10/29 5/12 10/23	<b>2nd Chance</b> <b>MSU/Opp</b> 2/17 4/11 17/3 11/12	<b>Fast Break</b> <b>MSU/Opp</b> 2/4 5/12 4/0 2/13	N6 N9 N11 N14 N17 N21 N24 N27 D9	DBCAT SCH Utah State at Indiana Presntation at CSU at CSU at UCSB at Arkansas at Omaha North Dakota Wash St at Kenne at Denver	L 71-101 L 35-80 W 83-68 L 77-81 3 pm MT 6 pm MT 12 noon MT 7 pm
at Denver at So. Utah at No. Ariz. Portland St Sac State at Idaho No. Colo. at East. Wash. Weber St Idaho St Montana at No. Colo. East. Wash. Idaho at Idaho St at Weber St at Montana No. Arizona So. Utah at Sac St at Portland St					D31 J3 J5 J10 J14 J29 J24 J26 F2 F4 F7 F9 F14 F16 F23 M2 M4 M7 M9 *-Big	g Sky +-OT periods %	h 2 pm pna 12 noon 7 pm te 2 pm 8 pm MT do 7 pm 1. 3 pm MT 7 pm 2 pm 7 pm 2 pm 7 pm
2017-18 P 0 Zeke Quinlan, F 2 Keljin Blevins, F 3 Tyler Hall, G 4 Sam Neumann, F 5 Harald Frey, G 11 Ladan Ricketts, F 12 Quentin Guliford, F 13 Lassi Nikkarinen, G 20 Russell Daniels, G 21 Usman Haruna, C 31 Devin Kirby, C 32 Maximilian Schuecker, *-has used redshirt so HEAD COACH: Brian Director of Operation	6-7         220         Fr           6-6         215         Sr           6-5         210         Sr           6-5         225         Sr           6-2         185         Jr           6-5         185         Jr           6-6         180         Fr           6-1         180         So           5-11         165         Jr           6-11         235         Sr           6-11         205         So           C 6-9         230         Fr           enson         +-trans         So	Image: Second state	ee Throw Fa Close in Blevins 18-19 0-0 Career 8-1 Id Frey 18-19 2-3 Career 31 r Hall 18-19 2-3 Career 66 Neumann 18-19 0-0 Career 13 ngle-digit margin Stats SUDCUBLE Caree in Blevins 2 r Hall 4 Neumann 2	st 5 Min* Last 2 Min*         0       0-0         10       4-6         3       2-2         -39       28-36         2       0-0         -81       56-70         0       0-0         -18       8-10         include OT       T			
BOBCATS BY NOV In 18-19 1-3 Fish Era 15-10 BOBCATS BY DAY	EMBER DEC. 0-0 5 9-19 OF THE WEEK	<b>EMBER JANU</b> 0-0 13-19	<b>ARY FEBRU</b> 0-0 11-17	<b>ARY MARCH</b> 0-0 3-7	1		
In 18-19	MON         TUE           0-0         0-1           3-4         2-7	0-1 0-	HU         FRI           ·0         0-1           4-22         4-4	SAT         SL           0-0         1-0           20-29         3-7	)		

### Scoring by Half First Second(OT)

	First MSU-Opp	Second(O' MSU-Opp
Utah State	34-50	37-51
at Indiana	19-43	16-37
Presentation	44-25	39-43
at CSU	32-34	45-47
at UCSB		
at Arkansas		
at Omaha		
North Dakota		
vs. Wash. St.		
at Denver		
at So. Utah		
at No. Ariz.		
Portland St		
Sac State		
at Idaho		
No. Colo.		
at East. Wash.		
Weber St		
Idaho St		
Montana		
at No. Colo.		
East. Wash.		
Idaho		
at Idaho St		
at Weber St		
at Montana		
No. Ariz.		
So. Utah		
at Sac St		
at Portl St		
BSC Tourn		

### **Shooting by Half**

5	1st Half	, in g	2nd Ha	lf (+ OT)
	MSU	Орр	MSU	Opp
Utah St	.308	.500	.444	.487
Indiana	.296	.548	.214	.577
Present	.607	.294	.548	.545
CSU	.464	.406	.467	.467
UCSB	.101	.100	.107	.107
Ark				
Omaha				
North Da	k			
Wash. St.				
Denver				
So. Utah				
No. Ariz.				
Portland S	St			
Sac State				
Idaho				
No. Colo.				
E. Wash.				
Weber St				
Idaho St				
Montana				
No. Colo.				
E. Wash.				
Idaho				
Idaho St				
Weber St				
Montana				
No. Ariz.				
So. Utah				
Sac St				
Portl St				
BSC Tour	rn			

### Montana State All-Time in Overtime

i	
2017-18	UNO at GF 89-80*, at NAU 76-73*
2016-17	at Idaho 81-83*, Idaho 94-91**,
	EWU 91-90*, SUU 105-109***
2015-16	at NAU 74-72*
2013-14	SUU 77-72*
2012-13	EWU 70-68*, at UM 71-76*, ISU
	61-59*, NAU 83-79*
2011-12	Idaho St 86-87*, at No. Colo. 64-77*
2010-11	Central Michigan 68-65*
2008-09	UC Santa Barbara 71-78*, Utah
	Valley 67-60*, Oregon State 82-
	79*, Colorado 85-82*
2004-05	SMU 61-69*,Idaho State 74-66*,
	Portland State 82-88*
2000-01	Idaho St 70-72*, at Montana 82-84*
1999-2000	Idaho State 86-80*
1998-99	at Portland State 75-76*
1997-98	NAU 96-102**, at Portland State
	100-101***
1995-96	at NAU 77-84*, at TCU 96-98*
1993-94	at Texas A&M 95-102*, at SJSU
	69-74*
1991-92	at NAU 78-81*, at Weber St 91-
	92*, at Idaho State 101-115*
1989-90	NAU 90-88*
1988-89	Montana 84-87* at Boise; Idaho St
	95-89****, Creighton 69-75
1986-87	at ISU 86-81*; Wash. 90-98* (NIT)
1985-86	Weber St 114-119**; Idaho 85-90*
1983-84	E. Illinois 65-64*
1981-82	Nevada 82-83*
1980-81	at Boise State 93-90**
1979-80	McNeese State 77-75*; UCSB at
	Billings 76-77*
1976-77	at Boise State, L, 82-85*
1975-76	Idaho State, W, 90-84**
1974-75	Akron 69-74*; Idaho St 62-69**;
	at NAU 111-109
1973-74	at Gonzaga 101-90**
1972-73	Stout State 64-62*
1971-72	at Idaho 86-84**
1970-71	at Washington 90-89*
1969-70	at Gonzaga 76-79*
1968-69	at USC 68-74, Weber St 84-86
1966-67	at Oklahoma City 82-81*;
1065 66	at Montana 82-80*
1965-66	Idaho 94-89*
1964-65	So. Colo. 82-81; at Montana 76-74*
1963-64	at Utah State 73-77* Idaho 63-64*
1962-63 1953-54	Northern Colorado 77-68*
1953-54	at North Daokta State 56-53*
1951-52 1949-50	at North Daokta State 56-55 <sup>**</sup> at Northern Colorado 55-59
1947-48 1936-37	Nevada 58-57*** at BYU 47-52
1930-37 1929-30	Utah State at SLC 43-40**
1929-30	Deer Lodge 30-33*
	of OT periods played
	<u> </u>
Most C	<b>OT Games in Season</b>

#### Most OT Games in Season

	#	Year	Opponents defeated
1.	4	2016-17	at UI, UI, EWU, PSU, SUU
2	4	2008-09	UCSB, Colo., Ore. St., UVU
2.	4	1988-89	UM, at BSU, ISU, Creighton
2.	4	2012-13	EWU, at UM, ISU, NAU
5.	3	2004-05	SMU, ISU, PSU
5.	3	1991-92	at NAU, at Weber, at ISU
5.	3	1974-75	Akron, ISU, at NAU

### **Most OT Wins in Season**

	#	Year	Opponents defeated
1.	3	2008-09	Colorado, Oregon St.,
			Utah Valley
1.	3	2012-13	EWU, ISU, NAU
1.	3	2016-17	UI, EWU, PSU
4.	2	2017-18	UNO, NAU
4.	2	1966-67	Oklahoma City, Montana
4.	2	1964-65	So. Colorado, Montana

### **OT Record by Head Coach**

Record	lName	Years
6-2	Brian Fish	2014-
8-4	Brad Huse	2006-14
1-10	Mick Durham	1990-2006
4-5	Stu Starner	1983-90
2-2	Bruce Haroldson	1978-83
2-3	Rich Juarez	1974-78
2-0	Hank Anderson	1972-74
2-1	Gary Hulst	1969-72
6-4	Roger Craft	1962-69
2-2	Brick Breeden	1935-47, '48-54
1-0	Max Worthington	1947-48
1-0	Schubert Dyche	1928-35

### **Bobcat Liner Notes**

⇒ Montana State's seven non-league wins in 2017-18 is the program's most since the 2007-08 Bobcats won eight outside the Big Sky

⇒ 2017-18 marked MSU's fifth with a start of 4-0 or better in Big Sky play

⇒ Tyler Hall's injury-aided goose-egg at Central Michigan in December marked his first scoreless game as a Bobcat.

⇒ The 28 turnovers MSU forced vs. Denver last season was the most by a Bobcat opponent since Weber State's 31 in 2004

### 2017-18 Points/Rebounds/Assists Summary

	-	-0.7					/ 1001				
0         0           Utan St         1-0-0           at Indiana         0-2-0           Presnetin         0-2-1           at CSU         0-0-0           at UCSB         0-0-0           at CSU         0-0-0           at Omaha         North Dak.           vs. Wa St.         -           at Omaha         North Dak.           vs. Wa St.         -           at So Utah         -           at No Ariz         -           Port St         -           at Bo Utah         -           at E Wash         -           Weber St         -           Idaho         -           at No Colo         -           at Web St         -           at Web St         -           at Mont St         -           at Web St         -           at Mort St         -           at Web St         -           at Mort St         -           at Port St         -	2 8-2-2 13-6-0 26-16-3 7-5-0	3 HALL 15-2-2 7-1-2 15-6-3 30-6-2	4 NEUMANN 3.4-0 0.3-0 6.4-2 2-3-0	5 FREY 13-3-4 4-3-2 5-4-3 17-8-7	11 RICKETTS 8-1-0 6-2-0 13-4-0 12-2-2	12 GULIFORD 0-1-0 0-1-0 DNP	13 NIKKARINE 3-3-3 0-2-1 0-2-4 2-1-2	20 NDANIELS 6-0-1 0-1-3 0-2-5 0-0-1	21 HARUNA 9-3-0 2-3-0 2-1-0 0-2-0	31 KIRBY 5-4-0 3-7-0 12-2-1 7-8-0	32 SCHUECKER 0-0-0 0-1-0 4-0-0 DNP
Utah St at Indiana Presnet'n at CSU at UCSB at Ark. at Omaha North Dak. vs. Wa St. at Denver at So Utah at No Ariz Port St Sac St at Idaho No Colo at E Wash Weber St Idaho St Montana at No Colo E Wash Idaho St Montana at Idaho St at Idaho St Montana at Idaho St at Idaho St at Idaho St at Idaho St Montana at No Colo E Wash Idaho St at Idaho St at Sa St at Sa St at Sa St Idaho St Idaho St at Sa St Idaho St Idaho St At Sa St Idaho St At Sa St Idaho St At Sa St Idaho St At Sa St Idaho St Idaho St Idaho St At Sa St Idaho St Idaho St Idaho St At Sa St Idaho St Ida St Ida St Idaho S	Daniels Daniels Daniels	Frey Frey Frey Frey	Hall Hall Hall Hall	2017-1 Blevins Blevins Blevins Blevins	18 Sta Kirby Kirby Kirby Kirby	rting	Lineu	ips			

### Start Chart

Start Unart										
		Consec. Starts	Games Lost to Injury '19 Career		2018-19 Record as Starter					
Tyler Hall	96	29	0	0	1-3					
Harald Frey	66	66	0	0	1-3					
Keljin Blevins	33	33	0	0	1-3					
Devin Kirby	4	4	0	0	1-3					
Russell Daniels	4	4	0	0	1-3					
Sam Neumann	62	0	0	0	0-0					

### **Record by Starting Lineup**

Daniels-Frey-Hall-Blevins-Kirby ......1-3

# **BOBCAT COACH BRIAN FISH**

### Brian Fish at Montana State

	All	Home	Road	Neut	Big Sky	Home	Road	Tou
2018-19	1-3	1-1	0-2	0-0	0-0	0-0	0-0	0-0
2017-18	13-19	9-6	3-12	2-1	6-12	4-5	2-7	0-1
2016-17	16-16	12-5	4-10	0-1	11-7	7-2	4-6	0-1
2015-16	14-17	8-3	4-12	1-2	9-9	7-2	2-7	0-1
2014-15	7-23	5-12	2-13	0-0	4-14	2-7	2-7	0-0
Totals	51-78	35-27	13-49	3-4	30-41	20-16	10-27	0-3

### Brian Fish Year-by-Year as Assistant Coach

Year	School	Position	Record
2013-14	Oregon	Assistant Coach/Recruiting Coordinator	24-10
2012-13	Oregon	Assistant Coach/Recruiting Coordinator	28-9
2011-12	Oregon	Assistant Coach/Recruiting Coordinator	24-9
2010-11	Oregon	Assistant Coach/Recruiting Coordinator	21-18
2009-10	Creighton	Assistant Coach	18-16
2008-09	Creighton	Assistant Coach	27-8
2007-08	Creighton	Assistant Coach	22-11
2006-07	Creighton	Assistant Coach	22-11
2005-06	Creighton	Assistant Coach	20-10
2004-05	Creighton	Assistant Coach	23-11
2003-04	San Diego	Associate Head Coach/Recruiting Coord.	4-26
2002-03	San Diego	Assistant Coach/Recruiting Coordinator	18-11
2001-02	TCU	Assistant Coach/Recruiting Coordinator	16-15
2000-01	TCU	Assistant Coach/Recruiting Coordinator	20-11
1999-00	TCU	Assistant Coach/Recruiting Coordinator	18-14
1998-99	TCU	Assistant Coach/Recruiting Coordinator	21-11
1997-98	TCU	Assistant Coach/Recruiting Coordinator	27-6
1996-97	TCU	Assistant Coach/Recruiting Coordinator	22-13
1995-96	Creighton	Film Coordinator	14-15
1994-95	Creighton	Film Coordinator	17-19
1993-94	Kansas State	Film Coordinator	20-14
1992-93	Kansas State	Film Coordinator	19-11
1991-92	Marshall	Assistant Coach	7-22
1990-91	Marshall	Assistant Coach	14-14
1989-90	Marshall	Graduate Assistant	15-13

### Brian Fish as a Player

Year	Status	School (Coach)	Record
1988-89	Varsity	Marshall (Rick Huckabay)	15-15
1987-88	Varsity	Marshall (Rick Huckabay)	
1986-87	Redshirt	Marshall (Rick Huckabay)	
1985-86	Varsity	Western Kentucky (Clem Haskins)	
1984-85	Varsity	Western Kentucky (Clem Haskins)	14-14

### Fish vs. Big Sky Coaches

Coach	All	Hm/Rd/Ne
Travis DeCuire, UM	1-7	1-3/0-4/0-0
Bill Evans, ISU	2-3	2-1/0-2/0-0
Tyler Geving, PSU	2-3	1-1/1-2/0-0
Jim Hayford, EWU	2-3	2-1/0-2/0-0
BJ Hill, UNC	2-2	1-1/1-1/0-0
Brian Jones, UND	3-4	2-2/1-2/0-0
Brian Katz, SAC	5-3	3-0/2-2/0-1
Shantay Legans	0-1	0-0/0-1/0-0
Jeff Linder, UNC	2-1	2-0/0-1/0-0
Jack Murphy, NAU	3-3	1-2/2-1/0-0
Barret Peery, PSU	0-2	0-1/0-1/0-0
Randy Rahe, WSU	0-6	0-3/0-3/0-0
Nick Robinson, SUU	2-1	2-0/0-1/0-0
Todd Simon, SUU	3-1	1-0/2-0/0-1
Don Verlin, UI	2-4	2-1/0-3/0-0

### Fish vs. Big Sky Schools

Opponent	All	Hm/Rd/Neu
Eastern Wash.	2-4	2-1/0-3/0-0
Idaho	2-4	2-1/0-3/0-0
Idaho State	3-3	2-1/1-2/0-0
Montana	1-7	1-3/0-4/0-0
North Dakota	3-5	2-2/1-2/0-1
NAU	3-3	1-2/2-1/0-0
Northern Colo.	4-3	3-1/1-2/0-0
Portland State	2-5	1-2/2-2/0-0
Sacramento State	5-3	3-0/2-2/0-1
Southern Utah	4-2	2-0/2-1/0-1
Weber State	0-6	0-3/0-3/0-0



# Bigs Overall Hm Rd Neu Arizona Christian 1-0 1-0 0-0 0-0 Bethesda 1-0 1-0 0-0 0-0 Binghamton 1-0 0-0 0-1 0-0 Buffalo 0-1 0-1 0-0 0-0 UCSB 0-1 0-1 0-0 0-0 CS Northridge 0-1 0-1 0-0 0-0 Central Michigan 0-2 0-1 0-1 0-0

UCSB 0-1	0-1	0-0 0-0
CS Northridge 0-1	0-1	0-1 0-0
Central Michigan 0-2	0-1	0-1 0-0
Colorado State 0-1	0-0	0-1 0-0
Delaware State 1-0	1-0	0-0 0-0
Denver 1-0	1-0	0-0 0-0
Fresno State 0-1	0-0	0-1 0-0
Grand Canyon 0-1	0-0	0-1 0-0
Hawaii	0-0	0-1 0-0
Hawaii-Hilo 1-0	0-0	0-0 1-0
Indiana0-1	0-0	0-1 0-0
James Madison 1-0	1-0	0-0 0-0
Kentucky 0-1	0-0	0-1 0-0
Louisiana 1-0	1-0	0-0 0-0
Louisiana Tech 0-1	0-0	0-1 0-0
Milwaukee 1-1	0-1	1-0 0-0
Montana Western 1-0	1-0	0-0 0-0
Nevada 0-1	0-0	0-0 0-1
North Dakota St 0-2	0-1	0-1 0-0
Omaha 1-3	1-1	0-2 0-0
Portland 0-1	0-0	0-1 0-0
Rice 0-1	0-0	0-1 0-0
Rocky Mountain 1-0	1-0	0-0 0-0
San Jose State 2-0	1-0	1-0 0-0
South Dakota 0-3	0-0	0-3 0-0
SE Missouri 1-0	0-0	0-0 1-0
Syracuse 0-1	0-0	0-1 0-0
UT Arlington 1-0	1-0	0-0 0-0
UCLA 0-1	0-0	0-1 0-0
Utah 0-2	0-1	0-1 0-0
Utah State 0-1	0-0	0-1 0-0
Utah Valley 2-0	1-0	1-0 0-0
Washington State 0-1	0-0	0-1 0-0
Wyoming 1-3	0-1	0-2 1-0
-		

### Fish vs. DI Leagues

1 1011 101	Di Louguoo
Amer East1-0	Binghamton:
ACC0-1	Syracuse: 0-1
Big West0-2	CSN: 0-1, UCSB: 0-1
Colonial1-0	JMU: 1-0
Conf USA0-2	Rice: 0-1, LT: 0-1
Horizon: 1-1	Milwaukee: 1-1
MAC0-2	Buff: 0-1, CMU: 0-1
MEAC: 1-0	Del St: 1-0
Mtn West 3-7	WYO: 1-2; UN: 0-1, SJSU: 2-0
	USU: 0-2, FSU: 0-1, CSU: 0-1
Ohio Vall 1-0	SEMO: 1-0
Pac 120-3	UCLA: 0-1, UU: 0-1, WSU: 0-1
SEC:0-1	Kentucky: 0-1
Summit2-7	NDSU: 0-2, USD: 0-2, UNO: 1-3,
	DU: 1-0
Sun Belt:2-0	UTA: 1-0, ULL: 1-0
WAC2-1	GCU: 0-1, UVU: 2-0
WCC0-1	UP: 0-1

### Bobcat Staff

### Chris Haslam, Assistant Coach

2013-Assistant CoachMontana State2010-13Assistant CoachLamar JC2008-10Player/Asst. CoachEverton Tigers (UK)2009-10Head CoachEverton Academy (UK)Notes:Played at Wyoming in the Mountain West Conference,<br/>and professionally in Europe.

### Silvey Dominguez, Assistant Coach

2014-17	Washington State	Assistant Coach					
2011-14	Air Force	Assistant Coach					
2007-08	New Mexico	Operations					
2003-07	Wyoming	Assistant					
1996-01	USC	Assistant Coach					
1988-91	Air Force	Assistant Coach					
1986-88	Colorado State	Assistant					
1984-86	Southern Colorado	Assistant Coach					
1979-84	Western New Mex.	Assistant Coach					
Notes: Played on an NCAA Tournament team and an NIT Final							
Four team at Oregon							

### Luke Fennelly, Assistant Coach

2017-Assistant CoachMontana State2014-17Operations DirectorMontana State2013-14Graduate AssistantMontana State2010-13Assistant CoachLane CCNotes: A native of Whitefish, Mont.

Jack Murrey, Operations Director

### **Bobcat Kudos**

### **Tyler Hall**

Cancun Challenge Mayan Division MVP: 2017-18 Lou Henson Preseason Mid-Major Player of the Year Watch List: 2017-18 (top 40 players) Lute Olson Preseason Player of the Year Watch List: 2017-18 (top 40 players) Julius Erving Small Forward of the Year Watch List: 2017-18 (top 20 players) Big Sky Preseason MVP: 2017-18 Lou Henson Mid-Major Player of the Week: 2/27/17 Big Sky Player of the Week: 11/15/16, 12/6/16; 1/30/17, 2/27/17, 12/5/17 CollegeInsider.com My 5: January 8, 2018 Big Sky Freshman of the Year: 2015-16 All-Big Sky: 2016-17 1st Team, 2015-16 2nd Team, 2017-18 3rd Team

### **Harald Frey**

**Big Sky Freshman of the Year:** 2016-17 **All-Big Sky:** 2016-17 3rd Team, 2017-18 HM

### 2017-18 Record Book Goodbyes

November 11, 2018 - Goodbye to **Erik Rush** on MSU's career free throws made list (319), replaced by Tyler Hall



Montana State: (2018) Enters the season as a reserve forward.

Hillcrest Prep: (2017-18) Played for the school's post-graduate team.

Life Christian: Earned all-conference and all-state honors twice, and was named Northwest League MVP as a senior in 2016-17... averaged 21 points and 10 rebounds a game as a senior, netting 45 points with 18 rebounds in his best single-game efforts... also earned Class 2A State Tournament Co-MVP honors playing alongside his brother Bo and for Head Coach JS Nash.

Academics: Enrolled in MSU's Business Management program.

Personal: Born in Portland, Oregon ... one of five children of Tim and Assata Quinlan.

### **2018-19 Season Superlatives**

Points	1	UTAH STATE (11/6/18)
Free Throws Made	1	UTAH STATE (11/6/18)
Free Throw Attempts	2	UTAH STATE (11/6/18)
Rebounds	2	twice
Assists	1	PRESENTATION (11/11/
Turnovers	2	at Indiana (11/09/18)
Fouls	2	at Indiana (11/09/18)
Minutes	9	PRESENTATION (11/11/

TATE (11/6/18) TATE (11/6/18) TATION (11/11/18) a (11/09/18) a (11/09/18) TATION (11/11/18)

#### **2018-19 Season Statistics**

	Opponent			JEG 3FG	FT	OR DR R	b PF	А	т	в	s	Pts
	Utah St		0-0	0-0	1-2	0 0 0	1	0	0	0		1
	at Indiana	4	0-0	0-0	0-0	0 2 2		0	2		-	2
	Presentat.	9	0-0	0-0	0-0	0 2 2	1	1	1	0		0
	at CSU	1	0-0			0 0 0		0	0			0
	at UCSB		0 0	0.0	0.0	0 0 0	Ū		0	0	0	v
	at Ark.	-										
	at Omaha	-										
	North Dak.	-										
	vs Wash St											
	at Denver											
	*at SUU	-										
12/31	*at NAU	-										
1/3	*PSU	-										
1/5	*Sac St	_										
1/10	*at Idaho	-										
1/14	*UNC	_										
1/19	*at EWU	_										
1/24	*Weber	_										
1/26	*ISU	_										
2/2	*UM	_										
2/4	*at UNC	_										
2/7	*EWU	_										
2/9	*Idaho	_										
2/14	*at ISU	_										
2/16	*at Weber	_										
2/23	*at UM	_										
3/2	*NAU	-										
3/4	*SUU	_										
3/7	*at Sac	-										
3/9	*at PSU	_										
517	at BSC Tou											

Career Stats																				
			Total		3-Point		F-Throws	s		Rebo	unds								Scori	ng
Season	gp-gs	min/avg	fg-fga	pct	fg-fga	pct	ft-fta	pct	off	def	tot	avg	pf	fo	ast	to	blk	stl	pts	avg
2018-19	4-0	17/4.3	0-0	.000	0-0	.000	1-2	.500	0	4	4	1.0	4	0	1	3	0	0	1	0.3
TOTAL	4-0	17/4.3	0-0	.000	0-0	.000	1-2	.500	0	4	4	1.0	4	0	1	3	0	0	1	0.3



Montana State: (2019) Enters the season in position to start at forward. (2018) Started all 31 games... team-high 5.7 boards per game, 6.0 in league play... at least five boards in seven of the last 10 games... double-digit eight of MSU's 15 league games... career-high 26 points at NAU... 17 points and eight boards in debut vs. Omaha... averages 9.0 boards in two games against Omaha, 5.4 in other 22 games... first career double-double (12/10) at Omaha. (2017) Redshirted at MSU.

Southern Mississippi: (2015-16) Played in 29 games (24 starts)as a sophomore... 5.8 points, 3.4 boards a game... 21 assists, seven blocks. (2014-15) 25 games, 11 starts... 1.8 points, 1.8 rebounds a game.

**Bishop O'Connell:** Earned 2014 Washington Catholic Athletic Conference All-Metro Elite Honorable Mention honrs at Bishop O'Connell High in Arlington, Virginia as a senior... all-state, all-county and allconference as a junior... all-county, all-conference as a soph (2011-12).

Academics: A business major.

**Personal:** Born Keljin DeShawn Blevins on in Hot Springs, Arkansas... the son of Mary Burgess and the late James Blevins... has a brother and a sister... the cousin of Portland Trailblazers star Damian Lillard, and former SE Missouri State football player Houston Lillard.

### **2018-19 Season Superlatives**

Points	26	PRESENTATION (11/11/18)
Field Goals Made	12	PRESENTATION (11/11/18)
Field Goal Attempts	15	twice
3-Point Field Goals Made	1	UTAH STATE (11/6/18)
3-Point FG Attempts	4	twice
Free Throws Made	3	twice
Free Throw Attempts	5	at Indiana (11/09/18)
Rebounds	15	PRESENTATION (11/11/18)
Assists	3	PRESENTATION (11/11/18)
teals	1	three times
Turnovers	4	at Indiana (11/09/18)
Fouls	5	at Colorado State (11/14/18)
Minutes	31	at Colorado State (11/14/18)


### **Career Superlatives**

Points	26
Field Goals Made	12
Field Goal Attempts	17
3-Point Field Goals Made	3
3-Point FG Attempts	5
Free Throws Made	9
Free Throw Attempts	10
Rebounds	15
Assists	3
Steals	3
Blocked Shots	1

twice PRESENTATION (11/11/18) at Idaho (2/15/18) at Idaho (2/15/18) at Idaho (2/15/18) at Northern Arizona (12/30/17) WEBER STATE (3/3/18) PRESENTATION (11/11/18) three times at Idaho (2/15/18) 13 times

						С	areer	· St	ats	5										
			Total		3-Point		F-Throw	s		Rebo	unds								Scori	ng
Season	gp-gs	min/avg	fg-fga	pct	fg-fga	pct	ft-fta	pct	off	def	tot	avg	pf	fo	ast	to	blk	stl	pts	avg
2017-18	32-31	784/24.5	108-255	.424	9-38	.237	86-126	.683	66	120	186	5.8	71	1	30	68	13	19	311	9.7
2018-19	4-4	110/27.5	22-43	.512	1-9	.111	9-14	.643	7	21	28	7.0	12	1	5	11	0	3	54	13.5
TOTAL	36-35	894/24.8	130-298	.436	10-47	.213	95-140	.679	73	141	214	5.9	83	2	35	79	13	22	365	10.1

	8-19 Sea													
	Opponent								D PF		Т			Pts
11/6	Utah St	*	23	2-7		3-4	0 2		3	2	2	0	1	8
11/9	at Indiana				5 0-4	3-5	2 4		1	0	4	0	1	13
	Presentat.				15 0-0	2-4		1 16	3	3	3	0	1	26
	at CSU	*	31	3-6	0-1	1-1	1 4	5	5	0	2	0	0	7
	at UCSB													
	at Ark.													
	at Omaha													
	North Dal													
	vs Wash S													
	at Denver													
	*at SUU													
	*at NAU													
1/3	*PSU													
1/5	*Sac St													
1/10	*at Idaho													
1/14	*UNC	_												
1/19	*at EWU													
1/24	*Weber	_												
1/26	*ISU	_												
2/2	*UM	_												
2/4	*at UNC	_												
2/7	*EWU													
2/9	*Idaho	_												
2/14	*at ISU	_												
2/16	*at Weber													
2/23	*at UM													
3/2	*NAU													
3/4	*SUU													
3/7	*at Sac													
	*at PSU	_												
3/9	arrou	_												
<u>3/9</u> 3/13	at BSC To	ou												
		<u>ou</u>												
3/13	at BSC To		nn (	Stati	stice									
3/13 2017		aso			stics	FT	Off De	<u>f Reb</u>	PF	A	TE	8 S		Pts
3/13 2017 Date	at BSC To 7-18 Sea	aso GS				<u>FT</u> 1-2	<u>Off De</u> 1 7	<u>f Reb</u> 8	<b>PF</b> 4		<u>T</u> 2 1			<u>Pts</u> 17
3/13 2017 Date 11/10	at BSC To 7-18 Sea Opponent	aso GS	Min	FG	3FG					1		1		
3/13 2017 Date 11/10 11/13	at BSC To 7-18 Sea Opponent vs Omaha		<b>Min</b> 32	FG 8-15	<b>3FG</b> 0-2	1-2	1 7	8	4	1	2 1	1		17
3/13 2017 Date 11/10 11/13 11/15	at BSC To 7-18 Sea Opponent vs Omaha at USU		Min 32 29	FG 8-15 1-7	<b>3FG</b> 0-2 1-3	1-2 1-2	1 7 2 2	8 4	4	1 0 3	$     \begin{array}{c}       2 & 1 \\       2 & 1     \end{array} $	1	)	17 4
3/13 <b>2017</b> <b>Date</b> 11/10 11/13 11/15 11/18	at BSC To 7-18 Sea Opponent vs Omaha at USU UMW	ase <u>GS</u> * *	Min 32 29 26	FG 8-15 1-7 3-10	<b>3FG</b> 0-2 1-3 0-1	1-2 1-2 2-2	1 7 2 2 1 4	8 4 5	4 4 2	1 0 3 0	$     \begin{array}{c}       2 & 1 \\       2 & 1 \\       3 & 0     \end{array} $	1 1 0 0 2	)	17 4 8
3/13 <b>2017</b> <b>Date</b> 11/10 11/13 11/15 11/18 11/21	at BSC To 7-18 Sea Opponent vs Omaha at USU UMW at LT	aso GS * * *	Min 32 29 26 30	FG 8-15 1-7 3-10 3-12	<b>3FG</b> 0-2 1-3 0-1 0-2	1-2 1-2 2-2 1-2	1 7 2 2 1 4 1 2	8 4 5 3	4 4 2 2	1 0 3 0 1	$     \begin{array}{c}       2 & 1 \\       2 & 1 \\       3 & 0 \\       2 & 1     \end{array} $	1 1 0 2 0		17 4 8 7
3/13 <b>2017</b> Date 11/10 11/13 11/15 11/18 11/21 11/22	at BSC To 7-18 Sea Opponent vs Omaha at USU UMW at LT vs Bingh	ASI GS * * * * *	Min 32 29 26 30 29	FG 8-15 1-7 3-10 3-12 3-8	<b>3FG</b> 0-2 1-3 0-1 0-2 0-1	1-2 1-2 2-2 1-2 7-9	$ \begin{array}{cccccccccccccccccccccccccccccccccccc$	8 4 5 3 8	4 4 2 2 3	1 0 3 0 1 3	$     \begin{array}{ccc}       2 & 1 \\       2 & 1 \\       3 & 0 \\       2 & 1 \\       3 & 1 \\       3 & 1   \end{array} $	$1 \\ 1 \\ 0 \\ 2 \\ 0 \\ 0 \\ 0 \\ 0 \\ 0 \\ 0 \\ 0 \\ 0$		17 4 8 7 13
3/13 <b>2017</b> Date 11/10 11/13 11/15 11/18 11/21 11/22 11/26	at BSC Tc Opponent vs Omaha at USU UMW at LT vs Bingh vs SEMO at Fresno	<b>AS</b> <u>GS</u> * * * * * *	Min 32 29 26 30 29 29 29	FG 8-15 1-7 3-10 3-12 3-8 2-4	<b>3FG</b> 0-2 1-3 0-1 0-2 0-1 0-0	1-2 1-2 2-2 1-2 7-9 3-6	1     7       2     2       1     4       1     2       5     3       1     4	8 4 5 3 8 5	4 4 2 2 3 0	1 0 3 0 1 3 1	$ \begin{array}{cccccccccccccccccccccccccccccccccccc$	1 1 0 0 2 2 0 0 0 0		17 4 8 7 13 7
3/13 <b>2017</b> <b>Date</b> 11/10 11/13 11/15 11/18 11/21 11/22 11/26 11/29	at BSC To <b>7-18 Sea</b> <b>Opponent</b> vs Omaha at USU UMW at LT vs Bingh vs SEMO	<b>AS</b> <u>GS</u> * * * * * *	Min 32 29 26 30 29 29 29 29 21	FG 8-15 1-7 3-10 3-12 3-8 2-4 4-7	3FG           0-2           1-3           0-1           0-2           0-1           0-2           0-1           0-2           0-1           0-1           0-1           0-1           0-1           0-1           0-1           0-1           0-1	1-2 1-2 2-2 1-2 7-9 3-6 2-2	$ \begin{array}{cccccccccccccccccccccccccccccccccccc$	8 4 5 3 8 5 4	4 4 2 2 3 0 3	$     \begin{array}{c}       1 \\       0 \\       3 \\       0 \\       1 \\       3 \\       1 \\       0 \\       0   \end{array} $	$\begin{array}{cccccccccccccccccccccccccccccccccccc$	1 1 0 2 0 0 0 0 0 0 0 0		17 4 8 7 13 7 11
3/13 <b>2017</b> <b>Date</b> 11/10 11/13 11/15 11/18 11/21 11/22 11/26 11/29	at BSC Tc Opponent vs Omaha at USU UMW at LT vs Bingh vs SEMO at Fresno Bethesda	asu <u>asu</u> <u>s</u> * * * * * * * *	Min 32 29 26 30 29 29 29 21 18	FG           8-15           1-7           3-10           3-12           3-8           2-4           4-7           4-6	3FG           0-2           1-3           0-1           0-2           0-1           0-2           0-1           0-2           0-1           0-2           0-1           0-2           0-1           0-2           0-1           0-2           0-1           0-0	1-2 1-2 2-2 1-2 7-9 3-6 2-2 2-6	$ \begin{array}{cccccccccccccccccccccccccccccccccccc$	8 4 5 3 8 5 4 5	4 2 2 3 0 3 0 0	$     \begin{array}{r}       1 \\       0 \\       3 \\       0 \\       1 \\       3 \\       1 \\       0 \\       1 \\       1   \end{array} $	$\begin{array}{cccccccccccccccccccccccccccccccccccc$	1 1 0 0 0 0 0 0 0 0		17 4 8 7 13 7 11 10
3/13 <b>2017</b> Date 11/10 11/13 11/15 11/18 11/21 11/22 11/26 11/29 12/2 12/5	at BSC To <b>7-18 Sez</b> <b>Opponent</b> vs Omaha at USU UMW at LT vs Bingh vs SEMO at Fresno Bethesda at Milw at CMU	AS0 GS * * * * * * * * * * * * * * *	Min 32 29 26 30 29 29 21 18 25 17	FG           8-15           1-7           3-10           3-12           3-8           2-4           4-7           4-6           2-6           1-4	3FG           0-2           1-3           0-1           0-2           0-1           0-0           1-1           0-0           0-0           0-0	1-2           1-2           2-2           1-2           7-9           3-6           2-2           2-6           3-4           3-4	$ \begin{array}{cccccccccccccccccccccccccccccccccccc$	8 4 5 3 8 5 4 5 4 1	4 2 2 3 0 3 0 3 4	$ \begin{array}{c} 1 \\ 0 \\ 3 \\ 0 \\ 1 \\ 3 \\ 1 \\ 0 \\ 1 \\ 0 \\ 0 \\ \end{array} $	$\begin{array}{cccccccccccccccccccccccccccccccccccc$	$ \begin{array}{c} 1 \\ 1 \\ 0 \\ 0 \\ 0 \\ 0 \\ 0 \\ 0 \\ 0 \\ 0 \\ 0 \\ 0$		17 4 8 7 13 7 11 10 7 5
3/13 <b>2017</b> Date 11/10 11/13 11/15 11/18 11/21 11/22 11/26 11/29 12/2 12/5 12/9	at BSC Tc <b>0</b> pponent vs Omaha at USU UMW at LT vs Bingh vs SEMO at Fresno Bethesda at Millw at CMU UCSB	AS( GS * * * * * * * * * * * * * * * * * *	Min 32 29 26 30 29 29 29 21 18 25 17 20	FG           8-15           1-7           3-10           3-12           3-8           2-4           4-7           4-6           2-6           1-4           3-6	3FG           0-2           1-3           0-1           0-2           0-1           0-0           1-1           0-0           0-0           0-0           0-0           0-1	1-2           1-2           2-2           1-2           7-9           3-6           2-2           2-6           3-4           2-4	$\begin{array}{cccccccccccccccccccccccccccccccccccc$	8 4 5 3 8 5 4 5 4 5 4 1 5	4 2 2 3 0 3 0 3 4 3	$ \begin{array}{c} 1 \\ 0 \\ 3 \\ 0 \\ 1 \\ 3 \\ 1 \\ 0 \\ 1 \\ 0 \\ 0 \\ 0 \\ \end{array} $	$\begin{array}{cccccccccccccccccccccccccccccccccccc$	1 1 1 1 1 2 2 0 0 0 0 0 0 0 0 0 0 0 0 0		17 4 8 7 13 7 11 10 7 5 8
3/13 <b>2017</b> <b>Date</b> 11/10 11/13 11/15 11/18 11/21 11/22 11/26 11/29 12/2 12/5 12/9 12/18	at BSC Tc <b>7-18 See</b> <b>Opponent</b> vs Omaha at USU UMW at LT vs Bingh vs SEMO at Fresno Bethesda at CMU UCSB Denver		Min 32 29 26 30 29 29 21 18 25 17 20 27	FG           8-15           1-7           3-10           3-12           3-8           2-4           4-7           4-6           2-6           1-4           3-6           5-9	3FG           0-2           1-3           0-1           0-2           0-1           0-0           1-1           0-0           0-0           0-0           0-1           0-0           0-0           0-0	$\begin{array}{c} 1-2 \\ 1-2 \\ 2-2 \\ 1-2 \\ 7-9 \\ 3-6 \\ 2-2 \\ 2-6 \\ 3-4 \\ 3-4 \\ 2-4 \\ 3-4 \\ 3-4 \end{array}$	$\begin{array}{cccccccccccccccccccccccccccccccccccc$	8 4 5 3 8 5 4 5 4 1 5 7	4 2 2 3 0 3 0 3 4 3 1	$ \begin{array}{c} 1 \\ 0 \\ 3 \\ 0 \\ 1 \\ 3 \\ 1 \\ 0 \\ 1 \\ 0 \\ 0 \\ 2 \\ \end{array} $	$\begin{array}{cccccccccccccccccccccccccccccccccccc$	1 1 1 1 0 0 0 0 0 0 0 0 0 0 0 0 0 0 0		17 4 8 7 13 7 11 10 7 5 8 13
3/13 2017 Date 11/10 11/13 11/15 11/18 11/21 11/22 11/26 11/29 12/2 12/5 12/9 12/18 12/21	at BSC To <b>7-18 See</b> <b>Opponent</b> vs Omaha at USU UMW at LT vs Bingh vs SEMO at Fresno Bethesda at Milw at CMU UCSB Denver at Omaha		Min 32 29 26 30 29 29 21 18 25 17 20 27 22	FG           8-15           1-7           3-10           3-12           3-8           2-4           4-7           4-6           2-6           1-4           3-6           5-9           4-9	3FG           0-2           1-3           0-1           0-2           0-1           0-0           1-1           0-0           0-0           0-1           0-0           0-1           0-0           0-1           0-0           0-1           0-0	$\begin{array}{c} 1-2 \\ 1-2 \\ 2-2 \\ 1-2 \\ 7-9 \\ 3-6 \\ 2-2 \\ 2-6 \\ 3-4 \\ 3-4 \\ 2-4 \\ 3-4 \\ 4-6 \\ \end{array}$	$\begin{array}{cccccccccccccccccccccccccccccccccccc$	8 4 5 3 8 5 4 5 4 1 5 7 10	4 2 2 3 0 3 0 3 4 3 1 3	$ \begin{array}{c} 1 \\ 0 \\ 3 \\ 0 \\ 1 \\ 3 \\ 1 \\ 0 \\ 1 \\ 0 \\ 2 \\ 1 \\ 1 \end{array} $	2       1         2       1         3       0         2       1         3       1         2       1         3       1         2       1         2       1         2       1         1       1         3       0         0       0         0       0         2       0         1       0	1 1 1 1 1 1 1 1 1 1 1 0 0 0 0 0 0 0 0 0 0 0 0 0		17 4 8 7 13 7 11 10 7 5 8 13 12
3/13 <b>2017</b> <b>Date</b> 11/10 11/13 11/15 11/18 11/21 11/22 11/26 11/29 12/2 12/5 12/9 12/18 12/21 12/28	at BSC Tc <b>7-18 Sec</b> <b>Opponent</b> vs Omaha at USU UMW at LT vs Bingh vs SEMO at Fresno Bethesda at Milw at CMU UCSB Denver at Omaha at SUU	asi asi asi asi asi asi asi asi asi asi	Min 32 29 26 30 29 29 29 21 18 25 17 20 27 22 23	FG           8-15           1-7           3-10           3-12           3-8           2-4           4-7           4-6           2-6           1-4           3-6           5-9           4-9           3-6	3FG           0-2           1-3           0-1           0-2           0-1           0-0           1-1           0-0           0-0           0-1           0-0           0-1           0-0           0-1           0-0           0-1           0-0           0-1           0-0           0-1           0-0	$\begin{array}{c} 1-2 \\ 1-2 \\ 2-2 \\ 1-2 \\ 7-9 \\ 3-6 \\ 2-2 \\ 2-6 \\ 3-4 \\ 3-4 \\ 2-4 \\ 3-4 \\ 3-4 \\ 4-6 \\ 1-1 \end{array}$	$\begin{array}{cccccccccccccccccccccccccccccccccccc$	8 4 5 3 8 5 4 5 4 1 5 7 10 7	4 2 2 3 0 3 0 3 4 3 1 3 5	$ \begin{array}{c} 1 \\ 0 \\ 3 \\ 0 \\ 1 \\ 3 \\ 1 \\ 0 \\ 1 \\ 0 \\ 2 \\ 1 \\ 0 \\ 0 \\ 1 \\ 0 \\ 0 \\ 1 \\ 0 \\ 0 \\ 0 \\ 0 \\ 0 \\ 0 \\ 0 \\ 0 \\ 0 \\ 0$	2       1         2       1         3       0         1       1         2       1         1       2         1       1         2       0         1       1         3       0         0       0         2       0         1       1         3       0         1       0         1       0         2       0         2       0         2       0	1 1 1 1 2 2 0 0 0 0 0 0 0 0 0 0 0 0 0 0		17 4 8 7 13 7 11 10 7 5 8 13 12 7
8/13 20177 Date 11/10 11/13 11/15 11/18 11/22 11/26 12/2 12/28 12/28 12/20	at BSC To <b>7-18 See</b> Opponent vs Omaha at USU UMW at LT vs Bingh. vs SEMO at Fresno Bethesda at Milw at CMU UCSB Denver at Omaha at SUU at NAU		Min 32 29 26 30 29 29 29 21 18 25 17 20 27 22 23 32	FG           8-15           1-7           3-10           3-12           3-8           2-4           4-7           4-6           2-6           1-4           3-6           5-9           4-9           3-6           8-12	3FG           0-2           1-3           0-1           0-2           0-1           0-2           0-1           0-0           1-1           0-0           0-0           0-0           0-1           0-0           0-1           0-0           0-1           0-0           0-1           0-0           0-1           0-0           0-1           0-0           0-1           0-2           0-0           1-2	$\begin{array}{c} 1-2 \\ 1-2 \\ 2-2 \\ 1-2 \\ 7-9 \\ 3-6 \\ 2-2 \\ 2-6 \\ 3-4 \\ 3-4 \\ 2-4 \\ 3-4 \\ 4-6 \\ 1-1 \\ 9-9 \end{array}$	$\begin{array}{cccccccccccccccccccccccccccccccccccc$	8 4 5 3 8 5 4 5 4 1 5 7 10 7 6	4 2 2 3 0 3 0 3 4 3 1 3 5 2	$ \begin{array}{c} 1 \\ 0 \\ 3 \\ 0 \\ 1 \\ 3 \\ 1 \\ 0 \\ 1 \\ 0 \\ 2 \\ 1 \\ 0 \\ 0 \\ 0 \\ 0 \\ 0 \\ 0 \\ 0 \\ 0 \\ 0 \\ 0$	2       1         2       1         3       0         1       2         1       1         2       1         1       2         1       1         2       0         0       0         0       0         0       0         1       1         3       0         1       1	1 1 1 1 1 1 1 1 1 1 1 1 1 1		$     \begin{array}{r}       17 \\       4 \\       8 \\       7 \\       13 \\       7 \\       11 \\       10 \\       7 \\       5 \\       8 \\       13 \\       12 \\       7 \\       26 \\     \end{array} $
8/13 20177 Date 11/10 11/13 11/15 11/18 11/22 11/22 12/2 12/2 12/28 12/28 12/30 1/4	at BSC Tc Opponent vs Omaha at USU UMW at LT vs Bingh vs SEMO at Fresno Bethesda at Millw at CMU UCSB Denver at Omaha at SUU at SLU ut NAU	<b>AS</b> <b>G</b> <b>*</b> <b>*</b> <b>*</b> <b>*</b> <b>*</b> <b>*</b> <b>*</b> <b>*</b>	Min 32 29 26 30 29 29 21 18 25 17 20 27 22 23 32 27	FG           8-15           1-7           3-10           3-12           3-8           2-4           4-7           4-6           2-6           1-4           3-6           5-9           4-9           3-6           8-12           4-8	3FG           0-2           1-3           0-1           0-2           0-1           0-2           0-1           0-0           1-1           0-0           0-0           0-0           0-1           0-0           0-1           0-0           0-1           0-0           0-1           0-0           0-1           0-2           0-0           1-2           0-2	$\begin{array}{c} 1-2 \\ 1-2 \\ 2-2 \\ 1-2 \\ 7-9 \\ 3-6 \\ 2-2 \\ 2-6 \\ 3-4 \\ 3-4 \\ 2-4 \\ 3-4 \\ 4-6 \\ 1-1 \\ 9-9 \\ 3-4 \end{array}$	$\begin{array}{cccccccccccccccccccccccccccccccccccc$	$     \begin{array}{r}       8 \\       4 \\       5 \\       3 \\       8 \\       5 \\       4 \\       5 \\       4 \\       1 \\       5 \\       7 \\       10 \\       7 \\       6 \\       6 \\       6 \\       \hline     $	$ \begin{array}{c} 4 \\ 2 \\ 2 \\ 3 \\ 0 \\ 3 \\ 0 \\ 3 \\ 4 \\ 3 \\ 1 \\ 3 \\ 5 \\ 2 \\ 4 \\ \end{array} $	$ \begin{array}{c} 1 \\ 0 \\ 3 \\ 0 \\ 1 \\ 3 \\ 1 \\ 0 \\ 0 \\ 2 \\ 1 \\ 0 \\ 0 \\ 1 \\ 0 \\ 1 \\ 0 \\ 1 \\ 0 \\ 1 \\ 0 \\ 0 \\ 1 \\ 0 \\ 0 \\ 1 \\ 0 \\ 0 \\ 1 \\ 0 \\ 0 \\ 1 \\ 0 \\ 0 \\ 1 \\ 0 \\ 0 \\ 1 \\ 0 \\ 0 \\ 1 \\ 0 \\ 0 \\ 1 \\ 0 \\ 0 \\ 1 \\ 0 \\ 0 \\ 1 \\ 0 \\ 0 \\ 1 \\ 0 \\ 0 \\ 1 \\ 0 \\ 0 \\ 1 \\ 0 \\ 0 \\ 1 \\ 0 \\ 0 \\ 0 \\ 1 \\ 0 \\ 0 \\ 0 \\ 1 \\ 0 \\ 0 \\ 0 \\ 0 \\ 0 \\ 0 \\ 0 \\ 0 \\ 0 \\ 0$	2       1         2       1         3       0         2       1         3       1         2       1         2       1         2       1         3       0         1       1         3       0         1       1         3       0         1       1         5       0	1 1 1 1 1 1 1 1 1 1 0 0 0 0 0 0 0 0 0 0 0 0 0		$     \begin{array}{r}       17 \\       4 \\       8 \\       7 \\       13 \\       7 \\       11 \\       10 \\       7 \\       5 \\       8 \\       13 \\       12 \\       7 \\       26 \\       11 \\     \end{array} $
3/13 <b>2017</b> <b>2017</b> <b>Date</b> 11/10 11/13 11/15 11/18 11/21 11/22 11/26 11/29 12/2 12/5 12/9 12/21 12/22 12/21 12/21 12/22 12/21 12/22 12/21 12/22 12/21 12/22 12/21 12/22 12/21 12/	at BSC Tc Opponent vs Omaha at USU UMW at LT vs Bingh vs SEMO at Fresno Bethesda at Millw dt CMU UCSB Denver at CMU UCSB Denver at SUU at SUU at NAU UNC UND	AS( GS) * * * * * * * * * * * * * * * * * * *	Min 32 29 26 30 29 29 21 18 25 17 20 27 22 23 32 27 20	FG           8-15           1-7           3-10           3-12           3-8           2-4           4-7           4-6           2-6           1-4           3-6           5-9           4-9           3-6           8-12           4-8           2-6	3FG           0-2           1-3           0-1           0-2           0-1           0-0           1-1           0-0           0-0           0-0           0-1           0-0           0-1           0-0           0-1           0-0           0-1           0-2           0-1           0-2           0-1           0-2           0-1           0-2           0-2           0-2           0-1	$\begin{array}{c} 1-2 \\ 1-2 \\ 2-2 \\ 1-2 \\ 7-9 \\ 3-6 \\ 2-2 \\ 2-6 \\ 3-4 \\ 2-4 \\ 3-4 \\ 2-4 \\ 3-4 \\ 4-6 \\ 1-1 \\ 9-9 \\ 3-4 \\ 2-2 \end{array}$	$\begin{array}{cccccccccccccccccccccccccccccccccccc$	$     \begin{array}{r}       8 \\       4 \\       5 \\       3 \\       8 \\       5 \\       4 \\       5 \\       4 \\       1 \\       5 \\       7 \\       7 \\       10 \\       7 \\       6 \\       6 \\       11 \\       \end{array} $	$ \begin{array}{c} 4 \\ 2 \\ 2 \\ 3 \\ 0 \\ 3 \\ 0 \\ 3 \\ 4 \\ 3 \\ 5 \\ 2 \\ 4 \\ 3 \\ \end{array} $	$ \begin{array}{c} 1 \\ 0 \\ 3 \\ 0 \\ 1 \\ 1 \\ 0 \\ 1 \\ 0 \\ 0 \\ 2 \\ 1 \\ 0 \\ 0 \\ 1 \\ 2 \\ 1 \\ 2 \\ 1 \\ 0 \\ 0 \\ 1 \\ 2 \\ 1 \\ 0 \\ 0 \\ 1 \\ 2 \\ 1 \\ 0 \\ 0 \\ 1 \\ 2 \\ 1 \\ 0 \\ 0 \\ 1 \\ 2 \\ 1 \\ 0 \\ 0 \\ 1 \\ 2 \\ 1 \\ 0 \\ 0 \\ 1 \\ 2 \\ 1 \\ 0 \\ 0 \\ 1 \\ 2 \\ 1 \\ 0 \\ 0 \\ 0 \\ 1 \\ 2 \\ 1 \\ 0 \\ 0 \\ 0 \\ 1 \\ 2 \\ 0 \\ 0 \\ 0 \\ 0 \\ 0 \\ 0 \\ 0 \\ 0 \\ 0 \\ 0$	2       1         2       1         3       0         2       1         3       1         2       1         3       1         2       1         1       1         3       0         0       0         1       1         3       0         1       1         5       0         4       1	1 1 1 1 1 1 1 1 1 1 0 0 0 0 0 0 0 0 0 0 0 0 0		$     \begin{array}{r}         17 \\         4 \\         8 \\         7 \\         13 \\         7 \\         11 \\         10 \\         7 \\         7 \\         11 \\         10 \\         7 \\         7 \\         12 \\         7 \\         7 \\         26 \\         11 \\         6 \\         6         $
8/13 <b>2017</b> Date 11/10 11/13 11/15 11/18 11/21 11/22 11/26 11/29 12/21 12/28 12/21 12/28 12/21 12/28 12/21 12/28 12/21 12/28 12/21 12/28 12/21 12/28 12/21 12/28 12/21 12/28 12/21 12/28 12/21 12/28 12/21 12/28 12/21 12/28 12/	at BSC Tc <b>P-18 See</b> <b>Opponent</b> vs Omaha at USU UMW at LT vs Bingh vs SEMO at Fresno Bethesda at Milw at CMU UCSB Denver at Omaha at SUU at NCU UND at PSU	<b>ASS</b> <b>GS</b> * * * * * * * * * * * * * * * * * * *	Min 32 29 26 30 29 29 29 21 18 25 17 20 27 22 23 32 27 20 24	FG           8-15           1-7           3-10           3-12           3-8           2-4           4-7           4-6           2-6           5-9           4-9           3-6           8-12           4-8           2-6           5-9	3FG           0-2           1-3           0-1           0-2           0-1           0-0           1-1           0-0           0-1           0-0           0-1           0-0           0-1           0-0           0-1           0-0           0-1           0-0           0-1           0-2           0-1           0-2           0-1           0-2           0-1           0-1	$\begin{array}{c} 1-2 \\ 1-2 \\ 2-2 \\ 1-2 \\ 7-9 \\ 3-6 \\ 2-2 \\ 2-6 \\ 3-4 \\ 3-4 \\ 3-4 \\ 3-4 \\ 4-6 \\ 1-1 \\ 9-9 \\ 3-4 \\ 2-2 \\ 2-4 \\ \end{array}$	$\begin{array}{cccccccccccccccccccccccccccccccccccc$	$     \begin{array}{r}       8 \\       4 \\       5 \\       3 \\       8 \\       5 \\       4 \\       5 \\       4 \\       1 \\       5 \\       7 \\       7 \\       10 \\       7 \\       6 \\       6 \\       11 \\       8 \\       8     \end{array} $	$\begin{array}{c} 4 \\ 4 \\ 2 \\ 2 \\ 3 \\ 0 \\ 3 \\ 0 \\ 3 \\ 0 \\ 3 \\ 4 \\ 3 \\ 1 \\ 3 \\ 5 \\ 2 \\ 4 \\ 3 \\ 1 \\ 1 \\ 1 \\ 1 \\ 1 \\ 1 \\ 1 \\ 1 \\ 1$	$ \begin{array}{c} 1 \\ 0 \\ 3 \\ 0 \\ 1 \\ 1 \\ 0 \\ 1 \\ 0 \\ 2 \\ 1 \\ 0 \\ 0 \\ 1 \\ 2 \\ 2 \\ 2 \\ \end{array} $	2       1         2       1         3       0         2       1         3       1         2       1         3       1         2       1         3       0         1       1         3       0         0       0         2       0         1       1         5       0         4       1         5       0	1 1 1 1 1 1 1 1 0 0 0 0 0 0 0 0 0 0 0 0 0		$     \begin{array}{r}       17 \\       4 \\       8 \\       7 \\       7 \\       7 \\       11 \\       10 \\       7 \\       7 \\       5 \\       8 \\       13 \\       12 \\       7 \\       226 \\       11 \\       6 \\       12 \\       7     $
8/13 2017 Date 11/10 11/13 11/15 11/18 11/21 11/22 12/2	at BSC To <b>7-18 See</b> <b>Opponent</b> vs Omaha at USU UMW at LT vs Bingh vs SEMO at Fresno Bethesda at Milw at CMU UCSB Denver at Omaha at SUU at SUU uND uND at PSU at Sac	asi asi asi asi asi asi asi asi asi asi	Min 32 29 26 30 29 29 21 18 25 17 20 27 22 23 32 27 20 24 19	FG           8-15           1-7           3-10           3-12           3-8           2-4           4-7           4-6           2-6           5-9           4-8           2-6           5-9           2-6	3FG           0-2           1-3           0-1           0-2           0-1           0-0           1-1           0-0           0-1           0-0           0-1           0-0           0-1           0-0           0-1           0-0           0-1           0-2           0-1           0-2           0-1           1-2           0-1           1-2	$\begin{array}{c} 1-2 \\ 1-2 \\ 2-2 \\ 1-2 \\ 7-9 \\ 3-6 \\ 2-2 \\ 2-6 \\ 3-4 \\ 3-4 \\ 2-4 \\ 3-4 \\ 4-6 \\ 1-1 \\ 9-9 \\ 3-4 \\ 2-2 \\ 2-2 \\ 2-4 \\ 2-2 \end{array}$	$\begin{array}{cccccccccccccccccccccccccccccccccccc$	$     \begin{array}{r}       8 \\       4 \\       5 \\       5 \\       4 \\       5 \\       4 \\       5 \\       4 \\       1 \\       5 \\       7 \\       7 \\       10 \\       7 \\       6 \\       6 \\       11 \\       8 \\       4 \\       4   \end{array} $	$\begin{array}{c} 4 \\ 4 \\ 2 \\ 2 \\ 3 \\ 0 \\ 3 \\ 0 \\ 3 \\ 4 \\ 3 \\ 1 \\ 3 \\ 5 \\ 2 \\ 4 \\ 3 \\ 1 \\ 3 \\ 1 \\ 3 \\ 3 \\ 1 \\ 3 \\ 1 \\ 3 \\ 1 \\ 3 \\ 1 \\ 3 \\ 1 \\ 3 \\ 1 \\ 3 \\ 1 \\ 3 \\ 1 \\ 3 \\ 1 \\ 3 \\ 1 \\ 3 \\ 1 \\ 3 \\ 1 \\ 3 \\ 1 \\ 3 \\ 1 \\ 3 \\ 1 \\ 3 \\ 1 \\ 3 \\ 1 \\ 3 \\ 1 \\ 3 \\ 1 \\ 1$	$ \begin{array}{c} 1 \\ 0 \\ 3 \\ 0 \\ 1 \\ 3 \\ 1 \\ 0 \\ 0 \\ 1 \\ 0 \\ 0 \\ 1 \\ 2 \\ 2 \\ 2 \\ 2 \\ 2 \\ 2 \\ 2 \\ 2 \\ 2 \\ 2$	2       1         2       1         3       0         2       1         3       1         2       1         3       1         2       1         3       0         1       1         2       0         1       1         3       0         0       0         1       1         5       0         0       0	1 1 1 1 1 1 1 1 0 0 0 0 0 0 0 0 0 0 0 0 0		$     \begin{array}{r}       17 \\       4 \\       8 \\       7 \\       7 \\       7 \\       11 \\       10 \\       7 \\       7 \\       5 \\       8 \\       11 \\       12 \\       7 \\       26 \\       11 \\       6 \\       12 \\       7 \\       7 \\       7 \\       7 \\       26 \\       11 \\       6 \\       12 \\       7 \\    $
8/13 2017 Date 11/10 11/13 11/15 11/18 11/21 11/22 11/26 12/2	at BSC Tc Opponent vs Omaha at USU UMW at LT vs Bingh. vs SEMO at Fresno Bethesda at Milw at CMU UCSB Denver at Omaha at SUU uNC UND at SEC UM	asi asi asi asi asi asi asi asi asi asi	Min 32 29 26 30 29 29 21 18 25 17 20 27 22 23 32 27 20 24 19 28	FG           8-15           1-7           3-10           3-12           3-8           2-4           4-7           4-6           2-6           1-4           3-6           5-9           4-9           3-6           5-9           4-9           3-6           5-9           4-9           3-6           5-9           4-9           3-6           5-9           2-6           5-9           2-6           2-10	3FG           0-2           1-3           0-1           0-2           0-1           0-0           0-0           0-0           0-0           0-1           0-0           0-1           0-0           0-1           0-0           0-1           0-2           0-1           0-2           0-1           1-2           0-1           1-2           0-1	$\begin{array}{c} 1-2 \\ 1-2 \\ 2-2 \\ 7-9 \\ 3-6 \\ 2-2 \\ 2-6 \\ 3-4 \\ 2-4 \\ 3-4 \\ 2-4 \\ 3-4 \\ 4-6 \\ 1-1 \\ 9-9 \\ 3-4 \\ 2-2 \\ 2-4 \\ 2-2 \\ 2-4 \\ 2-2 \\ 5-7 \\ 5-7 \end{array}$	$\begin{array}{cccccccccccccccccccccccccccccccccccc$	$     \begin{array}{r}       8 \\       4 \\       5 \\       5 \\       4 \\       5 \\       4 \\       5 \\       4 \\       1 \\       5 \\       7 \\       7 \\       10 \\       7 \\       6 \\       6 \\       11 \\       8 \\       4 \\       12 \\     \end{array} $	$\begin{array}{c} 4 \\ 4 \\ 2 \\ 2 \\ 3 \\ 0 \\ 3 \\ 0 \\ 3 \\ 4 \\ 3 \\ 1 \\ 3 \\ 5 \\ 2 \\ 4 \\ 3 \\ 1 \\ 3 \\ 1 \\ 1 \\ \end{array}$	$ \begin{array}{c} 1 \\ 0 \\ 3 \\ 0 \\ 1 \\ 1 \\ 0 \\ 0 \\ 2 \\ 1 \\ 0 \\ 0 \\ 1 \\ 2 \\ 2 \\ 2 \\ 2 \\ 2 \\ 2 \\ 2 \\ 2 \\ 2 \\ 2$	$\begin{array}{cccccccccccccccccccccccccccccccccccc$	1 1 1 1 1 1 1 1 1 1 0 0 0 0 0 0 0 0 0 0 0 0 0		17 4 8 7 13 7 11 10 7 5 8 13 12 7 26 11 6 12 7 9
8/13 2017 Date 11/10 1/13 1/15 1/18 1/21 1/22 1/26 1/29 2/2 2/9 2/21 2/28 2/30 //4 //6 //11 1/3 //20 //25	at BSC Tc Opponent vs Omaha at USU UMW vs Bingh vs SEMO at IT vs Bingh vs SEMO at Fresno Bethesda at Milw at CMU UCSB Denver at Omaha at SUU at NAU UNC UND at SU at Su UM NAU	as( as) (a) (a) (b) (c) (c) (c) (c) (c) (c) (c) (c) (c) (c	Min 32 29 26 30 29 29 21 18 25 17 20 27 20 27 20 24 19 28 23	FG           8-15           1-7           3-10           3-12           3-8           2-4           4-7           4-6           2-6           1-4           3-6           8-12           4-8           2-6           5-9           4-9           3-6           8-12           4-8           2-6           5-9           2-6           5-9           2-6           5-9           2-6           5-9           2-6           5-9           2-6           5-9           2-60           5-9           2-60           5-9           2-60           5-9           2-60           5-9           2-60           5-9           2-60           2-50	3FG           0-2           1-3           0-1           0-2           0-1           0-0           1-1           0-0           0-0           0-1           0-0           0-1           0-0           0-1           0-2           0-1           0-2           0-1           1-2           0-1           1-2           0-1           1-2           0-1           0-1	$\begin{array}{c} 1-2 \\ 1-2 \\ 2-2 \\ 7-9 \\ 3-6 \\ 2-2 \\ 2-6 \\ 3-4 \\ 3-4 \\ 2-4 \\ 3-4 \\ 3-4 \\ 4-6 \\ 1-1 \\ 9-9 \\ 3-4 \\ 2-2 \\ 2-4 \\ 2-2 \\ 2-4 \\ 2-2 \\ 5-7 \\ 0-0 \\ \end{array}$	$\begin{array}{cccccccccccccccccccccccccccccccccccc$	$     \begin{array}{r}       8 \\       4 \\       5 \\       3 \\       8 \\       5 \\       4 \\       5 \\       4 \\       1 \\       5 \\       7 \\       10 \\       7 \\       6 \\       11 \\       8 \\       4 \\       12 \\       6 \\       6 \\       6 \\       11   $	$\begin{array}{c} 4 \\ 4 \\ 2 \\ 2 \\ 3 \\ 0 \\ 3 \\ 0 \\ 3 \\ 1 \\ 3 \\ 5 \\ 2 \\ 4 \\ 3 \\ 1 \\ 3 \\ 1 \\ 3 \\ 1 \\ 0 \\ \end{array}$	$ \begin{array}{c} 1\\ 0\\ 3\\ 0\\ 1\\ 1\\ 0\\ 0\\ 2\\ 1\\ 0\\ 0\\ 1\\ 2\\ 2\\ 2\\ 2\\ 2\\ 2\\ 2 \end{array} $	$\begin{array}{cccccccccccccccccccccccccccccccccccc$	1 1 1 1 1 1 1 1 1 1 0 0 0 0 0 0 0 0 0 0 0 0 0		17       4       8       7       13       7       10       7       5       8       13       12       7       26       11       6       12       7       9       2
8/13 2017 Date 11/10 11/13 11/15 11/12 11/22 12/2 1	at BSC Tc Opponent vs Omaha at USU UMW at LT vs Bingh vs SEMO at Fresno Bethesda at Milw at CMU UCSB Denver at CMU UCSB Denver at SUU at SUU uNC UND at PSU at SAC UM NAU SUU	as( as) as( as) as) as) as) as) as) as) as) as) as)	Min           32           29           26           30           29           21           18           25           17           20           27           22           23           32           27           20           24           19           28           23           27	FG           8-15           1-7           3-10           3-12           3-8           2-4           4-7           4-6           2-6           1-4           3-6           8-12           4-8           2-6           5-9           2-6           5-9           2-6           5-9           2-6           5-9           2-6           5-9           2-6           5-9           2-6           5-9           2-6           5-9           2-6           5-9           2-6           5-9           2-6           5-9           2-6           2-10           1-5           2-6	3FG           0-2           1-3           0-1           0-2           0-1           0-2           0-1           0-0           1-1           0-0           0-0           0-0           0-1           0-0           0-1           0-2           0-0           0-1           1-2           0-1           0-1           0-1	$\begin{array}{c} 1-2 \\ 1-2 \\ 1-2 \\ 7-9 \\ 3-6 \\ 2-2 \\ 2-6 \\ 3-4 \\ 3-4 \\ 3-4 \\ 3-4 \\ 3-4 \\ 4-6 \\ 1-1 \\ 9-9 \\ 3-4 \\ 2-2 \\ 2-4 \\ 2-2 \\ 2-4 \\ 2-2 \\ 5-7 \\ 0-0 \\ 1-3 \\ \end{array}$	$\begin{array}{cccccccccccccccccccccccccccccccccccc$	$     \begin{array}{r}       8 \\       4 \\       5 \\       3 \\       8 \\       5 \\       4 \\       5 \\       4 \\       5 \\       4 \\       1 \\       5 \\       7 \\       10 \\       7 \\       6 \\       6 \\       11 \\       8 \\       4 \\       12 \\       6 \\       8 \\       8 \\       8 \\       4   \end{array} $	$\begin{array}{c} 4 \\ 4 \\ 2 \\ 2 \\ 3 \\ 0 \\ 3 \\ 0 \\ 3 \\ 4 \\ 3 \\ 1 \\ 3 \\ 5 \\ 2 \\ 4 \\ 3 \\ 1 \\ 3 \\ 1 \\ 3 \\ 1 \\ 0 \\ 2 \\ \end{array}$	$ \begin{array}{c} 1\\ 0\\ 3\\ 0\\ 1\\ 1\\ 0\\ 0\\ 2\\ 1\\ 0\\ 0\\ 1\\ 2\\ 2\\ 2\\ 2\\ 0\\ 0\\ 0\\ 0\\ 0\\ 0\\ 0\\ 0\\ 0\\ 0\\ 0\\ 0\\ 0\\$	2       1         2       1         3       0         1       1         2       1         3       1         1       2         1       1         2       0         1       1         3       0         0       0         2       0         1       1         5       0         4       1         5       0         4       1         3       0         3       0	1 1 1 1 1 1 1 1 1 1 0 0 0 0 0 0 0 0 0 0 0 0 0		17       4       8       7       13       7       11       10       7       5       8       13       12       7       12       7       9       2       5
8/13 2017 Date 11/10 11/13 11/15 11/18 11/21 11/22 11/26 11/29 12/28 12/9 12/18 12/28 12/9 12/18 12/28 12/2 12/2 12/30 1/4 1/6 1/11 1/15 1/17 1/27 1/27 1/17 1/17 1/27	at BSC Tc Opponent vs Omaha at USU UMW at LT vs Bingh vs SEMO at Fresno Bethesda at Milw at CMU UCSB Denver at CMU UCSB Denver at CMU UCSB Denver at SUU at SUU at Sac UM NAU at UND		Min           32           29           26           30           29           21           18           25           17           20           27           22           23           32           27           20           24           19           28           23           27           26	FG           8-15           1-7           3-10           3-12           3-8           2-4           4-7           4-6           2-6           5-9           4-8           2-6           5-9           4-8           2-6           2-10           1-5           2-6           4-8	3FG           0-2           1-3           0-1           0-2           0-1           0-0           1-1           0-0           0-1           0-0           0-1           0-0           0-1           0-2           0-1           0-2           0-1           0-2           0-1           0-2           0-1           0-1           1-2           0-1           1-2	$\begin{array}{c} 1-2 \\ 1-2 \\ 2-2 \\ 1-2 \\ 7-9 \\ 3-6 \\ 2-2 \\ 2-6 \\ 3-4 \\ 3-4 \\ 3-4 \\ 3-4 \\ 3-4 \\ 4-6 \\ 1-1 \\ 9-9 \\ 3-4 \\ 2-2 \\ 2-4 \\ 2-2 \\ 2-4 \\ 2-2 \\ 5-7 \\ 0-0 \\ 1-3 \\ 5-5 \\ \end{array}$	$\begin{array}{cccccccccccccccccccccccccccccccccccc$	$\frac{8}{4}$ $\frac{4}{5}$ $\frac{3}{8}$ $\frac{5}{4}$ $\frac{4}{5}$ $\frac{1}{7}$ $\frac{1}{7}$ $\frac{6}{6}$ $\frac{6}{11}$ $\frac{1}{12}$ $\frac{6}{6}$ $\frac{8}{8}$ $\frac{2}{5}$	$\begin{array}{c} 4 \\ 4 \\ 2 \\ 2 \\ 3 \\ 0 \\ 3 \\ 0 \\ 3 \\ 3 \\ 1 \\ 3 \\ 5 \\ 2 \\ 4 \\ 3 \\ 1 \\ 3 \\ 1 \\ 0 \\ 2 \\ 1 \\ 1 \\ 0 \\ 2 \\ 1 \\ 1 \\ 0 \\ 1 \\ 1 \\ 0 \\ 1 \\ 1 \\ 1 \\ 1$	$ \begin{array}{c} 1\\ 0\\ 3\\ 0\\ 1\\ 3\\ 1\\ 0\\ 0\\ 1\\ 0\\ 0\\ 1\\ 2\\ 2\\ 2\\ 2\\ 0\\ 0\\ 0\\ 0\\ 0\\ 0\\ 0\\ 0\\ 0\\ 0\\ 0\\ 0\\ 0\\$	$\begin{array}{cccccccccccccccccccccccccccccccccccc$	1         1         1         1         1         1         1         1         1         1         1         1         1         0 <td< td=""><td></td><td>17       4       8       7       13       7       10       7       5       8       13       12       7       9       2       5       14</td></td<>		17       4       8       7       13       7       10       7       5       8       13       12       7       9       2       5       14
3/13 2017 Date 11/10 11/13 11/15 11/18 11/21 11/22 12/2	at BSC Tc <b>P-18 Sec</b> <b>Opponent</b> vs Omaha at USU UMW at LT vs Bingh vs SEMO at Fresno Bethesda at Milw at CMU UCSB Denver at Omaha at SUU at NAU UND at PSU at Sac UM NAU SUU at UND at UND at UND at UND		Min           32           29           26           30           29           21           18           25           17           20           21           18           25           17           20           21           22           23           27           20           24           19           28           23           27           26           24	FG           8-15           1-7           3-10           3-12           3-8           2-4           4-7           4-6           2-6           8-12           4-8           2-6           2-6           2-6           2-6           2-6           2-6           2-6           2-6           2-6           2-6           2-6           2-6           2-6           2-8	3FG           0-2           1-3           0-1           0-2           0-1           0-0           1-1           0-0           0-1           0-0           0-1           0-0           0-1           0-2           0-1           0-2           0-1           1-2           0-1           1-2           0-1           1-2           0-1           1-2           0-1	$\begin{array}{c} 1-2 \\ 1-2 \\ 2-2 \\ 1-2 \\ 7-9 \\ 3-6 \\ 2-2 \\ 2-6 \\ 3-4 \\ 3-4 \\ 3-4 \\ 3-4 \\ 4-6 \\ 1-1 \\ 9-9 \\ 3-4 \\ 4-6 \\ 1-1 \\ 9-9 \\ 3-4 \\ 2-2 \\ 2-4 \\ 2-2 \\ 5-7 \\ 0-0 \\ 1-3 \\ 5-5 \\ 0-0 \end{array}$	$\begin{array}{cccccccccccccccccccccccccccccccccccc$	$     \begin{array}{r}       8 \\       4 \\       5 \\       3 \\       8 \\       5 \\       4 \\       5 \\       4 \\       5 \\       4 \\       1 \\       5 \\       7 \\       7 \\       7 \\       7 \\       6 \\       6 \\       8 \\       4 \\       12 \\       6 \\       8 \\       2 \\       3 \\       3     \end{array} $	$\begin{array}{c} 4 \\ 4 \\ 2 \\ 2 \\ 3 \\ 0 \\ 3 \\ 0 \\ 3 \\ 3 \\ 1 \\ 3 \\ 5 \\ 2 \\ 4 \\ 3 \\ 1 \\ 3 \\ 1 \\ 0 \\ 2 \\ 1 \\ 3 \\ 1 \\ 3 \\ 1 \\ 3 \\ 1 \\ 3 \\ 1 \\ 3 \\ 1 \\ 3 \\ 1 \\ 3 \\ 1 \\ 3 \\ 1 \\ 3 \\ 1 \\ 3 \\ 3$	$\begin{array}{c} 1 \\ 0 \\ 3 \\ 0 \\ 1 \\ 3 \\ 1 \\ 0 \\ 1 \\ 0 \\ 0 \\ 1 \\ 0 \\ 0 \\ 1 \\ 2 \\ 2 \\ 2 \\ 2 \\ 2 \\ 2 \\ 0 \\ 0 \\ 1 \\ 1 \\ 1 \\ 0 \\ 0 \\ 1 \\ 1 \\ 0 \\ 0$	2       1         3       0         2       1         3       1         0       1         2       1         1       1         2       0         1       1         3       0         2       0         1       1         3       0         2       0         1       1         5       0         4       1         3       0         2       0         4       1         3       0         2       0         3       0         2       0         3       0         2       0         3       0         3       0         3       0         3       0	1         1         1         1         1         1         1         1         1         1         1         1         1         0 <td< td=""><td></td><td><math display="block">\begin{array}{c} 17\\ 4\\ 8\\ 7\\ 13\\ 7\\ 11\\ 10\\ 7\\ 5\\ 8\\ 13\\ 12\\ 7\\ 26\\ 11\\ 6\\ 12\\ 7\\ 9\\ 9\\ 2\\ 5\\ 14\\ 4\\ 4\\ \end{array}</math></td></td<>		$\begin{array}{c} 17\\ 4\\ 8\\ 7\\ 13\\ 7\\ 11\\ 10\\ 7\\ 5\\ 8\\ 13\\ 12\\ 7\\ 26\\ 11\\ 6\\ 12\\ 7\\ 9\\ 9\\ 2\\ 5\\ 14\\ 4\\ 4\\ \end{array}$
3/13 2017 Date 11/10 11/13 11/15 11/18 11/12 11/12 11/26 11/29 12/2	at BSC Tc Vs Omaha at USU UMW at LT vs Bingh. vs SEMO at Fresno Bethesda at Milw at CMU UCSB Denver at Omaha at SUU UNC UND at Sac UM NAU SUU at UNC Sac St	<b>ASS</b> <b>GS</b> * * * * * * * * * * * * * * * * * * *	Min           32           29           26           30           29           21           18           25           17           20           21           18           25           17           20           21           22           23           32           27           20           24           19           28           23           27           26           24           25	FG           8-15           1-7           3-10           3-12           3-8           2-4           4-7           4-6           2-6           1-4           3-6           5-9           2-6           8-12           4-8           2-6           2-10           1-5           2-6           4-8           2-6           2-10           1-5           2-8           2-8           2-7	3FG           0-2           1-3           0-1           0-2           0-1           0-2           0-1           0-0           0-1           0-0           0-1           0-0           0-1           0-0           0-1           0-2           0-2           0-2           0-2           0-1           1-2           0-1           1-2           0-1           1-2           0-1           1-2           0-1           1-2           0-1           1-2           0-1           1-2           0-1           1-2           0-1           0-1	$\begin{array}{c} 1-2 \\ 1-2 \\ 2-2 \\ 1-2 \\ 7-9 \\ 3-6 \\ 2-2 \\ 2-6 \\ 3-4 \\ 2-2 \\ 2-6 \\ 3-4 \\ 2-2 \\ 2-4 \\ 2-2 \\ 3-4 \\ 4-6 \\ 1-1 \\ 9-9 \\ 3-4 \\ 2-2 \\ 2-2 \\ 5-7 \\ 0-0 \\ 1-3 \\ 5-5 \\ 0-0 \\ 6-6 \\ \end{array}$	$\begin{array}{cccccccccccccccccccccccccccccccccccc$	$\begin{array}{c} 8\\ 4\\ 5\\ 3\\ 8\\ 5\\ 4\\ 5\\ 4\\ 1\\ 5\\ 7\\ 10\\ 7\\ 6\\ 6\\ 11\\ 12\\ 6\\ 8\\ 4\\ 12\\ 6\\ 8\\ 2\\ 3\\ 8\\ 8\end{array}$	$\begin{array}{c} 4 \\ 4 \\ 2 \\ 2 \\ 3 \\ 0 \\ 3 \\ 0 \\ 3 \\ 4 \\ 3 \\ 1 \\ 3 \\ 5 \\ 2 \\ 4 \\ 3 \\ 1 \\ 3 \\ 1 \\ 0 \\ 2 \\ 1 \\ 3 \\ 1 \\ 1 \\ 0 \\ 2 \\ 1 \\ 3 \\ 1 \\ 1 \\ 1 \\ 1 \\ 1 \\ 1 \\ 1 \\ 1$	$\begin{array}{c} 1 \\ 0 \\ 3 \\ 0 \\ 1 \\ 1 \\ 0 \\ 0 \\ 1 \\ 0 \\ 0 \\ 2 \\ 1 \\ 0 \\ 0 \\ 1 \\ 2 \\ 2 \\ 2 \\ 2 \\ 2 \\ 2 \\ 2 \\ 0 \\ 0 \\ 1 \\ 0 \\ 0 \\ 1 \\ 0 \\ 0 \\ 0 \\ 1 \\ 0 \\ 0$	2       1         3       0         2       1         3       1         0       1         2       1         1       1         2       0         1       1         3       0         2       0         1       1         3       0         2       0         1       1         5       0         4       1         3       0         2       0         3       0         2       0         3       0         3       0         3       0         3       0	1         1         1         1         1         1         1         1         1         1         1         1         0 <td< td=""><td></td><td><math display="block">\begin{array}{c} 17\\ 4\\ 8\\ 7\\ 13\\ 7\\ 11\\ 10\\ 7\\ 5\\ 8\\ 13\\ 12\\ 7\\ 7\\ 26\\ 11\\ 6\\ 12\\ 7\\ 9\\ 2\\ 5\\ 5\\ 14\\ 4\\ 10\\ \end{array}</math></td></td<>		$\begin{array}{c} 17\\ 4\\ 8\\ 7\\ 13\\ 7\\ 11\\ 10\\ 7\\ 5\\ 8\\ 13\\ 12\\ 7\\ 7\\ 26\\ 11\\ 6\\ 12\\ 7\\ 9\\ 2\\ 5\\ 5\\ 14\\ 4\\ 10\\ \end{array}$
3/13 2017 Date 11/10 11/13 11/15 11/18 11/21 11/22 11/26 12/2 12/2 12/1 12/2	at BSC Tc Opponent vs Omaha at USU UMW at LT vs Bingh vs SEMO at Fresno Bethesda at Milw at CMU UCSB Denver at Omaha at SUU at NAU UNC UND at SUU at SuU UM NAU SUU at UNC SuU at UNC SuS Sa St PSU	ASS GS * * * * * * * * * * * * * * * * * * *	Min           32           29           26           30           29           21           18           25           17           20           27           22           23           32           27           20           24           25           17	$\begin{array}{c} {\rm FG} \\ 8-15 \\ 1-7 \\ 3-10 \\ 3-12 \\ 3-8 \\ 2-4 \\ 4-7 \\ 4-6 \\ 2-6 \\ 1-4 \\ 3-6 \\ 5-9 \\ 4-9 \\ 3-6 \\ 8-12 \\ 4-8 \\ 2-6 \\ 8-12 \\ 4-8 \\ 2-6 \\ 5-9 \\ 2-6 \\ 2-6 \\ 2-6 \\ 2-6 \\ 2-8 \\ 2-8 \\ 2-7 \\ 4-7 \\ 4-7 \\ \end{array}$	3FG           0-2           1-3           0-1           0-2           0-1           0-2           0-1           0-0           1-1           0-0           0-1           0-0           0-1           0-0           0-1           0-2           0-3           0-4           0-5           0-1           1-2           0-1           0-1           1-2           0-1           0-1           0-1           0-1           0-1           0-1           0-1           0-1           0-1           0-1           0-1	$\begin{array}{c} 1-2 \\ 1-2 \\ 2-2 \\ 1-2 \\ 7-9 \\ 3-6 \\ 2-2 \\ 2-6 \\ 3-4 \\ 3-4 \\ 2-4 \\ 3-4 \\ 3-4 \\ 2-4 \\ 3-4 \\ 2-4 \\ 3-4 \\ 2-2 \\ 2-4 \\ 2-2 \\ 2-2 \\ 2-4 \\ 2-2 \\ 2-2 \\ 5-7 \\ 0-0 \\ 1-3 \\ 5-5 \\ 0-0 \\ 1-3 \\ 5-5 \\ 0-0 \\ 1-3 \\ 5-5 \\ 0-0 \\ 3-6 \\ 3-6 \\ \end{array}$	$\begin{array}{cccccccccccccccccccccccccccccccccccc$	$     \begin{array}{r}       8 \\       4 \\       5 \\       3 \\       8 \\       5 \\       4 \\       5 \\       4 \\       5 \\       4 \\       1 \\       5 \\       7 \\       7 \\       7 \\       7 \\       6 \\       6 \\       8 \\       4 \\       12 \\       6 \\       8 \\       2 \\       3 \\       3     \end{array} $	$\begin{array}{c} 4 \\ 4 \\ 2 \\ 2 \\ 3 \\ 0 \\ 3 \\ 0 \\ 3 \\ 4 \\ 3 \\ 1 \\ 3 \\ 5 \\ 2 \\ 4 \\ 3 \\ 1 \\ 3 \\ 1 \\ 0 \\ 2 \\ 1 \\ 3 \\ 1 \\ 2 \\ 1 \\ 1$	$\begin{array}{c} 1 \\ 0 \\ 3 \\ 0 \\ 1 \\ 1 \\ 0 \\ 1 \\ 0 \\ 0 \\ 1 \\ 0 \\ 0$	$\begin{array}{cccccccccccccccccccccccccccccccccccc$	1         1         1         1         1         1         1         1         1         1         1         1         1         1         0 <td< td=""><td></td><td><math display="block">\begin{array}{c} 17\\ 4\\ 8\\ 7\\ 13\\ 7\\ 11\\ 10\\ 7\\ 5\\ 8\\ 13\\ 12\\ 7\\ 26\\ 11\\ 6\\ 12\\ 7\\ 9\\ 2\\ 2\\ 5\\ 5\\ 14\\ 4\\ 10\\ 11\\ 11\\ \end{array}</math></td></td<>		$\begin{array}{c} 17\\ 4\\ 8\\ 7\\ 13\\ 7\\ 11\\ 10\\ 7\\ 5\\ 8\\ 13\\ 12\\ 7\\ 26\\ 11\\ 6\\ 12\\ 7\\ 9\\ 2\\ 2\\ 5\\ 5\\ 14\\ 4\\ 10\\ 11\\ 11\\ \end{array}$
3/13 2017 Date 11/10 11/13 11/15 11/18 11/21 11/22 11/26 12/2 12/2 12/1 12/2	at BSC Tc Opponent vs Omaha at USU UMW at LT vs Bingh vs SEMO at Fresno Bethesda at Millw at CMU UCSB Denver at Omaha at SUU UND at SUU UND at SUU at Sac UM NAU SUU at UND at UND	ASS (A) (A) (A) (A) (A) (A) (A) (A)	Min           32           29           26           30           29           21           18           25           17           20           21           18           25           17           20           21           22           23           32           27           20           24           19           28           23           27           26           24           25	FG           8-15           1-7           3-10           3-12           3-8           2-4           4-7           4-6           2-6           1-4           3-6           5-9           4-9           3-6           5-9           2-6           2-7           4-8           2-6           2-70           1-5           2-6           4-8           2-7           4-7           9-17	3FG           0-2           1-3           0-1           0-2           0-1           0-2           0-1           0-0           0-1           0-0           0-1           0-0           0-1           0-0           0-1           0-2           0-2           0-2           0-2           0-1           1-2           0-1           1-2           0-1           1-2           0-1           1-2           0-1           1-2           0-1           1-2           0-1           1-2           0-1           1-2           0-1           0-1	$\begin{array}{c} 1-2 \\ 1-2 \\ 1-2 \\ 2-2 \\ 1-2 \\ 3-6 \\ 2-2 \\ 2-6 \\ 3-4 \\ 3-4 \\ 3-4 \\ 3-4 \\ 3-4 \\ 4-6 \\ 1-1 \\ 9-9 \\ 9-9 \\ 3-4 \\ 2-2 \\ 2-4 \\ 2-2 \\ 5-7 \\ 0-0 \\ 1-3 \\ 5-5 \\ 0-0 \\ 1-3 \\ 5-5 \\ 0-0 \\ 6-6 \\ 3-6 \\ 3-4 \\ \end{array}$	$\begin{array}{cccccccccccccccccccccccccccccccccccc$	$\frac{8}{4}$ $\frac{4}{5}$ $\frac{3}{8}$ $\frac{5}{4}$ $\frac{4}{1}$ $\frac{1}{5}$ $\frac{7}{7}$ $\frac{10}{7}$ $\frac{6}{6}$ $\frac{11}{18}$ $\frac{4}{12}$ $\frac{6}{8}$ $\frac{2}{3}$ $\frac{3}{5}$ $\frac{4}{4}$	$\begin{array}{c} 4 \\ 4 \\ 2 \\ 2 \\ 3 \\ 0 \\ 3 \\ 0 \\ 3 \\ 4 \\ 3 \\ 1 \\ 3 \\ 5 \\ 2 \\ 4 \\ 3 \\ 1 \\ 1 \\ 0 \\ 2 \\ 1 \\ 3 \\ 1 \\ 2 \\ 1 \\ 1 \\ 1 \\ 2 \\ 1 \\ 1 \\ 1 \\ 1$	$\begin{array}{c} 1 \\ 0 \\ 3 \\ 0 \\ 1 \\ 1 \\ 0 \\ 1 \\ 0 \\ 0 \\ 1 \\ 0 \\ 0$	2       1         3       0         2       1         3       1         0       1         2       1         1       1         2       0         1       1         3       0         2       0         1       1         3       0         2       0         1       1         5       0         4       1         3       0         2       0         3       0         2       0         3       0         3       0         3       0         3       0	1         1         1         1         1         1         1         1         1         1         1         1         1         1         0 <td< td=""><td></td><td><math display="block">\begin{array}{c} 17\\ 4\\ 8\\ 7\\ 13\\ 7\\ 11\\ 10\\ 7\\ 5\\ 8\\ 13\\ 12\\ 7\\ 26\\ 11\\ 12\\ 7\\ 226\\ 11\\ 12\\ 7\\ 9\\ 2\\ 5\\ 14\\ 4\\ 10\\ 11\\ 24\\ \end{array}</math></td></td<>		$\begin{array}{c} 17\\ 4\\ 8\\ 7\\ 13\\ 7\\ 11\\ 10\\ 7\\ 5\\ 8\\ 13\\ 12\\ 7\\ 26\\ 11\\ 12\\ 7\\ 226\\ 11\\ 12\\ 7\\ 9\\ 2\\ 5\\ 14\\ 4\\ 10\\ 11\\ 24\\ \end{array}$
3/13 <b>2017</b> Date 11/10 11/13 11/15 11/18 11/21 11/22 11/26 11/29 12/2 12/5 12/9 12/18 12/21 12/28	at BSC Tc Opponent vs Omaha at USU UMW at LT vs Bingh vs SEMO at Fresno Bethesda at Milw at CMU UCSB Denver at Omaha at SUU at NAU UNC UND at SUU at SuU UM NAU SUU at UNC SuU at UNC SuS Sa St PSU	ASS GS * * * * * * * * * * * * * * * * * * *	Min           32           29           26           30           29           21           18           25           17           20           27           22           23           32           27           20           24           25           17	$\begin{array}{c} {\rm FG} \\ 8-15 \\ 1-7 \\ 3-10 \\ 3-12 \\ 3-8 \\ 2-4 \\ 4-7 \\ 4-6 \\ 2-6 \\ 1-4 \\ 3-6 \\ 5-9 \\ 4-9 \\ 3-6 \\ 8-12 \\ 4-8 \\ 2-6 \\ 8-12 \\ 4-8 \\ 2-6 \\ 5-9 \\ 2-6 \\ 2-6 \\ 2-6 \\ 2-6 \\ 2-8 \\ 2-8 \\ 2-7 \\ 4-7 \\ 4-7 \\ \end{array}$	3FG           0-2           1-3           0-1           0-2           0-1           0-2           0-1           0-0           1-1           0-0           0-1           0-0           0-1           0-0           0-1           0-2           0-3           0-4           0-5           0-1           1-2           0-1           0-1           1-2           0-1           0-1           0-1           0-1           0-1           0-1           0-1           0-1           0-1           0-1           0-1	$\begin{array}{c} 1-2 \\ 1-2 \\ 2-2 \\ 1-2 \\ 7-9 \\ 3-6 \\ 2-2 \\ 2-6 \\ 3-4 \\ 3-4 \\ 2-4 \\ 3-4 \\ 3-4 \\ 2-4 \\ 3-4 \\ 2-4 \\ 3-4 \\ 2-2 \\ 2-4 \\ 2-2 \\ 2-2 \\ 2-4 \\ 2-2 \\ 2-2 \\ 5-7 \\ 0-0 \\ 1-3 \\ 5-5 \\ 0-0 \\ 1-3 \\ 5-5 \\ 0-0 \\ 1-3 \\ 5-5 \\ 0-0 \\ 3-6 \\ 3-6 \\ \end{array}$	$\begin{array}{cccccccccccccccccccccccccccccccccccc$	$\begin{array}{c} 8\\ 4\\ 5\\ 3\\ 8\\ 5\\ 4\\ 5\\ 7\\ 10\\ 7\\ 6\\ 6\\ 11\\ 10\\ 7\\ 6\\ 6\\ 11\\ 12\\ 6\\ 8\\ 2\\ 3\\ 8\\ 5\\ 5\\ \end{array}$	$\begin{array}{c} 4 \\ 4 \\ 2 \\ 2 \\ 3 \\ 0 \\ 3 \\ 0 \\ 3 \\ 4 \\ 3 \\ 1 \\ 3 \\ 5 \\ 2 \\ 4 \\ 3 \\ 1 \\ 3 \\ 1 \\ 0 \\ 2 \\ 1 \\ 3 \\ 1 \\ 2 \\ 1 \\ 1$	$\begin{array}{c} 1 \\ 0 \\ 3 \\ 0 \\ 1 \\ 1 \\ 0 \\ 1 \\ 0 \\ 0 \\ 2 \\ 1 \\ 0 \\ 0 \\ 1 \\ 2 \\ 2 \\ 2 \\ 2 \\ 2 \\ 2 \\ 2 \\ 0 \\ 0 \\ 1 \\ 0 \\ 0 \\ 2 \\ \end{array}$	$\begin{array}{cccccccccccccccccccccccccccccccccccc$	1         1         1         1         1         1         1         1         1         1         1         1         1         1         0 <td< td=""><td></td><td><math display="block">\begin{array}{c} 17\\ 4\\ 8\\ 7\\ 13\\ 7\\ 11\\ 10\\ 7\\ 5\\ 8\\ 13\\ 12\\ 7\\ 26\\ 11\\ 6\\ 12\\ 7\\ 9\\ 2\\ 2\\ 5\\ 5\\ 14\\ 4\\ 10\\ 11\\ 11\\ \end{array}</math></td></td<>		$\begin{array}{c} 17\\ 4\\ 8\\ 7\\ 13\\ 7\\ 11\\ 10\\ 7\\ 5\\ 8\\ 13\\ 12\\ 7\\ 26\\ 11\\ 6\\ 12\\ 7\\ 9\\ 2\\ 2\\ 5\\ 5\\ 14\\ 4\\ 10\\ 11\\ 11\\ \end{array}$
3/13 2017 Date 11/10 11/13 11/15 11/15 11/12 11/25 12/9 12/18 12/21 12/28 12/30 1/4 1/10 1/25 1/27 1/27 2/3 2/8 2/10 2/15	at BSC Tc Opponent vs Omaha at USU UMW at LT vs Bingh vs SEMO at Fresno Bethesda at Millw at CMU UCSB Denver at Omaha at SUU UND at SUU UND at SUU at Sac UM NAU SUU at UND at UND	ASS (A) (A) (A) (A) (A) (A) (A) (A)	Min 32 29 26 30 29 29 29 21 18 25 17 20 27 22 23 32 27 20 24 29 27 20 24 29 27 20 24 19 28 23 27 20 24 27 20 24 29 20 27 20 20 29 29 29 29 29 29 29 29 29 29 29 29 29	FG           8-15           1-7           3-10           3-12           3-8           2-4           4-7           4-6           2-6           1-4           3-6           5-9           4-9           3-6           5-9           2-6           2-7           4-8           2-6           2-70           1-5           2-6           4-8           2-7           4-7           9-17	3FG           0-2           1-3           0-1           0-2           0-1           0-2           0-1           0-0           1-1           0-0           0-0           0-1           0-0           0-1           0-2           0-1           0-2           0-1           0-1           0-1           0-1           0-1           0-1           0-1           0-1           0-1           0-1           0-1	$\begin{array}{c} 1-2 \\ 1-2 \\ 1-2 \\ 2-2 \\ 1-2 \\ 3-6 \\ 2-2 \\ 2-6 \\ 3-4 \\ 3-4 \\ 3-4 \\ 3-4 \\ 3-4 \\ 4-6 \\ 1-1 \\ 9-9 \\ 9-9 \\ 3-4 \\ 2-2 \\ 2-4 \\ 2-2 \\ 5-7 \\ 0-0 \\ 1-3 \\ 5-5 \\ 0-0 \\ 1-3 \\ 5-5 \\ 0-0 \\ 6-6 \\ 3-6 \\ 3-4 \\ \end{array}$	$\begin{array}{cccccccccccccccccccccccccccccccccccc$	$\frac{8}{4}$ $\frac{4}{5}$ $\frac{3}{8}$ $\frac{5}{4}$ $\frac{4}{1}$ $\frac{1}{5}$ $\frac{7}{7}$ $\frac{10}{7}$ $\frac{6}{6}$ $\frac{11}{18}$ $\frac{4}{12}$ $\frac{6}{8}$ $\frac{2}{3}$ $\frac{3}{5}$ $\frac{4}{4}$	$\begin{array}{c} 4 \\ 4 \\ 2 \\ 2 \\ 3 \\ 0 \\ 3 \\ 0 \\ 3 \\ 4 \\ 3 \\ 1 \\ 3 \\ 5 \\ 2 \\ 4 \\ 3 \\ 1 \\ 1 \\ 0 \\ 2 \\ 1 \\ 3 \\ 1 \\ 2 \\ 1 \\ 1 \\ 1 \\ 2 \\ 1 \\ 1 \\ 1 \\ 1$	$\begin{array}{c} 1 \\ 0 \\ 3 \\ 0 \\ 1 \\ 3 \\ 1 \\ 0 \\ 1 \\ 0 \\ 0 \\ 1 \\ 0 \\ 0 \\ 1 \\ 2 \\ 2 \\ 2 \\ 2 \\ 2 \\ 2 \\ 2 \\ 0 \\ 0 \\ 1 \\ 0 \\ 0 \\ 2 \\ 0 \\ 0 \\ 0 \\ 0 \\ 0 \\ 0 \\ 0$	$\begin{array}{cccccccccccccccccccccccccccccccccccc$	1         1         1         1         1         1         1         0         1         1		$\begin{array}{c} 17\\ 4\\ 8\\ 7\\ 13\\ 7\\ 11\\ 10\\ 7\\ 5\\ 8\\ 13\\ 12\\ 7\\ 226\\ 11\\ 12\\ 7\\ 226\\ 11\\ 12\\ 7\\ 9\\ 2\\ 5\\ 14\\ 4\\ 10\\ 11\\ 24\\ \end{array}$
3/13 2017 Date 11/10 11/13 11/15 11/12 11/22 11/26 11/29 12/21 12/2	at BSC To <b>V-18 See</b> <b>Opponent</b> vs Omaha at USU UMW at LT vs Bingh vs SEMO at Fresno Bethesda at Milw at Milw at CMU UCSB Denver at Omaha at SUU at SUU uND at SUU uND at PSU at UND at UND a	<b>ASS</b> <b>GS</b> <b>*</b> * * * * * * * * * * * * * * * * * *	Min           32           29           26           30           29           21           18           25           17           20           27           23           32           27           20           24           19           28           27           26           24           19           28           27           26           24           19           28           27           26           24           19           28           27           26           17           26           17	FG           8-15           1-7           3-10           3-12           3-8           2-4           4-7           4-6           2-6           1-4           3-6           5-9           4-9           3-6           5-9           4-9           2-6           1-5           2-6           1-5           2-6           4-8           2-9           2-6           4-8           2-70           1-5           2-6           4-8           2-8           2-7           4-7           9-17           4-7	3FG           0-2           1-3           0-1           0-2           0-1           0-2           0-1           0-0           1-1           0-0           0-1           0-0           0-1           0-0           0-1           0-2           0-1           0-2           0-1           0-1           0-1           0-1           0-1           0-1           0-1           0-1           0-1           0-1           0-1           0-1           0-2           0-1           0-1           0-2           0-1           0-1           0-1           0-0           3-5           0-0	$\begin{array}{c} 1-2 \\ 1-2 \\ 2-2 \\ 1-2 \\ 7-9 \\ 3-6 \\ 2-2 \\ 2-6 \\ 3-4 \\ 3-4 \\ 3-4 \\ 3-4 \\ 3-4 \\ 4-6 \\ 1-1 \\ 9-9 \\ 3-4 \\ 2-2 \\ 2-4 \\ 2-2 \\ 2-4 \\ 2-2 \\ 5-7 \\ 0-0 \\ 1-3 \\ 5-5 \\ 0-0 \\ 6-6 \\ 3-6 \\ 3-4 \\ 3-6 \\ \end{array}$	$\begin{array}{cccccccccccccccccccccccccccccccccccc$	$\begin{array}{c} 8\\ 4\\ 5\\ 3\\ 8\\ 5\\ 4\\ 5\\ 4\\ 1\\ 5\\ 7\\ 7\\ 6\\ 6\\ 11\\ 8\\ 4\\ 12\\ 6\\ 8\\ 2\\ 3\\ 8\\ 8\\ 5\\ 5\\ 4\\ 5\\ 5\\ 5\\ 5\\ 5\\ 5\\ 5\\ 5\\ 5\\ 5\\ 5\\ 5\\ 5\\$	$\begin{array}{c} 4 \\ 4 \\ 2 \\ 2 \\ 3 \\ 0 \\ 3 \\ 0 \\ 3 \\ 4 \\ 3 \\ 1 \\ 3 \\ 5 \\ 2 \\ 4 \\ 3 \\ 1 \\ 3 \\ 1 \\ 0 \\ 2 \\ 1 \\ 3 \\ 1 \\ 2 \\ 1 \\ 1$	$\begin{array}{c} 1 \\ 0 \\ 3 \\ 0 \\ 1 \\ 1 \\ 0 \\ 1 \\ 0 \\ 0 \\ 1 \\ 0 \\ 0$	$\begin{array}{cccccccccccccccccccccccccccccccccccc$	1         1         1         1         1         1         1         0		$\begin{array}{c} 17\\ 4\\ 8\\ 7\\ 13\\ 7\\ 11\\ 10\\ 7\\ 5\\ 8\\ 13\\ 12\\ 7\\ 26\\ 11\\ 6\\ 12\\ 7\\ 26\\ 11\\ 12\\ 7\\ 9\\ 2\\ 5\\ 14\\ 4\\ 10\\ 11\\ 24\\ 11\\ 11\\ 24\\ 11\\ 11\\ 11\\ 11\\ 11\\ 11\\ 11\\ 11\\ 11\\ 1$
3/13 2017 Date 11/10 11/13 11/15 11/18 11/21 11/22 11/26 11/29 12/2	at BSC Tc <b>Vs Omaha</b> at USU UMW at LT vs Bingh vs SEMO at Fresno Bethesda at Milw at CMU UCSB Denver at CMU UCSB Denver at Omaha at SUU at NAU UND at SUU at Sac UM NAU SUU at UND at UND a	ASGS * * * * * * * * * * * * * * * * * *	Min           32           29           26           30           29           21           18           25           17           20           27           23           32           27           23           32           27           20           24           19           28           23           27           26           24           19           28           21           22           23           24           19           28           23           24           19           26           17           26           17           25	FG           8-15           1-7           3-10           3-12           3-8           2-4           4-7           4-6           1-7           3-6           5-9           4-9           3-6           5-9           4-8           2-6           2-10           1-5           2-6           4-8           2-6           4-8           2-7           4-7           9-17           5-11	3FG           0-2           1-3           0-1           0-2           0-1           0-0           1-1           0-0           0-1           0-0           0-1           0-0           0-1           0-2           0-1           0-2           0-1           0-2           0-1           0-2           0-1           0-1           1-2           0-1           0-1           0-1           0-1           0-1           0-1           0-2           0-1           0-1           0-1           0-1           0-1           0-1           0-1           0-1           0-2           0-1           0-1           0-2           0-1           0-2           0-1           0-3	$\begin{array}{c} 1-2 \\ 1-2 \\ 2-2 \\ 1-2 \\ 7-9 \\ 3-6 \\ 2-2 \\ 2-6 \\ 3-4 \\ 3-4 \\ 3-4 \\ 3-4 \\ 4-6 \\ 1-1 \\ 9-9 \\ 3-4 \\ 2-2 \\ 2-4 \\ 2-2 \\ 5-7 \\ 0-0 \\ 1-3 \\ 5-5 \\ 0-0 \\ 6-6 \\ 3-6 \\ 3-6 \\ 1-2 \\ \end{array}$	$\begin{array}{cccccccccccccccccccccccccccccccccccc$	$\begin{array}{c} 8\\ 4\\ 5\\ 3\\ 8\\ 5\\ 5\\ 4\\ 1\\ 5\\ 7\\ 7\\ 6\\ 6\\ 6\\ 11\\ 8\\ 4\\ 12\\ 6\\ 8\\ 2\\ 3\\ 8\\ 5\\ 5\\ 6\\ 6\\ \end{array}$	$\begin{array}{c} 4\\ 4\\ 2\\ 2\\ 3\\ 0\\ 3\\ 0\\ 3\\ 0\\ 3\\ 4\\ 3\\ 1\\ 3\\ 5\\ 2\\ 4\\ 3\\ 1\\ 1\\ 3\\ 1\\ 0\\ 2\\ 1\\ 3\\ 1\\ 2\\ 1\\ 2\\ 2\\ 2\\ 2\end{array}$	$\begin{array}{c} 1 \\ 0 \\ 3 \\ 0 \\ 1 \\ 1 \\ 0 \\ 0 \\ 1 \\ 0 \\ 0 \\ 2 \\ 1 \\ 0 \\ 0 \\ 1 \\ 2 \\ 2 \\ 2 \\ 2 \\ 2 \\ 0 \\ 0 \\ 1 \\ 0 \\ 0 \\ 1 \\ 1 \\ 1 \\ 1 \\ 1$	$\begin{array}{cccccccccccccccccccccccccccccccccccc$	1         1         1         1         1         1         1         1         1         1         1         1         1         1         0		$\begin{array}{c} 17\\ 4\\ 8\\ 7\\ 7\\ 13\\ 7\\ 11\\ 10\\ 7\\ 5\\ 5\\ 13\\ 12\\ 7\\ 26\\ 11\\ 12\\ 7\\ 26\\ 11\\ 12\\ 7\\ 9\\ 2\\ 5\\ 14\\ 4\\ 10\\ 11\\ 12\\ 24\\ 11\\ 12\\ 12\\ 12\\ 12\\ 12\\ 12\\ 12\\ 12\\ 12$



Montana State: (Records) Holds MSU single-season records in scoring (739) and three-point field goals (120), and career three-pointer (307) records... currently 3rd in MSU history in scoring (1,861)... 10th in Big Sky history in points, 2nd in three-point field goals. (2018) Missed La Tech game, his first DNP as a Bobcat, and much of CMU with an injury... Cancun Challenge Mayan Division MVP... 11 career 30-point games and 47 career 20-point games... had a seven-game stretch of six blocked shots earlier ... Preseason All-Big Sky and Big Sky MVP, Preseason Watch Lists for Lute Olson Preseason Player of the Year and Julius Erving Small Forward of the Year. (2017) Finished the season fourth in the nation in career scoring (1,317 points) among Division I sophomores (behind Campbell's Chris Clemons, Mike Daum of South Dakota State, and Marcus Evans of Rice) and 31st among all underclassmen... 7th in Division I with 23.1 points a game and 3.69 treys per game... finished 2nd in the Big Sky in five categories, including total points (739)... scored at least 20 points 21 times this season and 34 times in his 63 career games, and has topped 30 points eight times in 2016-17 and 10 times as a Bobcat... his 42 points against Milwaukee was tied for 17th-most in a game this year in Division I... fastest Bobcat and one of five fastest Big Sky players ever to 1,000 points... Preseason All-Big Sky. (2016) Capped the best freshman season at MSU in at least 50 years by earning Big Sky Freshman of the Year honors... his 578 points was second-most among all players in their FOY season, and was eighth-most in a season in MSU history ... 96 three-pointers was secondmost among Division I freshmen and an MSU single-season record... fastest Bobcat to 100, 200, 300, 400 and 500 points... 163 rebounds was second-most among MSU frosh all-time.

**Rock Island:** Two-time all-state... averaged 17.3 points, 4.7 rebounds and 3.5 assists a game as a senior... co-captain of Quad Cities All-Metro squad... Illinois State Player of the Year finalist.

#### Academics: Enrolled in Business

**Personal:** Tyler Jordan Hall was born in Rock Island, Ill... one of two children of Laura and Henry Hall, who both played hoops at Augustana... grandfather Henry Hall Sr. played in the St. Louis Cardinals system... former teammates include Cortez Seales of North Dakota and Creighton's Marion Stewart.

#### **2018-19 Season Superlatives**

Points	30	at Colorado State (11/14/18)
Field Goals Made	10	at Colorado State (11/14/18)
Field Goal Attempts	20	at Colorado State (11/14/18)
	14	PRESENTATION (11/11/18)
3-Point Field Goals Made	7	at Colorado State (11/14/18)
3-Point FG Attempts	16	at Colorado State (11/14/18)
Free Throws Made	3	twice
Free Throw Attempts	5	at Colorado State (11/14/18)
Rebounds	6	twice
Assists	3	PRESENTATION (11/11/18)
Steals	2	at Indiana (11/09/18)
Blocked Shots	2	PRESENTATION (11/11/18)
Turnovers	5	at Indiana (11/09/18)
Fouls	5	at Colorado State (11/14/18)
Minutes	37	at Colorado State (11/14/18)

### **Career Superlatives**

Points	42	MILWAUKEE (12/5/16)
Field Goals Made	15	MILWAUKEE (12/5/16)
Field Goal Attempts	27	vs. Southern Utah (3/6/17)
FG Pct (min 5 made)	.846 (11-13)	MONTANA (2-25-17)
3-Point FGs Made	8	NORTHERN ARIZ. (2/11/16)
3-Point FG Attempts	18	vs. Southern Utah (3/6/17)
3-Pt FG Pct (min 2)	1.000 (4-4)	at San Jose State (12/13/15)
Free Throws Made	12	IDAHO (1/26/17)
Free Throw Attempts	16	IDAHO (1/26/17)
FT Pct (min 3 made)	1.000 (7-7)	nine times
Rebounds	12	vs. Southern Utah (3/6/17)
Assists	6	at Omaha (12/10/16)
Steals	4	IDAHO (1/23/16)
Blocked Shots	3	ARIZ. CHRISTIAN (11/28/16)
Turnovers	6	twice
Fouls	5	twice

#### **Big Sky Career Scoring**

- 1. 2,169 Bogdan Bliznyuk, EWU, 2014-18
- 2. 2,012 Orlando Lightfoot, UI, 1991-94
- 3. 2,078 Jeremy Senglin, WSU, 2013-17
- 4. 2,019 Bruce Collings, WSU, 1976-80
- 5. 2,017 Larry Krystkowiak, UM, 1982-85
- 6. 1,944 Tanoka Beard, BSU, 1989-93
- 7. 1,934 Damian Lillard, WSU, 2008-12
- 8. 1,933 Steve Hayes, ISU, 1973-77
- 9. 1,928 Tyler Hall, MSU, 2015-
- 10. 1,864 Nate Holmstadt, MSU, 1995-99 5.
- MSU Career Scoring 1. 2,034 Larry Chanay, 1956-60
- 2. 1,928 Tyler Hall, 2015-
- 3. 1,864 Nate Holmstadt, 1995-99

#### **Big Sky Career 3-Point FGs**

- 1. 345 Jeremy Senglin, WSU, 2013-17
- 2. 327 Tyler Hall, MSU, 2015-
- 3. 308 Ross Land, NAU, 1996-00

Active Leaders Thru '18

- 4. 295 Kelly Golob, NAU, 2002-06
  - 289 James McGee, SUU, 2014-18

### **Career Statistics**

			Total		3-Point		F-Throw	s		Rebo	ounds								Scori	ng
Season	gp-gs	min/avg	fg-fga	pct	fg-fga	pct	ft-fta	pct	off	def	tot	avg	pf	fo	ast	to	blk	sti	pts	avg
2015-16	31-31	993/32.0	202-442	.457	96-223	.430	78-90	.867	26	137	163	5.3	68	1	51	56	8	28	578	18.6
2016-17	32-32	1106/34.6	240-504	.476	120-280	.429	139-166	.837	17	155	172	5.4	78	2	90	65	12	34	739	23.1
2017-18	31-30	995/32.1	174-428	.407	99-266	.372	97-107	.907	23	93	116	3.7	53	2	86	56	12	25	544	17.5
2018-19	4-4	121/30.3	23-61	.377	13-40	.325	8-11	.727	3	12	15	3.8	12	1	9	10	3	4	67	16.8
TOTAL	98-97	3215/32.8	639-1435	.445	328-809	.405	322-374	.861	69	397	466	4.8	211	6	236	187	35	91	1928	19.7

# Tyler Hall in Big Sky and NCAA Statistical Rankings 2018 2017 2016 Total DI BSC Total DI BSC Scoring Ava 17.5 135th 6th 23.1 7th 2nd 18.6 64th 6th

	Total	DI	BSC	Total	DI	BSC	Total	DI	BSC	Total	DI	BSC	
Scoring Avg	17.5	135th	6th	23.1	7th	2nd	18.6	64th	6th	19.8	8th		
3-Pt FG/Gm	3.19	17th	2nd	3.75	3rd	2nd	3.10	19th	3rd	3.35	5th		
3-Pt FGs	99	26th	2nd	120	5th	2nd	223	71st	4th	315	7th		
3-Pt FGAs	266	23rd	2nd	280	14th	2nd	223	71st	4th	769	12th		
3-Pt Pctg	.372	97th	4th	.429	18th	4th	.430	22nd	2nd	.410			
FT Pctg	.907	8th	1st	.837	84th	4th	.867	27th	2nd	.865	29th		

2018-19 Season Statistics	2016-17 Season Statistics
Date Opponent S Min FG 3FG FT OR DR Reb PF A T B S Pts	Date Opponent GS Min FG 3FG FT Off Def Reb PF A T B S Pts
<u>11/6 Utah St * 26 5-13 3-8 2-3 0 2 2 3 2 1 1 0 15</u>	11/11 at WaSt * 38 10-22 7-15 5-5 0 7 7 3 5 2 1 0 32
<u>11/9 at Indiana * 32 3-14 1-8 0-0 0 1 1 1 2 5 0 2 7</u>	<u>11/14 UL Laf * 36 8-15 4-8 8-8 1 4 5 2 2 6 0 2 28</u>
<u>11/11 Presentat. * 26 5-14 2-8 3-3 3 3 6 3 3 3 2 1 15</u>	<u>11/16 Rocky * 27 6-10 2-4 2-2 2 4 6 2 2 2 0 0 16</u>
<u>11/14 at CSU * 37 10-20 7-16 3-5 0 6 6 5 2 1 0 1 30</u>	<u>11/18 JMU * 33 8-16 2-7 6-7 0 4 4 3 2 0 0 0 24</u>
<u>11/17 at UCSB</u>	<u>11/21 at Rice * 29 9-21 6-12 4-4 2 7 9 1 2 1 0 1 28</u>
<u>11/21 at Ark.</u>	$\begin{array}{ c c c c c c c c c c c c c c c c c c c$
<u>11/24 at Omaha</u> 11/27 North Dak.	$\begin{array}{ c c c c c c c c c c c c c c c c c c c$
$\frac{11/27}{12/9} \text{ vs Wash St}$	12/1         at Utah         *         37         6-15         3-8         7-9         0         5         5         3         2         4         0         3         22           12/5         Milw.         *         33         15-25         6-12         6-7         2         2         4         2         1         0         1         0         42
$\frac{12/2}{12/18}$ at Denver	$\begin{array}{cccccccccccccccccccccccccccccccccccc$
12/29 *at SUU	$\frac{127}{12/10} \text{ at Omaha} * 34 5-15 5-13 0-0 1 6 7 2 6 3 1 1 15$
12/31 *at NAU	12/18 USD * 36 10-15 4-8 8-8 0 6 6 3 2 3 0 0 32
1/3 *PSU	12/21 CMU * 31 8-22 5-14 8-10 0 9 9 2 2 2 0 3 29
1/5 *Sac St	12/29 *Weber * 32 8-19 2-9 5-6 0 5 5 3 1 0 0 0 23
<u>1/10 *at Idaho</u>	12/31 *Id St * 28 4-9 2-5 2-2 0 2 2 2 3 2 1 2 12
<u>1/14 *UNC</u>	<u>1/5 *at EWU * 36 12-21 5-11 4-5 2 4 6 2 2 1 0 1 36</u>
<u>1/19 *at EWU</u>	1/7 *at Idaho * 43 9-20 5-10 9-10 0 2 2 2 0 4 0 0 32
<u>1/24 *Weber</u>	<u>1/12 *No Dak. * 34 10-15 2-5 1-2 0 11 11 3 4 3 1 0 23</u>
<u>1/26 *ISU</u>	1/14 *No Colo * 28 5-11 3-6 0-0 0 4 4 3 4 2 0 2 13
$\frac{2/2}{2/4}$ *uM	$\frac{1/19 * \text{at Sac} * 34 \ 6-12 \ 2-4 \ 3-3 \ 0 \ 2 \ 2 \ 2 \ 2 \ 4 \ 0 \ 1 \ 17}{1/21 * \text{at BSU} * 24 \ 8 \ 10 \ 2 \ 10 \ 2 \ 2 \ 0 \ 10 \ 10 \ 2 \ 2 \ 1 \ 1 \ 0 \ 22}$
2/4 *at UNC 2/7 *EWU	1/21         * at PSU         *         34         8-19         3-10         3-3         0         10         10         3         2         1         1         0         22           1/26         *Idaho         *         47         7-19         5-12         12-16         0         3         3         2         2         2         0         3         31
$\frac{2/7}{2/9}$ *Idaho	<u>1/26 *Idaho * 47 7-19 5-12 12-16 0 3 3 2 2 2 0 3 31</u> 1/28 *EWU * 40 8-16 3-6 0-0 0 3 3 1 5 0 0 1 19
2/14 *at ISU	$\frac{128}{2/4} + \frac{100}{4} + \frac{100}{3} + $
$\frac{2}{16}$ *at Weber	$\frac{2}{2} + \frac{1}{2} + \frac{1}$
2/23 *at UM	2/11 *at SUU * 33 6-14 3-10 8-8 1 3 4 2 4 2 0 1 23
<u>3/2 *NAU</u>	2/16 *PSU * 35 8-10 5-7 3-3 0 3 3 4 2 2 1 2 24
<u>3/4 *SUU</u>	2/18 *Sac * 31 6-11 4-8 4-4 1 3 4 3 4 2 0 1 20
<u>3/7 *at Sac</u>	2/25 *Mont * 34 11-13 6-8 9-11 0 6 6 1 1 2 0 0 37
<u>3/9 *at PSU</u>	<u>3/2 *at Id St * 33 8-11 4-6 0-2 0 6 6 3 3 2 1 4 20</u>
<u>3/13 at BSC Tou</u>	3/4         *at Weber*         31         2-11         2-7         5-6         0         7         7         5         4         1         0         1         11           3/6         \$vs SUU *         51         10-27         7-18         6-8         2         10         12         2         5         3         0         1         33
	5/0 \$V\$500 51 10-27 7-18 0-8 2 10 12 2 5 5 0 1 55
2017-18 Season Statistics	
	2015-16 Season Statistics
Date Opponent GS Min FG 3FG FT Off Def Reb PF A T B S Pts	2015-16 Season Statistics Date Opponent GS Min FG 3FG FT Off Def Reb PF A T B S Pts
Date         Opponent GS Min         FG         3FG         FT         Off Def Reb         PF         A         T         B         S         Pts           11/10         vs Omaha*         42         8-20         3-10         0-0         0         3         3         2         3         1         0         1         19	Date Opponent GS Min FG 3FG FT Off Def Reb PF A T B S Pts
Date         Opponent GS Min         FG         3FG         FT         Off Def Reb         PF         A         T         B         S         Pts           11/10         vs Omaha*         42         8-20         3-10         0-0         0         3         3         2         3         1         0         1         19           11/13         at USU         *         31         5-17         3-11         2-2         2         1         3         2         5         1         0         1         15	Date Opponent GS Min FG 3FG FT Off Def Reb PF A T B S Pts
Date         Opponent GS Min         FG         3FG         FT         Off Def Reb         PF         A         T         B         S         Pts           11/10         vs Omaha*         42         8-20         3-10         0-0         0         3         3         2         3         1         0         1         19           11/13         at USU         *         31         5-17         3-11         2-2         2         1         3         2         5         1         0         1         15	Date         Opponent         GS Min         FG         3FG         FT         Off Def Reb         PF         A         T         B         S         Pts           11/13         at Haw         *         35         5-11         1-5         4-4         0         5         5         2         4         2         0         0         15
Date         Opponent GS Min         FG         3FG         FT         Off Def Reb         PF         A         T         B         S         Pts           11/10         vs Omaha*         42         8-20         3-10         0-0         0         3         3         2         3         1         0         1         19           11/13         at USU         *         31         5-17         3-11         2-2         2         1         3         2         5         1         0         1         15           11/15         UMW         *         22         9-12         7-8         7-8         0         2         2         1         3         0         0         32	Date         Opponent         GS         Min         FG         3FG         FT         Off Def         Reb         PF         A         T         B         S         Pts           11/13         at Haw         *         35         5-11         1-5         4-4         0         5         5         2         4         2         0         0         15           11/14         vs. Hilo         *         31         5-10         2-5         2-3         0         5         5         4         2         1         0         0         14           11/15         vs. Nev         *         24         2-12         0-1         0-0         1         2         3         1         0         0         4           11/20         SJSU         *         25         5-7         2-3         4-4         0         2         2         2         1         2         0         16
$\begin{array}{ c c c c c c c c c c c c c c c c c c c$	Date         Opponent         GS         Min         FG         3FG         FT         Off Def         Reb         PF         A         T         B         S         Pts           11/13         at Haw         * 35         5-11         1-5         4-4         0         5         5         2         4         2         0         0         15           11/14         vs. Hilo         * 31         5-10         2-5         2-3         0         5         5         4         2         1         0         0         14           11/15         vs. Nev         * 24         2-12         0-1         0-0         1         2         3         1         0         1         0         0         4           11/20         SISU         * 25         5-7         2-3         4-4         0         2         2         1         1         0         2         25           11/20         SISU         * 32         10-19         5-9         0-0         0         2         2         1         1         0         2         25
$\begin{array}{ c c c c c c c c c c c c c c c c c c c$	
$\begin{array}{ c c c c c c c c c c c c c c c c c c c$	$\begin{array}{ c c c c c c c c c c c c c c c c c c c$
$\begin{array}{ c c c c c c c c c c c c c c c c c c c$	$\begin{array}{ c c c c c c c c c c c c c c c c c c c$
$\begin{array}{ c c c c c c c c c c c c c c c c c c c$	$\begin{array}{ c c c c c c c c c c c c c c c c c c c$
$\begin{array}{ c c c c c c c c c c c c c c c c c c c$	$\begin{array}{ c c c c c c c c c c c c c c c c c c c$
$\begin{array}{ c c c c c c c c c c c c c c c c c c c$	$\begin{array}{ c c c c c c c c c c c c c c c c c c c$
$\begin{array}{ c c c c c c c c c c c c c c c c c c c$	$\begin{array}{ c c c c c c c c c c c c c c c c c c c$
$\begin{array}{ c c c c c c c c c c c c c c c c c c c$	$\begin{array}{ c c c c c c c c c c c c c c c c c c c$
$\begin{array}{ c c c c c c c c c c c c c c c c c c c$	$\begin{array}{ c c c c c c c c c c c c c c c c c c c$
$\begin{array}{ c c c c c c c c c c c c c c c c c c c$	$\begin{array}{ c c c c c c c c c c c c c c c c c c c$
$\begin{array}{ c c c c c c c c c c c c c c c c c c c$	$\begin{array}{ c c c c c c c c c c c c c c c c c c c$
$\begin{array}{ c c c c c c c c c c c c c c c c c c c$	$\begin{array}{ c c c c c c c c c c c c c c c c c c c$
$\begin{array}{ c c c c c c c c c c c c c c c c c c c$	$\begin{array}{ c c c c c c c c c c c c c c c c c c c$
$\begin{array}{ c c c c c c c c c c c c c c c c c c c$	$\begin{array}{ c c c c c c c c c c c c c c c c c c c$
$\begin{array}{ c c c c c c c c c c c c c c c c c c c$	$\begin{array}{ c c c c c c c c c c c c c c c c c c c$
$\begin{array}{c c c c c c c c c c c c c c c c c c c $	$\begin{array}{ c c c c c c c c c c c c c c c c c c c$
$\begin{array}{c c c c c c c c c c c c c c c c c c c $	$\begin{array}{ c c c c c c c c c c c c c c c c c c c$
$\begin{array}{c ccccccccccccccccccccccccccccccccccc$	$\begin{array}{ c c c c c c c c c c c c c c c c c c c$
DateOpponent GS MinFG3FGFTOff Def RebPFATBSPts11/10vs Omaha*428-203-100-0033231011911/13at USU*315-173-112-2213251011511/15UMW*229-127-87-802213003211/18at LTDid not play	$\begin{array}{ c c c c c c c c c c c c c c c c c c c$
DateOpponent GS MinFG3FGFTOff Def RebPFATBSPts11/10vs Omaha*428-203-100-0033231011911/13at USU*315-173-112-22132510033211/15UMW*229-127-87-87-802213003211/18at LTDid not play	$\begin{array}{ c c c c c c c c c c c c c c c c c c c$
DateOpponent GS MinFG3FGFTOff Def RebPFATBSPts $11/10$ vs Omaha*428-203-100-00332310119 $11/13$ at USU*315-173-112-22132510115 $11/15$ UMW*229-127-87-87-8022130032 $11/18$ at LTDid not play	$\begin{array}{ c c c c c c c c c c c c c c c c c c c$
$\begin{array}{c c c c c c c c c c c c c c c c c c c $	$\begin{array}{ c c c c c c c c c c c c c c c c c c c$
DateOpponent GS MinFG3FGFTOff Def RebPFATBSPts $11/10$ vs Omaha*428-203-100-00332310119 $11/13$ at USU*315-173-112-22132510115 $11/15$ UMW*229-127-87-87-8022130032 $11/18$ at LTDid not play	$\begin{array}{ c c c c c c c c c c c c c c c c c c c$


### Tyler Hall Records and Resume at a Glance

	Total	MSU	Big Sky	
Career Points	1,922	2nd	8th	
Season Points	739 ('17)	1st	18th	
<b>Career 3-Pointers</b>	327	1st	2nd	
Season 3-Pointers	120	1st	6th	

**2017-18:** 2nd Team All-Big Sky, Big Sky Player of the Week (12/6/17)... Lute Olson Preseason Player of the Year Watch List (top 40 players), Julius Erving Small Forward of the Year Watch List (top 20 players), Big Sky Preseason MVP

**2016-17:** 1st Team All-Big Sky, Lou Henson Mid-Major Player of the Week (2/27/17), Big Sky Player of the Week (four times)

2015-16: Big Sky Freshman of the Year, 2nd Team All-Big Sky



Montana State: (2019) The program's most experienced inside player as his senior season begins. (2018) Second-year starter in the post... season-highs of 14 points against NAU in Bozeman, and 10 rebounds at NAU... second on the team with 5.1 boards per league game... 6-for-9 shooting in last regular season weekend. (2017) Finished 6th in the Big Sky in rebounding (7.2) in league games, the highest-ranking underclassman on that chart... logged double-doubles against Arizona Christian and against Sac State, when he also scored career high 17 points... four double-digit rebounding games... scored his first buckets of the league season with a 4-for-6 game against UNC to snap an 0-for-11 stretch. (2016) Increased minutes in season's last month, played a key role in MSU's late surge... averaged 3.0 boards in MSU's last five games, and shot 10-for-19 from the floor in the last 10 games... season's best 15 points on 5-for-5 shooting against NAU at home.

**Cretin Derham Hall:** <u>Minneapolis Star-Tribune</u> All-Metro Third Team as a senior... helped lead his team to a league title in 2014...

Academics: Business major.

**Personal:** Samuel Jeffrey Neumann was born in St. Paul, Minn... one of two children of Chris and Vicki Neumann... his brother CJ played basketball at Wofford, and his father played at Minnesota-Duluth.

### 2018-19 Season Superlatives

Points	6	PRESENTATION (11/11/18)
Field Goals Made	3	PRESENTATION (11/11/18)
Field Goal Attempts	4	PRESENTATION (11/11/18)
3-Point Field Goals Made	1	UTAH STATE (11/6/18)
3-Point FG Attempts	1	three times
Free Throw Attempts	1	UTAH STATE (11/6/18)
Rebounds	4	twice
Assists	2	PRESENTATION (11/11/18)
Turnovers	1	at Colorado State (11/14/18)
Fouls	5	at Indiana (11/09/18)
Minutes	18	PRESENTATION (11/11/18)

### **Career Superlatives**

Points	17
Field Goals Made	7
Field Goal Attempts	10
3-Point FGs Made	5
3-Point FG Attempts	5
Free Throws Made	4
Free Throw Attempts	7
Rebounds	12
Assists	5
Steals	2
Blocked Shots	1
Turnovers	2

SACRAMENTO ST (2/18/17) SACRAMENTO ST (2/18/17) SACRAMENTO ST (2/18/17) NORTHERN ARIZ.(2/11/16) three times four times twice IDAHO (1/26/17) CENTRAL MICH. (12/21/16) ARIZ. CHRISTIAN (11/28/16) five times twice

					(	Car	eer S	tat	isti	CS										
			Total		3-Point		F-Throw	s		Rebo	unds								Scori	ng
Season	gp-gs	min/avg	fg-fga	pct	fg-fga	pct	ft-fta	pct	off	def	tot	avg	pf	fo	ast	to	blk	sti	pts	avg
2015-16	28-0	270/9.6	19-38	.500	11-29	.379	15-25	.600	11	35	46	1.6	35	0	13	4	1	2	64	2.3
2016-17	32-32	844/26.4	64-132	.485	22-58	.379	53-77	.688	66	133	199	6.2	86	2	42	31	5	14	203	6.3
2017-18	32-31	630/19.7	40-74	.541	10-28	.357	40-55	.727	46	97	143	4.5	86	2	27	21	1	12	130	4.1
2018-19	4-0	60/15.0	5-12	.417	1-3	.333	0-1	.000	7	7	14	3.5	7	1	2	1	0	0	11	2.8
TOTAL	96-63	1804/18.8	128-256	.500	44-118	.373	108-158	.684	130	272	402	4.2	214	5	84	57	7	28	408	4.3

2018-19 Season Statistics	2016-17 Season Statistics
Date Opponent S Min FG 3FG FT ORDR Reb PF A T B S Pts	Date Opponent GSMin FG 3FG FT Off Def Reb PF A T B S Pts
11/6 Utah St 13 1-3 1-1 0-1 1 3 4 1 0 0 0 0 3	11/11 at Wash. St * 18 0-2 0-2 0-0 1 1 2 2 0 0 0 0 0
<u>11/9 at Indiana 12 0-2 0-1 0-0 2 1 3 5 0 0 0 0 0</u>	<u>11/14 UL Laf * 16 2-2 1-1 2-4 0 1 1 5 1 0 0 0 7</u>
<u>11/11 Presentat. 18 3-4 0-1 0-0 2 2 4 0 2 0 0 0 6</u>	11/16 Rocky * 21 1-2 1-2 2-2 1 2 3 2 0 1 0 0 5
<u>11/14 at CSU 16 1-3 0-0 0-0 2 1 3 1 0 1 0 0 2</u>	<u>11/18 JMU * 23 0-2 0-1 4-4 3 2 5 3 1 1 0 0 4</u>
<u>11/17 at UCSB</u>	<u>11/21 at Rice * 24 2-3 0-0 3-4 1 3 4 4 1 2 1 0 7</u>
<u>11/21 at Ark.</u>	<u>11/26 Dela St * 23 4-6 2-3 4-7 3 3 6 2 0 1 0 0 14</u>
<u>11/24 at Omaha</u>	<u>11/28 Ariz Christian * 32 6-8 2-2 1-2 3 7 10 2 0 0 1 2 15</u>
<u>11/27 North Dak.</u>	12/1 at Utah * 30 1-4 0-1 1-2 3 2 5 2 2 1 0 0 3
<u>12/9 vs Wash St</u> 12/19 v D	12/5 Milwaukee * 30 1-1 0-0 2-2 1 1 2 2 1 1 0 2 4
$\frac{12/18}{12/20}$ at Denver	12/7         at South Dak. *         23         3-8         2-5         0-0         3         1         4         3         0         0         1         8           12/10         at Omaha         *         29         2-9         1-3         4-5         5         3         8         4         1         1         0         9
$\frac{12/29}{12/21} * at SUU$	$\begin{array}{ c c c c c c c c c c c c c c c c c c c$
<u>12/31 *at NAU</u> 1/3 *PSU	$\begin{array}{c ccccccccccccccccccccccccccccccccccc$
$\frac{1/5}{1/5} \frac{1/5}{8 \operatorname{Sac} \operatorname{St}}$	$\frac{12/21}{12/29} \text{ Weber St} * 28  0.2  0.2  2.2  3  5  8  0  1  0  0  2$
$\frac{1/5}{1/10}$ *at Idaho	$\begin{array}{c ccccccccccccccccccccccccccccccccccc$
$\frac{1}{1/14} * \text{UNC}$	$\frac{12/31 \text{ Harro St}}{1/5} \text{ at Eastern Wash* 25}  0-1  0-1  2-4  2  5  7  4  2  2  0  0  2$
1/19 *at EWU	$\frac{1/5}{1/7} = \frac{1}{4} \frac{1}{2} \frac{1}{2$
$\frac{1}{1/24}$ *Weber	$\frac{1}{1/2}  \text{North Dakota * } 22  0.3  0.1  2.2  0.6  6  5  1  0  0  1  2$
1/26 *ISU	$\frac{1}{1/14} \text{ Northern Colo}* 23  4-6  1-3  3-3  2  3  5  4  2  1  0  0  12$
2/2 *UM	1/19 at Sac State * 21 2-4 0-1 0-0 1 5 6 4 2 1 0 0 4
2/4 *at UNC	1/21 at Portland St * 26 2-4 0-1 0-0 2 5 7 0 1 0 0 0 4
2/7 *EWU	1/26 Idaho * 38 1-2 0-0 2-4 6 6 12 4 1 2 0 2 4
<u>2/9 *Idaho</u>	1/28 Eastern Wash.* 32 2-7 1-3 2-2 4 7 11 3 1 1 0 0 7
<u>2/14 *at ISU</u>	2/4 at Montana * 27 1-3 1-2 2-3 1 1 2 4 2 2 1 2 5
<u>2/16 *at Weber</u>	2/9 at NAU * 26 5-7 2-4 2-4 2 7 9 4 2 2 0 2 14
<u>2/23 *at UM</u>	2/11 at SUU * 29 1-2 0-1 1-2 3 4 7 0 1 0 0 1 3
<u>3/2 *NAU</u>	2/16 Portland St * 27 2-4 1-2 2-2 1 5 6 2 1 0 1 1 7
<u>3/4 *SUU</u>	2/18 Sac State * 23 7-10 2-4 1-2 5 5 10 3 0 0 0 0 17
<u>3/7 *at Sac</u>	<u>2/25 Montana * 29 1-2 0-1 5-5 2 7 9 3 1 1 1 0 7</u>
$\frac{3/9}{2/12}$ at PSU $\frac{3}{2}$	3/2         at Idaho St         *         27         5-8         2-4         1-1         0         6         6         3         1         2         0         0         13           3/4         at Weber St         *         22         2-3         1-1         0-0         0         4         4         3         1         1         0         0         5
<u>3/13 at BSC Tou</u>	3/4         at Weber St         * 22         2-3         1-1         0-0         0         4         4         3         1         1         0         0         5           3/7         \$vs. So Utah         * 42         0-0         0-0         1-2         1         5         6         2         3         3         0         0         1
	5/7 \$vs. so otali · 42 0-0 0-0 1-2 1 5 0 2 5 5 0 0 1
2017-18 Season Statistics	
	2015 16 Sagar Statistics
Date Opponent GS Min FG 3FG FT Off Def Reb PF A T B S Pts	2015-16 Season Statistics
11/10 vs Omaha* 30 0-3 0-2 4-4 2 3 5 4 2 1 0 2 4	Date Opponent S Min FG 3FG FT OR DR Reb PF A T B S Pts
11/10         vs Omaha*         30         0-3         0-2         4-4         2         3         5         4         2         1         0         2         4           11/13         at USU         *         23         2-2         0-0         0-0         3         3         6         2         1         0         0         4	Date         Opponent         S         Min         FG         3FG         FT         OR DR         Reb         PF         A         T         B         S         Pts           11/13         at Haw         4         0-0         0-0         0-1         0         1         1         0         0         0         0         0
11/10       vs Omaha*       30       0-3       0-2       4-4       2       3       5       4       2       1       0       2       4         11/13       at USU       *       23       2-2       0-0       0-0       3       3       6       2       1       0       0       4         11/15       UMW       *       15       3-4       0-0       0-0       1       3       4       2       1       0       0       6	Date         Opponent         S         Min         FG         3FG         FT         OR DR         Reb         PF         A         T         B         S         Pts           11/13         at Haw         4         0-0         0-0         0-1         0         1         1         0         0         0         0         0         1           11/14         vs. Hilo         3         0-0         0-0         1-2         1         0         1         0         0         0         1
$\begin{array}{cccccccccccccccccccccccccccccccccccc$	Date         Opponent         S         Min         FG         3FG         FT         OR DR         Reb         PF         A         T         B         S         Pts           11/13         at Haw         4         0-0         0-0         0-1         0         1         1         0         0         0         0         0         1           11/14         vs. Hilo         3         0-0         0-0         1-2         1         0         1         1         0         0         0         1           11/15         vs. Nev         14         1-1         0-0         0-0         1         3         4         1         1         0         0         2
$\begin{array}{cccccccccccccccccccccccccccccccccccc$	Date         Opponent         S         Min         FG         3FG         FT         OR DR         Reb         PF         A         T         B         S         Pts           11/13         at Haw         4         0-0         0-0         0-1         0         1         1         0         0         0         0         0         1           11/14         vs. Hilo         3         0-0         0-0         1-2         1         0         1         2         1         0         0         0         1           11/15         vs. Nev         14         1-1         0-0         0-0         1         3         4         1         1         0         0         2         1         1         0         0         2         1         1         0         0         2         1         1         0         0         2         1         1         0         0         2         1         1         0         0         2         1         1         1         0         0         2         1         1         0         0         2         1         1         0         0         2
$\begin{array}{c ccccccccccccccccccccccccccccccccccc$	Date         Opponent         S         Min         FG         3FG         FT         OR DR         Reb         PF         A         T         B         S         Pts           11/13         at Haw         4         0-0         0-0         0-1         0         1         1         0         0         0         0         0         1           11/14         vs. Hilo         3         0-0         0-0         1-2         1         0         1         2         1         0         0         0         1           11/15         vs. Nev         14         1-1         0-0         0-0         1         3         4         1         1         0         0         2         1         1         0         0         2         1         1         0         0         2         1         1         0         0         2         1         1         0         0         2         1         1         0         0         2         1         1         1         0         0         2         1         1         0         0         2         1         1         0         0         2
$\begin{array}{cccccccccccccccccccccccccccccccccccc$	Date         Opponent         S         Min         FG         3FG         FT         OR DR         Reb         PF         A         T         B         S         Pts           11/13         at Haw         4         0-0         0-0         0-1         0         1         0         0         0         0         0         1           11/14         vs. Hilo         3         0-0         0-0         1         0         1         0         0         0         0         1           11/15         vs. Nev         14         1-1         0-0         0         0         0         0         2         1         0         0         0         2         1         1         0         0         0         2         1         1         0         0         0         2         1         1         1         0         0         0         2         1         1         1         0         0         0         2         1         1         1         1         0         0         0         2         1         1         1         0         0         0         0         1         1
$\begin{array}{cccccccccccccccccccccccccccccccccccc$	Date         Opponent         S         Min         FG         3FG         FT         OR DR         Reb         PF         A         T         B         S         Pts           11/13         at Haw         4         0-0         0-0         0-1         0         1         0         0         0         0         0         0         1           11/13         at Haw         4         0-0         0-0         1-2         1         0         1         0         0         0         0         0         1           11/14         vs. Hilo         3         0-0         0-0         1-2         1         0         1         0         0         0         1           11/15         vs. Nev         14         1-1         0-0         0         0         0         0         2         1         0         0         0         2         1         0         0         0         2           11/20         Vs. Wyo         9         0-1         0-0         0         1         1         0         0         0         0         0         0         0         0         0         0         0 </td
$\begin{array}{cccccccccccccccccccccccccccccccccccc$	$ \begin{array}{ c c c c c c c c c c c c c c c c c c c$
$\begin{array}{c ccccccccccccccccccccccccccccccccccc$	$\begin{array}{ c c c c c c c c c c c c c c c c c c c$
$\begin{array}{c ccccccccccccccccccccccccccccccccccc$	$\begin{array}{ c c c c c c c c c c c c c c c c c c c$
$\begin{array}{c ccccccccccccccccccccccccccccccccccc$	$\begin{array}{ c c c c c c c c c c c c c c c c c c c$
$\begin{array}{c ccccccccccccccccccccccccccccccccccc$	$\begin{array}{ c c c c c c c c c c c c c c c c c c c$
$\begin{array}{c ccccccccccccccccccccccccccccccccccc$	$ \begin{array}{ c c c c c c c c c c c c c c c c c c c$
$\begin{array}{c ccccccccccccccccccccccccccccccccccc$	$\begin{array}{ c c c c c c c c c c c c c c c c c c c$
$\begin{array}{c ccccccccccccccccccccccccccccccccccc$	$\begin{array}{ c c c c c c c c c c c c c c c c c c c$
$\begin{array}{c ccccccccccccccccccccccccccccccccccc$	$ \begin{array}{ c c c c c c c c c c c c c c c c c c c$
$\begin{array}{c ccccccccccccccccccccccccccccccccccc$	Date         Opponent         S         Min         FG         3FG         FT         OR DR         Reb         PF         A         T         B         S         Pts           11/13         at Haw         4         0-0         0-0         0-1         0         1         1         0         0         0         0         0         0         1           11/13         at Haw         4         0-0         0-0         1-2         1         0         1         0         0         0         0         0         0         1           11/15         vs. Nev         14         1-1         0-0         0         0         0         0         0         0         0         0         2         0         0         0         1         1         0
$\begin{array}{c ccccccccccccccccccccccccccccccccccc$	$ \begin{array}{ c c c c c c c c c c c c c c c c c c c$
$\begin{array}{c ccccccccccccccccccccccccccccccccccc$	$\begin{array}{ c c c c c c c c c c c c c c c c c c c$
$\begin{array}{c ccccccccccccccccccccccccccccccccccc$	$ \begin{array}{ c c c c c c c c c c c c c c c c c c c$
$\begin{array}{c ccccccccccccccccccccccccccccccccccc$	$ \begin{array}{ c c c c c c c c c c c c c c c c c c c$
$\begin{array}{c ccccccccccccccccccccccccccccccccccc$	$ \begin{array}{ c c c c c c c c c c c c c c c c c c c$
$\begin{array}{c ccccccccccccccccccccccccccccccccccc$	$ \begin{array}{ c c c c c c c c c c c c c c c c c c c$
$\begin{array}{c ccccccccccccccccccccccccccccccccccc$	$ \begin{array}{ c c c c c c c c c c c c c c c c c c c$
$\begin{array}{c ccccccccccccccccccccccccccccccccccc$	$ \begin{array}{ c c c c c c c c c c c c c c c c c c c$
$\begin{array}{c ccccccccccccccccccccccccccccccccccc$	$ \begin{array}{ c c c c c c c c c c c c c c c c c c c$
$\begin{array}{c ccccccccccccccccccccccccccccccccccc$	$ \begin{array}{ c c c c c c c c c c c c c c c c c c c$
$\begin{array}{c ccccccccccccccccccccccccccccccccccc$	$ \begin{array}{ c c c c c c c c c c c c c c c c c c c$
$\begin{array}{c ccccccccccccccccccccccccccccccccccc$	$ \begin{array}{ c c c c c c c c c c c c c c c c c c c$
$\begin{array}{c ccccccccccccccccccccccccccccccccccc$	$ \begin{array}{ c c c c c c c c c c c c c c c c c c c$



Montana State: (2018) Career-high 30 points in league-opening win at SUU... ni his 20 points at UND was his high since 30 at e assists with one turnover last weekend ... his seven rebounds at EWU was career high in a Big Sky game ... career-best nine boards vs. Omaha, and in two games against the Mavericks this season scored 49 points with 13 rebounds... shot 1-for-13 at NAU, but the basket was game-clinching trey in OT ... four assists without a turnover against Montana. (2017) MSU's second straight Big Sky Freshman of the Year... sixth-fastest Bobcat to 100 points, third-fastest to 200 and 300 points... 2nd among Bobcat freshmen all-time in three-pointers (70), 3rd in assists (110) and 4th in points (406)... season-high 22 points in road games at Sac State and Montana... averaging 13.8 points in Big Sky games, the most among league freshmen and 16th in the league... eight assists against Rice was sixth-most by a Bobcat freshman... 17th in the Big Sky in scoring with 12.7 points a game, and is the only freshman among the league's top 20 in that category... 8th in the league with 3.4 assists a game, 5th in free throw percentage (.837), 15th in three-point percentage (.409), 4th in assist-toturnover ratio (2.0), and 9th in three-pointers per game (2.3).

Wang Sports Academy: Prepped at the Wang Sports Academy.

**Norwegian BLNO (Professional League):** (2015-16) Led the Centrum Tigers with 16.9 points a game, 4.6 assists and 2.7 steals... also grabbed 4.7 boards a game. (**2014-15**) Averaged 15.0 points, 3.7 rebounds, 3.4 assists and 2.3 steals a game in 2014-15 for Baerem Basket, a Norwegian professional team for which he played as an amateur... the team finished 13-9 that season.

**Personal:** Harald Eika Frey was born in Oslo, Norway... one of two children of Staale and Hege Gilea Frey.

### 2018-19 Season Superlatives

Points	17	at Colorado State (11/14/18)
Field Goals Made	5	at Colorado State (11/14/18)
Field Goal Attempts	13	at Colorado State (11/14/18)
3-Point Field Goals Made	3	twice
3-Point FG Attempts	8	at Colorado State (11/14/18)
Free Throws Made	4	at Colorado State (11/14/18)
Free Throw Attempts	5	at Colorado State (11/14/18)
Rebounds	8	at Colorado State (11/14/18)
Assists	7	at Colorado State (11/14/18)
Steals	2	twice
Turnovers	3	at Colorado State (11/14/18)
Fouls	5	at Colorado State (11/14/18)
Minutes	34	at Colorado State (11/14/18)


### **Career Superlatives**

Points	30	at Southern
Field Goals Made	9	at Southern
Field Goal Attempts	17	PORTLANI
3-Point Field Goals Made	5	four times
3-Point FG Attempts	11	three times
Free Throws Made	11	OMAHA (1
Free Throw Attempts	11	twice
Rebounds	9	OMAHA (1
Assists	8	at Rice (11/2
Steals	3	three times
Turnovers	6	at Weber Sta
Blocks	1	vs Omaha (1
Minutes	48	vs. Southern

at Southern Utah (12/28/17) at Southern Utah (12/28/17) PORTLAND STATE (2/10/18) four times three times OMAHA (11/10/17) twice OMAHA (11/10/17) at Rice (11/21/16) three times at Weber State (3/4/17) vs Omaha (11/10/17) vs. Southern Utah (3/6/17)

					(	Career Statistics														
			Total		3-Point		F-Throw	s		Rebo	ounds								Scori	ing
Season	gp-gs	min/avg	fg-fga	pct	fg-fga	pct	ft-fta	pct	off	def	tot	avg	pf	fo	ast	to	blk	stl	pts	avg
2016-17	32-32	1063/33.2	132-292	.452	70-171	.409	72-86	.837	14	65	79	2.5	88	2	110	62	0	25	406	12.7
2017-18	32-32	1035/32.3	133-311	.428	64-171	.374	88-116	.759	11	89	100	3.1	54	2	103	55	1	26	418	13.1
2018-19	4-4	126/31.5	13-42	.310	6-22	.273	7-9	.778	3	15	18	4.5	10	1	16	6	0	4	39	9.8
TOTAL	68-68	2224/32.7	278-645	.431	140-364	.385	167-211	.791	28	169	197	2.9	152	5	229	123	1	55	863	12.7

2018-19 Season Statistics	2016-17 Season Statistics
Date         Opponent         S         Min         FG         3FG         FT         OR DR Reb         PF         A         T         B         S         Pts           11/6         Utah St         *         30         4-13         2-7         3-4         0         3         3         4         0         0         2         13	Date         Opponent         GS         Min         FG         3FG         FT         Off Def Reb         PF         A         T         B         S         Pt           11/11         at WaSt         *         32         3-12         1-7         0-0         0         1         1         2         4         1         0         0         7
11/6         Utah St         * 30         4-13         2-7         3-4         0         3         3         4         0         0         2         13           11/9         at Indiana         * 30         2-8         0-4         0-0         0         3         3         2         2         2         0         0         4	$\frac{11/11}{11/14} \text{ UL Laf} * 32 4-12 1-7 7-10 1 6 7 4 7 4 0 0 16$
$\frac{11/9}{11/11} \text{ Presentat. } * 32  2-8  1-3  0-0  0  4  4  0  3  1  0  2  5$	$\frac{11/14}{11/16} \frac{11}{16} \frac{11}{16$
$\frac{11/11}{14} \text{ at CSU } * 34  5-13  3-8  4-5  3  5  8  5  7  3  0  0  17$	$\frac{11/10}{11/18} \frac{11}{11} \frac{11}{18} \frac{11}{11} \frac{11}{18} \frac{11}{11} \frac{11}{11$
11/17 at UCSB	$\frac{11/10}{11/21} \text{ at Rice} = \frac{32}{32} \frac{3-10}{2-0} \frac{2-0}{2-0} \frac{2-3}{0} \frac{0}{4} \frac{4}{4} \frac{4}{7} \frac{3}{4} \frac{4}{0} \frac{0}{0} \frac{1}{14} \frac{1}{16}$
11/21 at Ark.	$\frac{11/21}{11/26} \text{ Dela St } * 31 \ 6-10 \ 5-9 \ 2-2 \ 0 \ 5 \ 5 \ 1 \ 5 \ 1 \ 0 \ 0 \ 19}$
11/24 at Omaha	11/28 Ariz Chr*34 2-5 1-3 0-0 1 3 4 1 2 2 0 0 5
11/27 North Dak.	12/1 at Utah * 31 2-8 2-3 0-0 0 4 4 2 5 0 0 0 8
12/9 vs Wash St	<u>12/5 Milw * 32 1-6 1-3 0-0 1 2 3 0 6 0 0 0 3</u>
12/18 at Denver	12/7 at So Dak.* 30 2-5 0-3 0-0 0 1 1 3 2 3 0 0 4
12/29 *at SUU	12/10 at Omaha * 33 6-9 3-5 2-2 0 2 2 3 6 4 0 1 17
12/31 *at NAU	<u>12/18 So Dak * 35 4-9 2-4 0-1 0 3 3 4 0 1 0 1 10</u>
1/3 *PSU	<u>12/21 CMU * 32 3-10 3-9 8-8 1 1 2 3 3 1 0 0 17</u>
1/5 *Sac St	12/29 Weber St * 33 6-12 4-5 2-2 1 1 2 3 2 3 0 0 18
1/10 *at Idaho	12/31 Idaho St * 32 7-8 3-4 3-4 1 2 3 1 3 2 0 1 20 1/5 at EWU ^ 31 2-5 2-4 0-0 0 1 1 2 1 2 0 1 6
1/14 *UNC 1/19 *at EWU	1/5         at EWU         ^31         2-5         2-4         0-0         0         1         2         1         2         0         1         6           1/7         at UI         *         38         5-12         5-8         0-0         1         3         4         3         4         0         0         1         15
1/19 * at EWO	$\begin{array}{cccccccccccccccccccccccccccccccccccc$
1/24 * weber 1/26 *ISU	$\begin{array}{cccccccccccccccccccccccccccccccccccc$
2/2 *UM	$\frac{1714}{1/19} \text{ at Sac } * 31 \ 7-11 \ 5-7 \ 3-4 \ 0 \ 1 \ 1 \ 3 \ 0 \ 0 \ 0 \ 22$
2/4 *at UNC	$\frac{112}{1/21} \text{ at PSU} * 33 5-12 0-5 2-3 0 4 4 2 2 2 0 1 12$
2/7 *EWU	$\frac{1}{1/26} \text{ UI}  \  \  \  \  \  \  \  \  \  \  \  \  \$
2/9 *Idaho	1/28 EWU. * 40 7-14 3-5 2-2 1 1 2 3 2 0 0 1 19
2/14 *at ISU	2/4 at UM * 36 7-11 3-4 5-5 0 0 0 4 3 4 0 2 22
2/16 *at Weber	2/9 at NAU * 36 2-8 1-5 4-4 0 2 2 4 2 1 0 0 9
2/23 *at UM	2/11 at SUU * 34 6-9 5-8 2-2 0 1 3 3 2 0 3 19
3/2 *NAU	<u>2/16 PSU * 39 5-13 3-7 5-6 0 0 0 3 4 1 0 3 18</u>
3/4 *SUU	<u>2/18 Sac * 33 1-5 0-3 2-2 0 1 1 0 5 0 0 0 4</u>
<u>3/7 *at Sac</u>	<u>2/25 UM * 32 2-6 1-4 1-3 0 2 2 4 2 2 0 1 6</u>
3/9 *at PSU	<u>3/2 at ISU * 32 4-8 0-2 0-0 0 3 3 2 2 2 0 2 8</u>
<u>3/13 at BSC Tou</u>	3/4         at Weber         *         27         2-4         0-2         0-0         1         2         3         4         3         6         0         4           3/7         \$vs SUU *         48         6-13         5-9         2-2         2         3         5         5         7         4         0         1         19
11/15 UMW * 31 4-8 3-5 5-6 0 8 8 1 6 0 0 2 16	
11/18 at LT       *       33       5-12       3-6       4-4       0       1       1       4       3       1       0       0       17         11/21 vs Bingh       *       34       3-9       3-7       4-4       0       3       3       1       1       1       0       2       13         11/21 vs Bingh       *       34       3-9       3-7       4-4       0       3       3       1       1       1       0       2       13         11/22 vs SEMO*       29       3-10       0-3       2-3       0       1       1       2       5       2       0       2	
11/18 at LT       * 33       5-12       3-6       4-4       0       1       1       4       3       1       0       0       17         11/21 vs Bingh       * 34       3-9       3-7       4-4       0       3       3       1       1       1       0       2       13         11/21 vs Bingh       * 34       3-9       3-7       4-4       0       3       3       1       1       1       0       2       13         11/22 vs SEMO*       29       3-10       0-3       2-3       0       1       1       2       5       2       0       2       8         11/26 at Fresno *       29       2-8       0-5       2-2       0       2       2       4       0       1       0       0       6	
11/18 at LT       * 33       5-12       3-6       4-4       0       1       1       4       3       1       0       0       17         11/21 vs Bingh       * 34       3-9       3-7       4-4       0       3       3       1       1       1       0       2       13         11/21 vs Bingh       * 34       3-9       3-7       4-4       0       3       3       1       1       1       0       2       13         11/22 vs SEMO*       29       3-10       0-3       2-3       0       1       1       2       5       2       0       2       8         11/26 at Fresno *       29       2-8       0-5       2-2       0       2       2       4       0       1       0       0       6         11/29 Bethesda *       23       2-5       2-4       3-4       0       4       4       0       7       0       0       1       9	
$\begin{array}{c ccccccccccccccccccccccccccccccccccc$	
$\begin{array}{c ccccccccccccccccccccccccccccccccccc$	
$\begin{array}{cccccccccccccccccccccccccccccccccccc$	
$\begin{array}{c ccccccccccccccccccccccccccccccccccc$	



### #11 Ladan Ricketts

Montana State: (2019) A strong summer and fall have him in position to play a key role this season as a wing.

Sheridan College: A two-year starter at Sheridan... shot 97% from the line as a freshman, the top mark in the NJCAA... averaged 14 points a game as a sophomore, shooting 45% from three-point range with 98 made three-pointers.

Park: Earned Gallatin Valley Player of the Year honors as a senior in 2016... averaged 24.5 ponits a game, shooting 51% from the arc and 91% from the stripe... a two-time all-state choice in hoops, and

Personal: Ladan James Ricketts was born in 1997 in Livingston, Montana... one of four children of Desi Ricketts, and Matt Ricketts and Kara Stermitz... his father played basketball and tennis at Montana, his mother played basketball at Carroll, sister Macy played hoops at Montana Tech, and sister Alexandra played volleyball at Providence in Great Falls... has worked in summer months as a ranch hand.

201	18-19 Se	asoi	n Sı	iper	lati	ves	5							
Poin			1		PRE			TIOT	N (11	1/11/	(18)			
Field	d Goals Mad	e	5		PRE	SEN	TA	TIOI	N (11	1/11/	(18)			
Field	d Goal Atten	nots	9		three	e tim	es							
	int Field Go		ade 4		at Co	olora	ido	State	(11	/14/	18)			
3-Po	oint FG Atter	nnts	9					11/09			/			
	ounds	npts	4		PRE					1/11	(18)			
Assi			2					State	· ·					
	ked Shots		1		PRE									
	iovers		3					State	· ·					
			5											
Foul					PRE				· ·					
Min	utes		2	8	at Co	olora	ao	State	(11	/14/	18)			
-	8-19 Seas		tatis											
	Opponent S		FG	3FG	FT			Reb	PF	A	T	B	S	Pts
11/6	Utah St	23	3-6	2-4	0-0	0	1	1	1	0	2	0	0	8
	at Indiana	25	2-9		0-0	1 2	1 2	2	2 5	0	0	0	0	6
	Presentat. at CSU	22 28	5-9 4-9	<u>3-7</u> 4-7	0-0	2	0	4 2	3	0	1	1	0	13 12
	at UCSB	20	4-9	4-/	0-0	2	0	2	5	2	5	0	0	12
11/21														
	at Omaha													
	North Dak.													
12/9	vs Wash St													
12/18	at Denver													
12/29	*at SUU													
	*at NAU													
1/3	*PSU													
1/5														
	*Sac St													
1/10	*at Idaho													
1/14	*at Idaho *UNC													
<u>1/14</u> <u>1/19</u>	*at Idaho *UNC *at EWU													
<u>1/14</u> <u>1/19</u> <u>1/24</u>	*at Idaho *UNC *at EWU *Weber													
<u>1/14</u> <u>1/19</u>	*at Idaho *UNC *at EWU													

					(	Care	eer S	tati	sti	CS										
			Total		3-Point		F-Throw	s		Rebo	unds								Scori	ng
Season	gp-gs	min/avg	fg-fga	pct	fg-fga	pct	ft-fta	pct	off	def	tot	avg	pf	fo	ast	to	blk	stl	pts	avg
2018-19	4-0	98/24.5	14-33	.424	11-27	.407	0-0	.000	5	4	9	2.3	11	1	2	6	1	0	39	9.8
TOTAL	4-0	98/24.5	14-33	.424	11-27	.407	0-0	.000	5	4	9	2.3	11	1	2	6	1	0	39	9.8

\*at UNC

\*EWU

\*Idaho

\*at ISU \*at Weber

\*at UM

\*NAU

\*at Sac \*at PSU

\*SUU

3/13 at BSC Tou

2/4

2/7

2/9

2/14

2/162/23

3/2

3/4

3/7

3/9



### **#12 Quentin Guliford**

Montana State: (2019) Enters the season positioned for playing time on the perimeter.

Liberty: Helped his Liberty team to conference championships in 2017 and 2018... averaged 17.2 points, 5.2 rebounds and 3.7 assists as a senior... added 2.6 steals and 1.2 blocks per game... contributed 8.4 points, 4.6 boards a game as a junior, and also played varsity hoops as a sophomore.

Personal: Quentin Thomas Guliford was born in 1999 in Phoenix, Arizona... one of three children of Brian and Kim Guliford... his father competed in track and football at Northern Arizona, where his mother competed in track and field... his uncle Eric Guliford played foortball at Arizona State, and enjoyed a long career in the NFL and CFL.

### 2018-19 Season Superlatives

Field Cool Attomate	1	at Indiana (11/00/18)
Field Goal Attempts	1	at Indiana (11/09/18)
Free Throw Attempts	1	at Indiana (11/09/18)
Rebounds	1	at Indiana (11/09/18)
Minutes	3	twice

Date	B-19 Sease			3FG	FT	OR	DR	Reb	PF	Α	Т	в	S	Pts
11/6	Utah St	3	0-0	0-0	0-0	0	0	0	0	0	0	0	0	0
11/9	at Indiana	2	0-1	0-0	0-1	0	1	1	0	0	0	0	0	0
11/11	Presentat.	3	0-0	0-0	0-0	0	1	1	0	0	0	0	0	0
11/14	at CSU	Did r	ot play	у										
11/17	at UCSB													
11/21	at Ark.													
11/24	at Omaha													
11/27	North Dak.													
12/9	vs Wash St													
12/18														
12/29	*at SUU													
12/31	*at NAU													
1/3	*PSU													
1/5	*Sac St													
1/10	*at Idaho													
1/14	*UNC													
1/19	*at EWU													
1/24	*Weber													
1/26	*ISU													
2/2	*UM													
2/4	*at UNC													

					(	Car	eer S	tati	sti	CS										
			Total		3-Point		F-Throw	s		Rebo	unds								Scori	ng
Season	gp-gs	min/avg	fg-fga	pct	fg-fga	pct	ft-fta	pct	off	def	tot	avg	pf	fo	ast	to	blk	stl	pts	avg
2019-20	3-0	8/2.7	0-1	.000	0-0	.000	0-1	.000	0	1	1	0.3	0	0	0	0	0	0	0	0.0
TOTAL	3-0	8/2.7	0-1	.000	0-0	.000	0-1	.000	0	1	1	0.3	0	0	0	0	0	0	0	0.0

2/7

2/9

2/16

2/23

3/2

3/4 3/7

3/9

\*EWU

\*Idaho 2/14 \*at ISU

\*at Weber

\*at UM

\*NAU

\*SUU

\*at Sac

\*at PSU 3/13 at BSC Tou



### #13 Lassi Nikkarinen

Montana State: (2019) Tabbed for an expanded role after an outstanding summer and fall. (2018) His triple vs. UND in Reno was his first since December 18... scored two points vs. Weber in home finale, his first points in 2018... two assists and four turnovers in his last eight games... missed Sac State in Bozeman due to illness... grabbed two boards vs. NAU in Bozeman, his third two-rebound game... two assists and three steals vs. UNC, two more assists vs. UND... career-high 5 points vs. DU.

**Helsinki Basketball Academy Makelanrinne HS:** A four-year starter at Makelanrinne, helping his team to the 2015 Men's 1st Division B Championship... averaged 13.2 points, 4.4 assists, 3.4 rebounds and 2.4 steals a game as a senior, shooting 45 percent from the floor and 43 percent from three-point range.

**Personal:** Born Lassi Paaro Verner Nikkarinen in Helsinki, Finland... one of four children of Eero and Tuija Nikkarinen... his cousin Antto Nikkarinen plays professional basketball in Finland, and former teammates included Lauri Markkanen of the Chicago Bulls, Hannes Polla of Oklahoma, and San Francisco's Remu Raisnnen.

### 2018-19 Season Superlatives

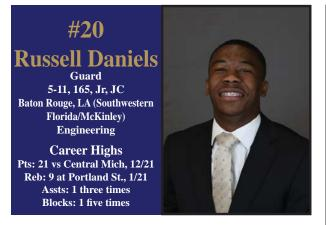
5/18)
1/14/18)
1/14/18)
1/14/18)
5/18)
5/18)
5/18)
11/11/18)
11/11/18)
,
555

### **Career Superlatives**

Curter Supern		<i>2</i> 0
Points	5	DENVER (12/18/17)
Field Goals Made	2	twice
Field Goal Attempts	4	BETHESDA (11/29/17)
3-Point FGs Made	1	three times
3-Point FG Attempts	3	BETHESDA (11/29/17)
Free Throws Made	same	
Free Throw Attempts	same	
Rebounds	3	twice
Assists	same	
Steals	3	NORTHERN COLORADO (1/4/18)
Turnovers	2	twice
Fouls	4	at Southern Utah (12/28/17)
Minutes	17	DENVER (12/18/17)

					(	Care	eer S	tati	sti	cs										
			Total		3-Point		F-Throw	s		Rebo	unds								Scori	ng
Season	gp-gs	min/avg	fg-fga	pct	fg-fga	pct	ft-fta	pct	off	def	tot	avg	pf	fo	ast	to	blk	stl	pts	avg
2017-18	23-0	169/7.3	4-13	.308	3-8	.375	4-5	.800	1	12	13	0.6	21	0	13	8	0	6	15	0.7
2018-19	4-0	50/12.5	1-7	.143	0-4	.000	3-5	.600	0	8	8	2.0	8	1	10	3	0	2	5	1.3
TOTAL	27-0	219/8.1	5-20	.250	3-12	.250	7-10	.700	1	20	21	0.8	29	1	23	11	0	8	20	0.7

Date         Opponent         S         Min         FG         3FG         FT         OR DR Reb         PF         A           11/6         Utah St         15         0-2         0-1         3-4         0         3         1         3           11/9         at Indiana         10         0-1         0-0         0-0         0         2         2         0         1           11/11         Presentat.         12         0-1         0-1         0-1         0         2         2         5         4           11/14         at CSU         13         1-3         0-2         0-0         0         1         2         2           11/17         at CSU         13         1-3         0-2         0-0         0         1         1         2         2           11/17         at CSU         13         1-3         0-2         0-0         0         1         1         2         2           11/21         at Ark         1         1-3         0-2         0-0         0         1         1         2         2           11/21         at Ark         1         1/24         at Omaha	T 1 1	BS	
11/9       at Indiana       10       0-1       0-0       0-0       0       2       2       0       1         11/11       Presentat.       12       0-1       0-1       0-1       0       2       2       5       4         11/14       at CSU       13       1-3       0-2       0-0       0       1       1       2       2         11/17       at UCSB       11/17       at Ark.       1       1       1       2       2			
11/11         Presentat.         12         0-1         0-1         0-1         0         2         2         5         4           11/14         at CSU         13         1-3         0-2         0-0         0         1         1         2         2           11/17         at UCSB         11/17         at Ark.         11/17         1         1         2         2		0 1	
11/14         at CSU         13         1-3         0-2         0-0         0         1         2         2           11/17         at UCSB         11/21         at Ark.         11/21		0 0	
11/17 at UCSB 11/21 at Ark	0	0 1	
<u>11/21 at Ark.</u>	1	0 0	2
11/27 North Dak.			
12/9 vs Wash St			
12/18 at Denver			
12/29 *at SUU			
<u>12/31 *at NAU</u>			
<u>1/3 *PSU</u>			
<u>1/5 *Sac St</u>			
<u>1/10 *at Idaho</u>			
<u>1/14 *UNC</u>			
<u>1/19 *at EWU</u>			
<u>1/24 *Weber</u>			
<u>1/26 *ISU</u> 2/2 *UM			
2/2 *UM 2/4 *at UNC			
2/4 *at UNC 2/7 *EWU			
2/9 *Idaho			
2/14 *at ISU			
2/16 *at Weber			
2/23 *at UM			
3/2 *NAU			
<u>3/4 *SUU</u>			
3/7 *at Sac			
<u>3/9 *at PSU</u>			
<u>3/13 at BSC Tou</u>			
2017-18 Season Statistics			
Date Opponent GS Min FG 3FG FT Off Def Reb PF A	ТВ	S	Pts
11/10 vs Omaha Did not play			
11/13 at USU Did not play			
11/15 UMW 4 01 01 00 0 0 0 1	0 0		
		0	4
11/18 at LT Did not play			
11/18 at LT         Did not play           11/21 vs Bingh         1         0-0         0-0         0         0         0         0	0 0		4
11/18 at LT         Did not play           11/21 vs Bingh         1         0-0         0-0         0         0         0           11/22 vs SEMO         Did not play	0 0		
11/18 at LT         Did not play           11/21 vs Bingh         1         0-0         0-0         0         0         0           11/22 vs SEMO         Did not play         11/26 at Fresno         Did not play         11/26         1000000000000000000000000000000000000		0	0
11/18 at LT         Did not play           11/21 vs Bingh         1         0-0         0-0         0         0         0         0           11/22 vs SEMO         Did not play         11/26 at Fresno         Did not play         11/29         11/29         Bethesda         8         1-4         1-3         0-0         0         2         2         0			
11/18 at LT     Did not play       11/21 vs Bingh     1     0-0     0-0     0     0     0       11/22 vs SEMO     Did not play       11/26 at Fresno     Did not play       11/29     Bethesda     8     1-4     1-3     0-0     0     2     2     0       12/2     at Milw     Did not play	1 0	0	0
11/18 at LT     Did not play       11/21 vs Bingh     1     0-0     0-0     0     0     0       11/22 vs SEMO     Did not play     11/26 at Fresno     Did not play     11/29       11/29     Bethesda     8     1-4     1-3     0-0     0     2     2     0       12/2     at Milw     Did not play     11/20     13     0-2     0-0     0     0     0	1 0 0 0	0	0
11/18     at LT     Did not play       11/21     vs Bingh     1     0-0     0-0     0     0     0     0       11/22     vs SEMO     Did not play     1	1 0	0	0 3 0 2
11/18         at LT         Did not play           11/21         vs Bingh         1         0-0         0-0         0         0         0         0           11/22         vs SEMO         Did not play         11/26         at Fresno         Did not play         11/29           11/29         Bethesda         8         1-4         1-3         0-0         0         2         2         0           12/2         at Milw         Did not play         12/2         at CMU         13         0-2         0-0         0         0         0         0         12/5         at CMU         13         0-2         0-0         0         0         0         0         12/9         UCSB         3         0-0         0-2-2         0         0         0         0         12/2         12/18         Denver         17         2-3         1-2         0-0         0 <td>1 0 0 0 0 0</td> <td>0</td> <td>0</td>	1 0 0 0 0 0	0	0
11/18         at LT         Did not play           11/21         vs Bingh         1         0-0         0-0         0         0         0         0           11/22         vs SEMO         Did not play         11/26         at Fresno         Did not play         11/26         at Fresno         Did not play         11/26         at Fresno         Did not play         11/29         11/29         Bethesda         8         1-4         1-3         0-0         0         2         2         2         0           12/2         at Milw         Did not play         12/5         at CMU         13         0-2         0-0         0         0         0         0         0         12/9         UCSB         3         0-0         0         2-2         0         0         0         0         0         12/9         UCSB         3         0-0         0         2-2         0         0         0         0         12/9         UCSB         3         0-0         0         2         0         12/1         12/1         17         2-3         1-2         0-0         0         0         0         0         0         12/2         12/2         14         14	1 0 0 0 0 0 0 0		0 3 0 2 5
11/18       at LT       Did not play         11/21       vs Bingh       1       0-0       0-0       0       0       0       0         11/22       vs SEMO       Did not play       11/26       at Fresno       Did not play       11/26       at Fresno       Did not play       11/29       at Milw       Did not play       11/29       11/29       at Milw       Did not play       11/29       12/2       at Milw       Did not play       12/2       12/2       at CMU       13       0-2       0-0       0       0       0       0       10       12/9       UCSB       3       0-0       0-0       2-2       0       0       0       0       12/9       UCSB       3       0-0       0-0       2-2       0       0       0       0       12/9       UCSB       3       0-0       0-0       2       0       12/9       UCSB       3       0-0       0       0       0       0       0       12/9       UCSB       3       0-0       0       0       0       0       12/1       12/1       17       2-3       1-2       0-0       0       0       0       0       12/1       12/1       12/2       13/2       <	1 0 0 0 0 0 0 0 1 0		0 3 0 2 5 0
$\begin{array}{c ccccccccccccccccccccccccccccccccccc$	$ \begin{array}{cccccccccccccccccccccccccccccccccccc$		0 3 0 2 5 0 0
$\begin{array}{c ccccccccccccccccccccccccccccccccccc$	1 0 0 0 0 0 0 0 1 0 2 0 0 0 0 0 0 0 0 0	0 0 1 0 0 0 0 3 0	0 3 0 2 5 0 0 0 0 0 0 0 0
$\begin{array}{c ccccccccccccccccccccccccccccccccccc$	1 0 0 0 0 0 0 0 0 0 1 0 2 0 0 0 0 0 0 0 0 0 0 0 0 0		0 3 0 2 5 0 0 0 0 0 0 0 0 0 0
$\begin{array}{c ccccccccccccccccccccccccccccccccccc$	$ \begin{array}{cccccccccccccccccccccccccccccccccccc$		0 3 2 5 0 0 0 0 0 0 0 0 0 0 0 0
$\begin{array}{c ccccccccccccccccccccccccccccccccccc$	$ \begin{array}{cccccccccccccccccccccccccccccccccccc$		0 3 2 5 0 0 0 0 0 0 0 0 0 0 0 0 0 0
$\begin{array}{c ccccccccccccccccccccccccccccccccccc$	$\begin{array}{cccccccccccccccccccccccccccccccccccc$		0 3 0 2 5 0 0 0 0 0 0 0 0 0 0 0 0 0 0
$\begin{array}{c ccccccccccccccccccccccccccccccccccc$	$ \begin{array}{cccccccccccccccccccccccccccccccccccc$	0 0 0 0 0 0 0 0 0 0 0 0 0 0 0 0 0 0 0	0 3 0 2 5 0 0 0 0 0 0 0 0 0 0 0 0 0
$\begin{array}{c ccccccccccccccccccccccccccccccccccc$	$\begin{array}{cccccccccccccccccccccccccccccccccccc$	0 0 0 0 0 0 0 0 0 0 0 0 0 0 0 0 0 0 0	0 3 0 2 5 0 0 0 0 0 0 0 0 0 0 0 0 0
$\begin{array}{c ccccccccccccccccccccccccccccccccccc$	$ \begin{array}{cccccccccccccccccccccccccccccccccccc$	0 0 0 0 0 0 0 0 0 0 0 0 0 0 0 0 0 0 0	0 3 0 2 5 0 0 0 0 0 0 0 0 0 0 0 0 0
$\begin{array}{c c c c c c c c c c c c c c c c c c c $	1 0 0 0 0 0 0 0 1 0 2 0 0 0 0 0 0 0 0 0 0 0 0 0 0 0 0 0 0	0 0 0 0 0 0 0 0 0 0 0 0 0 0 0 0 0 0 0	0 0 2 5 0 0 0 0 0 0 0 0 0 0 0 0 0
$\begin{array}{c ccccccccccccccccccccccccccccccccccc$	$\begin{array}{c} 1 & 0 \\ 0 & 0 \\ 0 & 0 \\ 0 & 0 \\ 1 & 0 \\ 2 & 0 \\ 0 & 0 \\ 0 & 0 \\ 0 & 0 \\ 0 & 0 \\ 1 & 0 \\ 1 & 0 \\ 2 & 0 \\ 0 & 0 \\$	0 0 0 0 0 0 0 0 0 0 0 0 0 0 0 0 0 0 0	$ \begin{array}{c} 0 \\ \hline 0 \\ 2 \\ 5 \\ 0 \\ 0 \\ 0 \\ 0 \\ 0 \\ 0 \\ 0 \\ 0 \\ 0 \\ 0$
$\begin{array}{c ccccccccccccccccccccccccccccccccccc$	1 0 0 0 0 0 0 0 1 0 2 0 0 0 0 0 0 0 0 0 0 0 0 0 0 0 0 0 0	0 0 0 0 0 0 0 0 0 0 0 0 0 0 0 0 0 0 0	0 0 2 5 0 0 0 0 0 0 0 0 0 0 0 0 0
11/18       at LT       Did not play         11/21       vs Bingh       1       0-0       0-0       0       0       0       0       1         11/22       vs SEMO       Did not play       11/26       at Fresno       Did not play       11/27       11/26       at Fresno       Did not play       11/29       Bethesda       8       1-4       1-3       0-0       0       2       2       2       0       12/2       at Milw       Did not play       11/29       Bethesda       8       1-4       1-3       0-0       0       0       0       0       0       0       10       10       12/2       at Milw       Did not play       11/29       UCSB       3       0-0       0-0       0       0       0       0       0       0       0       10       12/9       UCSB       3       0-0       0-0       0       0       0       0       12/1       12/18       Denver       17       2-3       1-2       0-0       0       0       0       0       0       1       1       1-2       12/2       12/3       at NAU       2       0-1       0-0       0       0       1       1       1       1 </td <td><math display="block">\begin{array}{c} 1 &amp; 0 \\ 0 &amp; 0 \\ 0 &amp; 0 \\ 0 &amp; 0 \\ 1 &amp; 0 \\ 2 &amp; 0 \\ 0 &amp; 0 \\ 0 &amp; 0 \\ 0 &amp; 0 \\ 0 &amp; 0 \\ 1 &amp; 0 \\ 1 &amp; 0 \\ 2 &amp; 0 \\ 0 &amp; 0 \\</math></td> <td>0 0 0 0 0 0 0 0 0 0 0 0 0 0 0 0 0 0 0</td> <td><math display="block"> \begin{array}{c} 0 \\ \hline 0 \\ 2 \\ 5 \\ 0 \\ 0 \\ 0 \\ 0 \\ 0 \\ 0 \\ 0 \\ 0 \\ 0 \\ 0</math></td>	$\begin{array}{c} 1 & 0 \\ 0 & 0 \\ 0 & 0 \\ 0 & 0 \\ 1 & 0 \\ 2 & 0 \\ 0 & 0 \\ 0 & 0 \\ 0 & 0 \\ 0 & 0 \\ 1 & 0 \\ 1 & 0 \\ 2 & 0 \\ 0 & 0 \\$	0 0 0 0 0 0 0 0 0 0 0 0 0 0 0 0 0 0 0	$ \begin{array}{c} 0 \\ \hline 0 \\ 2 \\ 5 \\ 0 \\ 0 \\ 0 \\ 0 \\ 0 \\ 0 \\ 0 \\ 0 \\ 0 \\ 0$
11/18       at LT       Did not play         11/21       vs Bingh       1       0-0       0-0       0       0       0       0       1         11/21       vs Bingh       1       0-0       0-0       0       0       0       0       0       1         11/22       vs SEMO       Did not play       11/26       at Fresno       Did not play       11/29       Bethesda       8       1-4       1-3       0-0       0       2       2       2       0       12/2       at Milw       Did not play       12/2       at Milw       Did not play       12/2       at CMU       13       0-2       0-0       0       0       0       0       0       10       12/9       UCSB       3       0-0       0-0       0       0       0       0       10       12/18       Denver       17       2-3       1-2       0-0       0       0       0       0       1       10       10       12/28       at SUU       5       0-0       0-0       0       0       0       0       1       10       11       10       11       10       11       14       10       10       11       12       11 <td><math display="block">\begin{array}{cccccccccccccccccccccccccccccccccccc</math></td> <td>0 0 0 0 0 0 0 0 0 0 0 0 0 0 0 0 0 0 0</td> <td>0           3           0           2           5           0</td>	$\begin{array}{cccccccccccccccccccccccccccccccccccc$	0 0 0 0 0 0 0 0 0 0 0 0 0 0 0 0 0 0 0	0           3           0           2           5           0
11/18       at LT       Did not play         11/21       vs Bingh       1       0-0       0-0       0       0       0       0         11/22       vs SEMO       Did not play       11/26       at Fresno       Did not play       11/26         11/29       Bethesda       8       1-4       1-3       0-0       0       2       2       2       0         12/2       at Milw       Did not play       11/26       at CMU       13       0-2       0-0       0       0       0       0       0       0       10         12/2       at Milw       Did not play       12/2       at CMU       13       0-2       0-0       0       0       0       0       0       0       11/2/2       12/2       at CMU       13       0-2       0-0       0       0       0       0       11/2/2       12/2       12/2       12/2       10       0       0       0       0       0       0       11/2/2       11       0       0       0       0       0       0       1       1       1       1       1       1       1       1       1       1       1       1       1	1 0 0 0 0 0 0 0 1 0 2 0		0           3           0           2           5           0
11/18       at LT       Did not play         11/21       vs Bingh       1       0-0       0-0       0       0       0       0       0         11/22       vs SEMO       Did not play       11/26       at Fresno       Did not play       11/26       at Fresno       Did not play         11/29       Bethesda       8       1-4       1-3       0-0       0       2       2       2       0         12/2       at Milw       Did not play       11/26       at CMU       13       0-2       0-0       0       0       0       0       0       10         12/5       at CMU       13       0-2       0-0       0       0       0       0       0       0       0       0       0       12/2       12       10       0       0       0       0       0       11       12/2       12       12       0       0       0       0       0       12/2       12       11       0       0       0       0       0       0       0       0       0       1       1       1       1       0       1       1       1       1       1       1       1       1 </td <td><math display="block">\begin{array}{cccccccccccccccccccccccccccccccccccc</math></td> <td></td> <td>0           3           0           2           5           0</td>	$\begin{array}{cccccccccccccccccccccccccccccccccccc$		0           3           0           2           5           0



### **#20 Russell Daniels**

Montana State: (2018) Enters the season in competition for time at the point guard position.

Southwestern Florida: (2018) Started at the point. (2015) Played as a reserve.

**McKinley:** A four-year starter at McKinley High, earning all-league honors as a junior and senior and all-state mention as a senior... he was also district MVP and first team all-metro.

**Personal:** Russell Lynn Daniels was born in 1997 in Baton Rouge, Louisiana... he is one of two children of Russell Daniels and Charletta Douglas.

### 2018-19 Season Superlatives

	- aper	
Points	6	UTAH STATE (11/6/18)
Field Goals Made	1	UTAH STATE (11/6/18)
Field Goal Attempts	2	UTAH STATE (11/6/18)
3-Point Field Goals Made	1	UTAH STATE (11/6/18)
3-Point FG Attempts	2	UTAH STATE (11/6/18)
Free Throws Made	3	UTAH STATE (11/6/18)
Free Throw Attempts	4	UTAH STATE (11/6/18)
Rebounds	2	PRESENTATION (11/11/18)
Assists	5	PRESENTATION (11/11/18)
Steals	1	at Colorado State (11/14/18)
Blocked Shots	1	UTAH STATE (11/6/18)
Turnovers	4	at Indiana (11/09/18)
Fouls	3	PRESENTATION (11/11/18)
Minutes	26	PRESENTATION (11/11/18)

### 2018-19 Season Statistics

2010	5-17 Sea	SU	JII O	laus	ucs							
Date	Opponent	S	Min	FG	3FG	FT	OR DR R	eb PF	Α	Т	BS	Pts
11/6	Utah St	*	22	1-2	1-2	3-4	0 0 0	2	1	2	1 0	6
11/9	at Indiana	*	20	0-0	0-0	0-0	0 1 1	1	3	4	0 0	0
11/11	Presentat.	*	26	0-1	0-0	0-2	0 2 2	3	5	1	0 0	0
11/14	at CSU	*	7	0-1	0-1	0-0	0 0 0	1	1	1	0 1	0
11/17	at UCSB	_										
11/21	at Ark.	_										
11/24	at Omaha	_										
11/27	North Dak											
12/9	vs Wash St	t_										
12/18	at Denver	_										
12/29	*at SUU	_										
12/31	*at NAU	_										
1/3	*PSU	_										
1/5	*Sac St	_										
1/10	*at Idaho	_										
1/14	*UNC	_										
1/19	*at EWU	_										
1/24	*Weber	_										
1/26	*ISU	_										
2/2	*UM	_										
2/4	*at UNC	_										
2/7	*EWU	_										
2/9	*Idaho	_										
2/14	*at ISU	_										
2/16	*at Weber	_										
2/23	*at UM	_										
3/2	*NAU	_										
3/4	*SUU	_										
3/7	*at Sac	_										
3/9	*at PSU	_										
3/13	at BSC Tor	u										

	Career Statistics																			
	Total 3-Point F-Throws Rebounds Scoring																			
Season	gp-gs	min/avg	fg-fga	pct	fg-fga	pct	ft-fta	pct	off	def	tot	avg	pf	fo	ast	to	blk	stl	pts	avg
2018-19 TOTAL	4-4 4-4	75/18.8 75/18.8	1-4 1-4	.250 .250	1-3 1-3	.333 .333	3-6 3-6	.500 .500	0 0	3 3	3 3	0.8 0.8	7 7	0 0	10 10	8 8	1 1	1 1	6 6	1.5 1.5



### #21 Usman Haruna

Montana State: (2018-19) Enters the season in competition for playing time at center.

**East Carolina (2017-18):** Played in 24 games, averaging 1.0 point, 2.3 rebounds and 8.7 minutes... shot 54.5% from the floor (12-for-22)... season-high 26 minutes against Central Florida... two blocks vs. Coppin State and Grambling State.

**Bismarck State (2016-17):** Averaged 9.9 points, 11.1 rebounds and 1.9 blocked shots per game as a sophomore... ranked 10th in NJCAA Division I in rebounds per game, 24th in total rebounds (288), 27th in blocks per game, and 40th in total blocks (50)... 10 double-doubles... his 29 rebounds against United Tribes Technical College set a school record. (2015-16) Averaged 10.3 points, 10.3 boards... grabbed 20 boards against Little Big Horn.

**Potter's House:** Graduated from the Jacksonville, Florida, school in spring, 2015.

**Personal:** Son of Abdul Haruna.

### 2018-19 Season Superlatives

Points	9	UTAH STATE (11/6/18)
Field Goals Made	2	UTAH STATE (11/6/18)
Field Goal Attempts	2	twice
Free Throws Made	5	UTAH STATE (11/6/18)
Free Throw Attempts	8	UTAH STATE (11/6/18)
Rebounds	3	twice
Blocked Shots	1	twice
Turnovers	2	at Indiana (11/09/18)
Fouls	4	UTAH STATE (11/6/18)
Minutes	17	UTAH STATE (11/6/18)

### 2018-19 Season Statistics

2010	5-19 Seaso	on S	tatis	tics										
Date	Opponent S	Min	FG	3FG	FT	OF	RDF	Reb	PF	Α	Т	В	S	Pt
11/6	Utah St	17	2-2	0-0	5-8	0	3	3	4	0	0	1	0	9
11/9	at Indiana	10	1-2	0-0	0-0	0	3	3	0	0	2	0	0	2
11/11	Presentat.	6	1-1	0-0	0-0	0	1	1	1	0	1	0	0	2
11/14	at CSU	8	0-0	0-0	0-0	0	2	2	0	0	0	1	0	0
11/17	at UCSB													
11/21	at Ark.													
11/24	at Omaha													
11/27	North Dak.													
12/9	vs Wash St													
12/18	at Denver													
12/29	*at SUU													
12/31	*at NAU													
1/3	*PSU													
1/5	*Sac St													
1/10	*at Idaho													
1/14	*UNC													
1/19	*at EWU													
1/24	*Weber													
1/26	*ISU													
2/2	*UM													
2/4	*at UNC													
2/7	*EWU													
2/9	*Idaho													
2/14	*at ISU													
2/16	*at Weber													
2/23	*at UM													
3/2	*NAU													
3/4	*SUU													
-														
<u>3/4</u> 3/7	*at Sac													
-	*at Sac *at PSU													

### **Career Statistics**

			Total		3-Point		F-Throw	s		Rebo	unds								Scori	ing
Season	gp-gs	min/avg	fg-fga	pct	fg-fga	pct	ft-fta	pct	off	def	tot	avg	pf	fo	ast	to	blk	stl	pts	avg
2018-19	4-0	41/10.3	4-5	.800	0-0	.000	5-8	.625	0	9	9	2.3	5	0	0	3	2	0	13	3.3
TOTAL	4-0	41/10.3	4-5	.800	0-0	.000	5-8	.625	0	9	9	2.3	5	0	0	3	2	0	13	3.3

### #31 **Devin Kirby**

Center 6-10, 215, So, 1V/RS Chandler, AZ (Basha) **Business** 

**Career Highs** Pts: 4 twice Reb: 3 twice Assts: 1 three times **Blocks: 1 four times** Steals: 0



### #31 Devin Kirby

Montana State: (2019) Expected to play a key role as a third-year sophomore. (2018) Tabbed to redshirt. (2017) Season-high seven boards in season finale ... matched his season high with four points in that game eight blocks... nine offensive boards in the last three games, and at least three boards in seven different games... shooting 47% from the floor.

Basha: Helped Basha to a conference title in 2016, earning all-conference and all-section honors... was named his team's Comeback Player o the Year as a senior for returning from a season-ending injury as a junior

Personal: Devin Kirby was born in Chandler, Arizona... one of two children of Michelle Kirby, who played women's basketball at Northern Arizona... his brother Maurice played hoops at Loyola (Chicago).

### 2018-19 Season Superlatives

Points	12	PRESENTATION (11/11/18)
Field Goals Made	5	PRESENTATION (11/11/18)
	3	at Colorado State (11/14/18)
Field Goal Attempts	5	twice
Free Throws Made	2	PRESENTATION (11/11/18)
Free Throw Attempts	3	twice
Rebounds	8	at Colorado State (11/14/18)
Assists	1	PRESENTATION (11/11/18)
Steals	1	at Colorado State (11/14/18)
Blocked Shots	1	twice
Turnovers	3	three times
Fouls	5	twice
Minutes	25	at Colorado State (11/14/18)

### **Career Superlatives**

Points	same	
Field Goals Made	same	
Field Goal Attempts	5	three times
Free Throws Made	2	twice
Free Throw Attempts	3	three times
Rebounds	7	twice
Assists	1	five times
Blocked Shots	2	SOUTH DAKOTA (12/18/16)
Turnovers	3	three times
Minutes	same	

2018	8-19 Seas	son S	lau	DUIC													
Date	Opponent	S Min				FT	OR	DR	Reb	PF	Α	Т	B	S	Pts	s	
11/6	Utah St	* 21	2-5	5 0-	-0	1-3	3	1	4	5	0	3	1	0	5		
11/9	at Indiana	* 23	1-3	3 0-	-0	1-3	5	2	7	2	0	3	0	0	3		
11/11	Presentat.	* 11	5-5	5 0-	-0	2-2	0	2	2	5	1	1	1	0	12		
11/14	at CSU	* 25	3-3	3 0-	-0	1-2	1	7	8	4	0	3	0	1	25		
11/17	at UCSB																
11/21	at Ark.																
	at Omaha																
	North Dak.																
	vs Wash St																
	at Denver																
	*at SUU																
	*at NAU																
1/3	*PSU																
1/5																	
$\frac{1/10}{1/14}$	*at Idaho																
1/14	*UNC																
1/19	*at EWU																
1/24	*Weber																
1/26	*ISU																
2/2	*UM																
2/4	*at UNC																
2/7	*EWU																
2/9	*Idaho																
2/14	*at ISU																
2/16	*at Weber																
2/23	*at UM																
3/2	*NAU																
3/4	*SUU																
3/7	*at Sac																
	*at Sac *at PSU																
3/7 3/9 3/13	*at PSU at BSC Tou	-															
3/9 3/13 <b>201</b>	*at PSU	on S				FT		0	ff Def	Reb	PF	,	A	Т	в	5	Pts
3/9 3/13 2010 Date	*at PSU at BSC Tou 6-17 Seas	son S				<b>FT</b> 0-0		0	ff Del 2	<sup>•</sup> <b>Reb</b>	<b>PF</b> 1	,			<u>B</u> 5 0 (		<b>Pts</b> 0
3/9 3/13 <b>2010</b> Date 11/11	*at PSU at BSC Tou 6-17 Seas Opponent	son S	<b>1in</b> 4	FG	3FG				2			,	0	0		)	
3/9 3/13 <b>2010</b> Date 11/11 11/14	*at PSU at BSC Tou 6-17 Seas Opponent at Wash. St	son S	<b>1in</b> 4	<b>FG</b> 0-1	<b>3FG</b> 0-0	0-0		1	2	3	1	,	0	0 0	0 (	)	0
3/9 3/13 <b>2010</b> Date 11/11 11/14 11/16	*at PSU at BSC Tou 6-17 Seas Opponent at Wash. St UL Laf	<b>son S</b> <u>GSM</u> 1 7	<b>1in</b> 4	FG 0-1 1-1	<b>3FG</b> 0-0 0-0	0-0 0-0		1	2 0	3 0	1	,	0 0 0	0 0 1	0 0	) ) )	0 2
3/9 3/13 <b>2010</b> Date 11/11 11/14 11/16 11/18	*at PSU at BSC Tou 6-17 Seas Opponent at Wash. St UL Laf Rocky	<b>son S</b> <u>GSM</u> 1 7 8	<b>1in</b> 4	FG 0-1 1-1 0-0	<b>3FG</b> 0-0 0-0 0-0 0-0	0-0 0-0 2-2		1 0 1	2 0 0	3 0 1	1 1 5	,	0 0 0	0 0 1 0	000	) ) )	0 2 2
3/9 3/13 <b>201(</b> Date 11/11 11/14 11/16 11/18 11/21	*at PSU at BSC Tou 6-17 Seas Opponent at Wash. St UL Laf Rocky JMU	<b>50n S</b> <u>GSM</u> 1 7 8 9	<b>1in</b> 4	FG 0-1 1-1 0-0 1-1	<b>3FG</b> 0-0 0-0 0-0 0-0	0-0 0-0 2-2 0-0		1 0 1 1	2 0 0 2	3 0 1 3	1 1 5 1	,	0 0 0	0 0 1 0 0	0 0 0 0 0 0	) ) ) )	0 2 2 2
3/9 3/13 <b>201(</b> Date 11/11 11/14 11/16 11/18 11/21 11/26	*at PSU at BSC Tou 6-17 Seas Opponent at Wash. St UL Laf Rocky JMU at Rice Dela St	son S <u>GSM</u> 1 7 8 9 4	<b>1in</b> 4	FG 0-1 1-1 0-0 1-1 0-1	<b>3FG</b> 0-0 0-0 0-0 0-0 0-0 0-0	0-0 0-0 2-2 0-0 0-2		1 0 1 1 0	2 0 0 2 0	3 0 1 3 0	$     \begin{array}{c}       1 \\       1 \\       5 \\       1 \\       2 \\       1     \end{array} $	,	0 0 0 0 1	0 0 1 0 0 2		) ) ) ) )	0 2 2 2 0
3/9 3/13 <b>2010</b> Date 11/11 11/14 11/16 11/18 11/21 11/26 11/28	*at PSU at BSC Tou 6-17 Seas Opponent at Wash. St UL Laf Rocky JMU at Rice Dela St Ariz Christi	son S <u>GSM</u> 1 7 8 9 4 1 an 5	<b>1in</b> 4	FG 0-1 1-1 0-0 1-1 0-1 1-1 1-1	<b>3FG</b> 0-0 0-0 0-0 0-0 0-0 0-0 0-0	0-0 0-0 2-2 0-0 0-2 0-0 1-2		$     \begin{array}{c}       1 \\       0 \\       1 \\       1 \\       0 \\       2 \\       0 \\       0     \end{array} $	2 0 2 0 1 2	3 0 1 3 0 3 2	$     \begin{array}{r}       1 \\       1 \\       5 \\       1 \\       2 \\       1 \\       0     \end{array} $	,	0 0 0 0 1 0	0 0 1 0 2 0	0 ( 0 ( 0 ( 0 ( 0 ( 0 ( 0 ( 0 ( 0 ( 0 (	) ) ) ) ) )	0 2 2 2 0 2 3
3/9 3/13 <b>201(</b> Date 11/11 11/14 11/16 11/18 11/21 11/26 11/28 12/1	*at PSU at BSC Tou 6-17 Seas Opponent at Wash. St UL Laf Rocky JMU at Rice Dela St Ariz Christi at Utah	son S GSM 1 7 8 9 4 1 an 5 7	<b>1</b> in 4 0	FG           0-1           1-1           0-0           1-1           0-1           1-1           1-1           1-1           1-1           1-1           1-1	<b>3FG</b> 0-0 0-0 0-0 0-0 0-0 0-0 0-0 0-0	0-0 0-0 2-2 0-0 0-2 0-0 1-2 0-0		1 0 1 1 0 2 0 0	$     \begin{array}{c}       2 \\       0 \\       2 \\       0 \\       1 \\       2 \\       0 \\       0   \end{array} $	3 0 1 3 0 3 2 0	$     \begin{array}{c}       1 \\       1 \\       5 \\       1 \\       2 \\       1 \\       0 \\       1   \end{array} $		0 0 0 0 1 0 0	0 0 1 0 2 0 0	0 ( 0 ( 0 ( 0 ( 0 ( 0 ( 0 ( 0 ( 0 ( 0 (	) ) ) ) ) )	0 2 2 2 0 2 3 2 2
3/9 3/13 <b>2010</b> Date 11/11 11/14 11/16 11/18 11/21 11/26 11/28 12/1 12/5	*at PSU at BSC Tou 6-17 Seas Opponent at Wash. St UL Laf Rocky JMU at Rice Dela St Ariz Christi at Utah Milwaukee	<b>50N S</b> <b>GSM</b> 1 7 8 9 4 1 1 an 5 7 8	4 4 0	FG           0-1           1-1           0-0           1-1           0-1           1-1           0-1           1-1           0-1           0-1	<b>3FG</b> 0-0 0-0 0-0 0-0 0-0 0-0 0-0 0-0 0-0	0-0 0-0 2-2 0-0 0-2 0-0 1-2 0-0 0-0 0-0		$     \begin{array}{c}       1 \\       0 \\       1 \\       1 \\       0 \\       2 \\       0 \\     $		3 0 1 3 0 3 2 0 0 0	$     \begin{array}{r}       1 \\       1 \\       5 \\       1 \\       2 \\       1 \\       0 \\       1 \\       1 \\       1   \end{array} $		0 0 0 0 1 0 0 0 0	0 0 1 0 2 0 0 0 0	$\begin{array}{c} 0 & 0 \\ 0 & 0 \\ 0 & 0 \\ 0 & 0 \\ 0 & 0 \\ 0 & 0 \\ 0 & 0 \\ 0 & 0 \\ 1 & 0 \\ \end{array}$	) ) ) ) ) ) ) )	0 2 2 0 2 3 2 0 2 3 0
3/9 3/13 <b>201(</b> <b>Date</b> 11/11 11/14 11/16 11/18 11/21 11/26 11/28 12/1 12/5 12/7	*at PSU at BSC Tou 6-17 Seas Opponent at Wash. St UL Laf Rocky JMU at Rice Dela St Ariz Christi at Utah Milwaukee at South Dai	son S <u>GSM</u> 1 7 8 9 4 1 an 5 7 8 k. 1	1in4 4 02	FG           0-1           1-1           0-0           1-1           0-1           1-1           1-1           1-1           1-1           1-1           1-1           1-1           1-2           0-1           1-2	<b>3FG</b> 0-0 0-0 0-0 0-0 0-0 0-0 0-0 0-0 0-0 0-	0-0 0-0 2-2 0-0 0-2 0-0 1-2 0-0 0-0 0-0 1-2		$     \begin{array}{c}       1 \\       0 \\       1 \\       1 \\       0 \\       2 \\       0 \\     $		3 0 1 3 0 3 2 0 0 0 1	$     \begin{array}{c}       1 \\       1 \\       5 \\       1 \\       2 \\       1 \\       0 \\       1 \\       1 \\       2 \\       2 \\       1 \\       2 \\       1 \\       2 \\       1 \\       2 \\       1 \\       2 \\       1 \\       2 \\       1 \\       2 \\       1 \\       2 \\       1 \\       2 \\       1 \\       2 \\       1 \\       2 \\       1 \\       2 \\       1 \\       2 \\       1 \\       2 \\       1 \\       2 \\       1 \\       2 \\       1 \\       2 \\       1 \\       1 \\       2 \\       1 \\       1 \\       2 \\       1 \\       1 \\       2 \\       1 \\     $	,	0 0 0 1 0 0 0 0 0 0 0	0 0 1 0 2 0 0 0 0 0 0	$\begin{array}{c} 0 & 0 \\ 0 & 0 \\ 0 & 0 \\ 0 & 0 \\ 0 & 0 \\ 0 & 0 \\ 0 & 0 \\ 0 & 0 \\ 1 & 0 \\ 1 & 0 \\ \end{array}$	) ) ) ) ) ) ) ) ) ) )	0 2 2 0 2 3 2 0 3 3 3 3
3/9 3/13 <b>201(</b> Date 11/11 11/14 11/16 11/18 11/21 11/26 11/28 12/1 12/5 12/7 12/10	*at PSU at BSC Tou 6-17 Seas Opponent at Wash. St UL Laf Rocky JMU at Rice Dela St Ariz Christi at Utah Milwaukee at South Dai at Omaha	son S <u>GSM</u> 1 7 8 9 4 1 an 5 7 8 k. 1 8	1in4 4 02	FG           0-1           1-1           0-0           1-1           0-1           1-1           0-1           1-1           1-1           1-2           0-1           1-2           0-2	<b>3FG</b> 0-0 0-0 0-0 0-0 0-0 0-0 0-0 0-0 0-0 0-	0-0 0-0 2-2 0-0 0-2 0-0 1-2 0-0 0-0 1-2 0-0 0-0		$ \begin{array}{c} 1 \\ 0 \\ 1 \\ 1 \\ 0 \\ 2 \\ 0 \\ 0 \\ 0 \\ 0 \\ 0 \\ 0 \\ 0 \\ 0 \\ 0 \\ 0$		3 0 1 3 0 3 2 0 0 0 1 0	$ \begin{array}{c} 1 \\ 5 \\ 1 \\ 2 \\ 1 \\ 0 \\ 1 \\ 1 \\ 2 \\ 2 \\ 2 \end{array} $	, 	0 0 0 0 1 0 0 0 0 0 0 0	0 0 1 0 0 2 0 0 0 0 0 0 0 1	$\begin{array}{c} 0 & 0 \\ 0 & 0 \\ 0 & 0 \\ 0 & 0 \\ 0 & 0 \\ 0 & 0 \\ 0 & 0 \\ 1 & 0 \\ 1 & 0 \\ 1 & 0 \\ \end{array}$	) ) ) ) ) ) ) ) ) )	$ \begin{array}{c} 0 \\ 2 \\ 2 \\ 0 \\ 2 \\ 3 \\ 2 \\ 0 \\ 3 \\ 0 \\ 0 \end{array} $
3/9 3/13 <b>2010</b> <b>Date</b> 11/11 11/14 11/16 11/18 11/21 11/26 11/28 12/1 12/5 12/7 12/10 12/18	*at PSU at BSC Tou 6-17 Seas Opponent at Wash. St UL Laf Rocky JMU at Rice Dela St Ariz Christi at Utah Milwaukee at South Dai at Omaha South Dako	Son S GSM 1 7 8 9 4 1 an 5 7 8 k. 1 8 k. 1 8 k. 1 8 k. 3	1in 4 0	FG           0-1           1-1           0-0           1-1           0-1           1-1           0-1           1-1           0-1           1-1           0-1           1-2           0-1           1-2           0-1           1-2           0-1           1-2           0-1	<b>3FG</b> 0-0 0-0 0-0 0-0 0-0 0-0 0-0 0-0 0-0 0-	0-0 0-0 2-2 0-0 0-2 0-0 1-2 0-0 0-0 1-2 0-0 0-0 0-0 0-0		$ \begin{array}{c} 1 \\ 0 \\ 1 \\ 1 \\ 0 \\ 2 \\ 0 \\ 0 \\ 0 \\ 0 \\ 0 \\ 0 \\ 0 \\ 0 \\ 0 \\ 0$	$     \begin{array}{c}       2 \\       0 \\       2 \\       0 \\       1 \\       2 \\       0 \\       0 \\       1 \\       0 \\       1 \\       0 \\       2 \\       2     \end{array} $	$\begin{array}{c} 3 \\ 0 \\ 1 \\ 3 \\ 0 \\ 3 \\ 2 \\ 0 \\ 0 \\ 1 \\ 0 \\ 2 \end{array}$	$ \begin{array}{c} 1 \\ 1 \\ 5 \\ 1 \\ 2 \\ 1 \\ 0 \\ 1 \\ 1 \\ 2 \\ 2 \\ 0 \\ \end{array} $		0 0 0 0 1 0 0 0 0 0 0 0 0 0	$     \begin{array}{c}       0 \\       0 \\       1 \\       0 \\       0 \\       2 \\       0 \\       0 \\       0 \\       0 \\       0 \\       1 \\       3 \\       \end{array} $	$\begin{array}{c} 0 & ( \\ 0 \\ 0 \\ 0 \\ 0 \\ 0 \\ 0 \\ 0 \\ 0 \\ 0 \\$	) ) ) ) ) ) ) ) ) ) ) ) ) ) ) )	$ \begin{array}{c} 0 \\ 2 \\ 2 \\ 0 \\ 2 \\ 3 \\ 2 \\ 0 \\ 3 \\ 0 \\ 2 \\ 2 \\ 0 \\ 2 \\ 2 \\ 0 \\ 2 \\ 0 \\ 2 \\ 0 \\ 2 \\ 0 \\ 2 \\ 0 \\ 0 \\ 2 \\ 0 \\ 0 \\ 2 \\ 0 \\ 0 \\ 0 \\ 0 \\ 0 \\ 0 \\ 0 \\ 0 \\ 0 \\ 0$
3/9 3/13 <b>2011(</b> <b>Date</b> 11/11 11/14 11/16 11/18 11/21 11/28 12/1 12/5 12/7 12/10 12/18 12/21	*at PSU at BSC Tou 6-17 Seas Opponent at Wash. St UL Laf Rocky JMU at Rice Dela St Ariz Christi at Utah Milwaukee at South Dal South Dako Central Mic	son S GSM 1 7 8 9 4 1 an 5 7 8 8 k. 1 8 k. 1 8 k. 1 8 h 1	1 in 4 0 2 0	FG           0-1           1-1           0-0           1-1           0-1           1-1           0-1           1-1           1-2           0-1           1-2           0-1           1-2           0-1           1-2           0-1           1-2           0-1           1-2           0-1           1-2           0-1	<b>3FG</b> 0-0 0-0 0-0 0-0 0-0 0-0 0-0 0-0 0-0 0-	0-0 0-0 2-2 0-0 0-2 0-0 1-2 0-0 0-0 1-2 0-0 0-0 1-2		$ \begin{array}{c} 1 \\ 0 \\ 1 \\ 1 \\ 0 \\ 2 \\ 0 \\ 0 \\ 0 \\ 0 \\ 0 \\ 1 \\ \end{array} $	$     \begin{array}{c}       2 \\       0 \\       2 \\       0 \\       1 \\       2 \\       0 \\       0 \\       1 \\       0 \\       2 \\       1 \\       1   \end{array} $	$\begin{array}{c} 3 \\ 0 \\ 1 \\ 3 \\ 0 \\ 3 \\ 2 \\ 0 \\ 0 \\ 1 \\ 0 \\ 2 \\ 2 \\ \end{array}$	$ \begin{array}{c} 1 \\ 1 \\ 5 \\ 1 \\ 2 \\ 1 \\ 0 \\ 1 \\ 1 \\ 2 \\ 2 \\ 0 \\ 1 \\ 1 \\ 1 \\ 2 \\ 0 \\ 1 \\ 1 \\ 1 \\ 2 \\ 0 \\ 1 \\ 1 \\ 1 \\ 2 \\ 0 \\ 1 \\ 1 \\ 1 \\ 1 \\ 1 \\ 2 \\ 0 \\ 1 \\ 1 \\ 1 \\ 1 \\ 1 \\ 1 \\ 1 \\ 1 \\ 1 \\ 1$	,	0 0 0 0 1 0 0 0 0 0 0 0 0 0 0	$     \begin{array}{c}       0 \\       0 \\       1 \\       0 \\       0 \\       2 \\       0 \\       0 \\       0 \\       0 \\       0 \\       1 \\       3 \\       2     \end{array} $	$\begin{array}{c} 0 & 0 \\ 0 & 0 \\ 0 & 0 \\ 0 & 0 \\ 0 & 0 \\ 0 & 0 \\ 0 & 0 \\ 0 & 0 \\ 1 & 0 \\ 1 & 0 \\ 1 & 0 \\ 0 & 0 \\$	) ) ) ) ) ) ) ) ) ) ) ) ) ) ) ) ) ) )	$ \begin{array}{c} 0 \\ 2 \\ 2 \\ 0 \\ 2 \\ 3 \\ 0 \\ 3 \\ 0 \\ 2 \\ 1 \end{array} $
3/9 3/13 <b>2011(</b> <b>Date</b> 11/11 11/14 11/16 11/28 12/1 12/5 12/7 12/10 12/18 12/21 12/29	*at PSU at BSC Tou 6-17 Seas Opponent at Wash. St UL Laf Rocky JMU at Rice Dela St Ariz Christi at Utah Milwaukee at South Dai at Omaha South Dako Central Mic Weber St	son S GSM 1 7 8 9 4 1 an 5 7 7 8 8 k. 1 8 k. 1 8 k. 1 1 8 k. 1 1 1	<b>J</b> in4	FG           0-1           1-1           0-0           1-1           0-1           1-1           0-1           1-1           1-1           1-2           0-1           1-2           0-1           1-2           0-1           1-2           0-2           1-1           0-0           0-0	<b>3FG</b> 0-0 0-0 0-0 0-0 0-0 0-0 0-0 0-0 0-0 0-	0-0 0-0 2-2 0-0 1-2 0-0 1-2 0-0 0-0 1-2 0-0 0-0 1-2 0-0 0-0 1-2 0-2		$ \begin{array}{c} 1 \\ 0 \\ 1 \\ 1 \\ 0 \\ 2 \\ 0 \\ 0 \\ 0 \\ 0 \\ 0 \\ 0 \\ 1 \\ 0 \\ 0 \\ 0 \\ 0 \\ 0 \\ 0 \\ 0 \\ 0 \\ 0 \\ 0$	$     \begin{array}{r}       2 \\       0 \\       2 \\       0 \\       1 \\       2 \\       0 \\       0 \\       1 \\       0 \\       2 \\       1 \\       1   \end{array} $	$\begin{array}{c} 3 \\ 0 \\ 1 \\ 3 \\ 0 \\ 3 \\ 2 \\ 0 \\ 0 \\ 1 \\ 0 \\ 2 \\ 2 \\ 1 \\ \end{array}$	$ \begin{array}{c} 1 \\ 1 \\ 5 \\ 1 \\ 2 \\ 1 \\ 0 \\ 1 \\ 1 \\ 2 \\ 0 \\ 1 \\ 0 \\ 0 \\ 0 \\ 0 \\ 0 \\ 0 \\ 0 \\ 0 \\ 0 \\ 0$		0 0 0 0 1 0 0 0 0 0 0 0 0 0 0 0 0	$     \begin{array}{c}       0 \\       0 \\       1 \\       0 \\       0 \\       2 \\       0 \\       0 \\       0 \\       0 \\       0 \\       1 \\       3 \\       2 \\       0 \\       0 \\       0 \\       1 \\       3 \\       2 \\       0 \\       0 \\       0 \\       1 \\       3 \\       2 \\       0 \\       0 \\       0 \\       1 \\       3 \\       2 \\       0 \\       0 \\       0 \\       1 \\       3 \\       2 \\       0 \\       0 \\       0 \\       1 \\       3 \\       2 \\       0 \\       0 \\       0 \\       0 \\       1 \\       3 \\       0 \\     $	0       ()         0       ()         0       ()         0       ()         0       ()         0       ()         0       ()         0       ()         0       ()         0       ()         0       ()         1       ()         1       ()         0       ()         0       ()	) ) ) ) ) ) ) ) ) ) ) ) ) ) ) )	$ \begin{array}{c} 0 \\ 2 \\ 2 \\ 0 \\ 2 \\ 0 \\ 2 \\ 0 \\ 3 \\ 0 \\ 2 \\ 1 \\ 0 \\ 0 \\ 1 \\ 0 \\ 0 \\ 0 \\ 0 \\ 0 \\ 0 \\ 0 \\ 0 \\ 0 \\ 0$
3/9 3/13 <b>2011(</b> <b>Date</b> 11/11 11/14 11/16 11/18 11/21 11/28 12/1 12/5 12/7 12/10 12/10 12/12 12/29 12/31	*at PSU at BSC Tou 6-17 Seas Opponent at Wash. St UL Laf Rocky JMU at Rice Dela St Ariz Christi at Utah Milwaukee at South Dai at Omaha South Dako Central Mic Weber St Idaho St	son S <u>GSM</u> 1 7 8 9 4 1 an 5 7 8 k. 1 8 k. 1 8 k. 1 1 1 1 1	fin4	FG           0-1           1-1           0-0           1-1           0-1           1-1           0-1           1-1           1-2           0-1           1-2           0-2           1-1           0-2           1-1           0-2           1-1           0-2           1-1           0-2           1-2           0-2           1-1           0-2           1-1	<b>3FG</b> 0-0 0-0 0-0 0-0 0-0 0-0 0-0 0-0 0-0 0-	0-0 0-0 2-2 0-0 1-2 0-0 1-2 0-0 1-2 0-0 1-2 0-0 1-2 0-0 1-2 0-0		$ \begin{array}{c} 1 \\ 0 \\ 1 \\ 1 \\ 0 \\ 0 \\ 0 \\ 0 \\ 0 \\ 0 \\ 0 \\ 0 \\ 0 \\ 0$	$     \begin{array}{r}       2 \\       0 \\       2 \\       0 \\       2 \\       0 \\       1 \\       2 \\       0 \\       0 \\       1 \\       1 \\       1 \\       1     \end{array} $	$     \begin{array}{r}       3 \\       0 \\       1 \\       3 \\       0 \\       3 \\       2 \\       0 \\       0 \\       1 \\       0 \\       2 \\       2 \\       1 \\       1     \end{array} $	$ \begin{array}{c} 1\\ 1\\ 5\\ 1\\ 2\\ 1\\ 0\\ 1\\ 1\\ 2\\ 0\\ 1\\ 0\\ 4\\ \end{array} $	·	0 0 0 1 0 0 0 0 0 0 0 0 0 0 0 0 0 0 0	$\begin{array}{c} 0 \\ 0 \\ 1 \\ 0 \\ 0 \\ 0 \\ 0 \\ 0 \\ 0 \\ 0 \\$	$\begin{array}{c} 0 & 0 \\ 0 & 0 \\ 0 & 0 \\ 0 & 0 \\ 0 & 0 \\ 0 & 0 \\ 0 & 0 \\ 0 & 0 \\ 1 & 0 \\ 1 & 0 \\ 1 & 0 \\ 0 & 0 \\ 0 & 0 \\ 0 & 0 \\ 0 & 0 \\ \end{array}$	) ) ) ) ) ) ) ) ) ) ) ) ) ) ) ) ) ) )	$\begin{array}{c} 0 \\ 2 \\ 2 \\ 0 \\ 2 \\ 0 \\ 2 \\ 3 \\ 2 \\ 0 \\ 3 \\ 0 \\ 2 \\ 1 \\ 0 \\ 4 \end{array}$
3/9 3/13 2011( Date 11/11 11/14 11/16 11/18 11/21 11/26 11/28 12/7 12/70 12/10 12/18 12/21 12/29 12/21 12/21 12/21	*at PSU at BSC Tou 6-17 Seas Opponent at Wash. St UL Laf Rocky JMU at Rice Dela St Ariz Christi at Utah Milwaukee at South Dako Central Mic Weber St Idaho St at Eastern Wa	son S <u>GSM</u> 1 7 8 9 4 1 an 5 7 8 k. 1 8 k. 1 8 k. 1 1 1 1 1 1 1 1 1 1 1 1 1 1	<b>fin</b> 4 0 2 2 2 2 2	FG           0-1           1-1           0-0           1-1           0-1           1-1           0-1           1-1           0-1           1-1           0-1           1-1           0-1           1-2           0-1           1-2           0-1           1-2           0-1           1-2           0-1           1-2           0-1           1-2           0-1           1-2           0-1           1-2           0-1           1-2           0-2           1-1           0-0           2-2           1-1	3FG 0-0 0-0 0-0 0-0 0-0 0-0 0-0 0-0 0-0 0-	0-0 0-0 2-2 0-0 1-2 0-0 1-2 0-0 1-2 0-0 1-2 0-0 1-2 0-0 1-2 0-0 0-0 1-2 0-0		$ \begin{array}{c} 1 \\ 0 \\ 1 \\ 1 \\ 0 \\ 2 \\ 0 \\ 0 \\ 0 \\ 0 \\ 0 \\ 0 \\ 1 \\ 0 \\ 1 \end{array} $	$\begin{array}{c} 2 \\ 0 \\ 0 \\ 2 \\ 0 \\ 1 \\ 2 \\ 0 \\ 0 \\ 1 \\ 0 \\ 2 \\ 1 \\ 1 \\ 1 \\ 0 \\ \end{array}$	$\begin{array}{c} 3 \\ 0 \\ 1 \\ 3 \\ 0 \\ 3 \\ 2 \\ 0 \\ 0 \\ 1 \\ 0 \\ 2 \\ 2 \\ 1 \\ 1 \\ 1 \\ \end{array}$	$ \begin{array}{c} 1\\1\\5\\-\\-\\-\\-\\-\\-\\-\\-\\-\\-\\-\\-\\-\\-\\-\\-\\-\\$		0 0 0 0 1 0 0 0 0 0 0 0 0 0 0 0 0 0 0 0	$\begin{array}{c} 0 \\ 0 \\ 1 \\ 0 \\ 0 \\ 0 \\ 0 \\ 0 \\ 0 \\ 0 \\$	$\begin{array}{c} 0 & ( \\ 0 & ( \\ 0 & ( \\ 0 & ( \\ 0 & ( \\ 0 & ( \\ 0 & ( \\ 0 & ( \\ 0 & ( \\ 1 & ( \\ 1 & ( \\ 1 & ( \\ 1 & ( \\ 1 & ( \\ 0 & ( \\$	) ) ) ) ) ) ) ) ) ) ) ) ) ) ) ) )	$\begin{array}{c} 0 \\ 2 \\ 2 \\ 2 \\ 0 \\ 2 \\ 3 \\ 2 \\ 0 \\ 3 \\ 0 \\ 2 \\ 1 \\ 0 \\ 4 \\ 2 \\ \end{array}$
3/9 3/13 <b>2011(</b> Date 11/11 11/14 11/16 11/18 11/21 11/26 11/28 12/1 12/10 12/18 12/21 12/29 12/31 1/5 1/7	*at PSU at BSC Tou at BSC Tou at BSC Tou at BSC Tou at SC Tou at Wash. St UL Laf Rocky JMU at Rice Dela St Ariz Christi at Utah Milwaukee at South Da at Omaha South Dako Central Mic Weber St Idaho St at Eastern Wa at Idaho	son S GSM 1 7 8 9 4 1 an 5 7 8 k. 1 8 k. 1 8 h 1 1 an 5 7 8 8 1 1 1 1 1 1 1 1	<b>J</b> in4	FG           0-1           1-1           0-0           1-1           0-1           1-1           0-1           1-1           0-1           1-1           0-1           1-1           0-1           1-2           0-1           1-2           0-1           1-2           0-1           1-2           0-1           1-2           0-2           1-1           0-0           2-2           1-1           0-0	3FG 0-0 0-0 0-0 0-0 0-0 0-0 0-0 0-0 0-0 0-	$\begin{array}{c} 0 - 0 \\ 0 - 0 \\ 2 - 2 \\ 0 - 0 \\ 0 - 2 \\ 0 - 0 \\ 1 - 2 \\ 0 - 0 \\ 1 - 2 \\ 0 - 0 \\ 1 - 2 \\ 0 - 0 \\ 1 - 2 \\ 0 - 0 \\ 0 - 0 \\ 0 - 0 \\ 0 - 0 \\ 0 - 0 \\ 0 - 0 \\ 0 - 0 \end{array}$		$ \begin{array}{c} 1 \\ 0 \\ 1 \\ 1 \\ 0 \\ 2 \\ 0 \\ 0 \\ 0 \\ 0 \\ 0 \\ 1 \\ 0 \\ 0 \\ 1 \\ 0 \\ 0 \\ 1 \\ 0 \\ 0 \\ 0 \\ 0 \\ 0 \\ 0 \\ 0 \\ 0 \\ 0 \\ 0$	$\begin{array}{c} 2 \\ 0 \\ 0 \\ 2 \\ 0 \\ 1 \\ 2 \\ 0 \\ 0 \\ 1 \\ 0 \\ 2 \\ 1 \\ 1 \\ 1 \\ 0 \\ 0 \\ 0 \\ \end{array}$	$\begin{array}{c} 3 \\ 0 \\ 1 \\ 3 \\ 0 \\ 3 \\ 2 \\ 0 \\ 0 \\ 1 \\ 0 \\ 2 \\ 2 \\ 1 \\ 1 \\ 0 \\ \end{array}$	$ \begin{array}{c} 1\\ 1\\ -\\ -\\ -\\ -\\ -\\ -\\ -\\ -\\ -\\ -\\ -\\ -\\ -\\$		0 0 0 0 1 0 0 0 0 0 0 0 0 0 0 0 0 0 0 0	$\begin{array}{c} 0 \\ 0 \\ 1 \\ 0 \\ 0 \\ 2 \\ 0 \\ 0 \\ 0 \\ 0 \\ 1 \\ 3 \\ 2 \\ 0 \\ 0 \\ 2 \\ 0 \\ 0 \\ 0 \\ 0 \\ 0 \\ 0$	$\begin{array}{c} 0 & ( \\ 0 \\ 0 \\ ( \\ 0 \\ 0 \\ ( \\ 0 \\ 0 \\ ( \\ 0 \\ 0$	) ) ) ) ) ) ) ) ) ) ) ) ) ) ) ) ) ) )	$\begin{array}{c} 0 \\ 2 \\ 2 \\ 2 \\ 0 \\ 2 \\ 3 \\ 2 \\ 0 \\ 3 \\ 0 \\ 2 \\ 1 \\ 0 \\ 4 \\ 2 \\ 0 \\ \end{array}$
3/9 3/13 <b>201(</b> <b>Date</b> 11/11 11/14 11/16 11/18 11/21 11/26 11/28 12/1 12/10 12/18 12/21 12/21 12/21 12/21 12/31 1/5 1/7 1/12	*at PSU at BSC Tou at BSC Tou at BSC Tou at BSC Tou at SC Tou at SC Tou at Vash. St UL Laf Rocky JMU at Rice Dela St Ariz Christi at Utah Milwaukee at South Dak South Dako Central Mic Weber St Idaho St at Eastern Wa at Idaho	scon S         gsm           1         7           8         9           4         1           1         7           7         8           8         8           h         1           1         1           1         1           1         1           1         5           5         ta	<b>fin</b> 4 0 2 0 3 2 2	FG           0-1           1-1           0-0           1-1           1-1           1-1           1-1           1-1           1-2           0-1           1-2           0-1           1-2           0-1           1-2           0-1           1-2           0-0           2-2           1-1           0-0           2-2           1-1           0-0           1-2	3FG 0-0 0-0 0-0 0-0 0-0 0-0 0-0 0-0 0-0 0-	$\begin{array}{c} 0 - 0 \\ 0 - 0 \\ 2 - 2 \\ 0 - 0 \\ 0 - 2 \\ 0 - 0 \\ 1 - 2 \\ 0 - 0 \\ 0 - 0 \\ 1 - 2 \\ 0 - 0 \\ 1 - 2 \\ 0 - 0 \\ 0 - 0 \\ 0 - 0 \\ 0 - 0 \\ 0 - 0 \\ 0 - 0 \\ 0 - 0 \\ 0 - 0 \\ 0 - 0 \\ 0 - 0 \end{array}$		$ \begin{array}{c} 1 \\ 0 \\ 1 \\ 1 \\ 0 \\ 0 \\ 0 \\ 0 \\ 0 \\ 0 \\ 0 \\ 1 \\ 0 \\ 1 \\ 0 \\ 1 \end{array} $	$\begin{array}{c} 2 \\ 0 \\ 0 \\ 2 \\ 0 \\ 1 \\ 2 \\ 0 \\ 0 \\ 1 \\ 0 \\ 2 \\ 1 \\ 1 \\ 1 \\ 0 \\ 0 \\ 0 \\ 0 \\ \end{array}$	$\begin{array}{c} 3 \\ 0 \\ 1 \\ 3 \\ 0 \\ 3 \\ 2 \\ 0 \\ 0 \\ 1 \\ 0 \\ 2 \\ 2 \\ 1 \\ 1 \\ 0 \\ 1 \\ 1 \\ 0 \\ 1 \\ \end{array}$	$ \begin{array}{c} 1\\ 1\\ -\\ -\\ -\\ -\\ -\\ -\\ -\\ -\\ -\\ -\\ -\\ -\\ -\\$	,		$\begin{array}{c} 0 \\ 0 \\ 1 \\ 0 \\ 2 \\ 0 \\ 0 \\ 0 \\ 0 \\ 0 \\ 0 \\ 1 \\ 3 \\ 2 \\ 0 \\ 0 \\ 0 \\ 1 \\ 1 \\ 0 \\ 0 \\ 1 \\ 1 \\ 0 \\ 0$	$\begin{array}{c} 0 & 0 \\ 0 & 0 \\ 0 & 0 \\ 0 \\ 0 \\ 0 \\ 0 \\$	) ) ) ) ) ) ) ) ) ) ) ) ) ) ) ) ) ) )	$\begin{array}{c} 0 \\ 2 \\ 2 \\ 2 \\ 0 \\ 2 \\ 3 \\ 2 \\ 0 \\ 3 \\ 0 \\ 2 \\ 1 \\ 0 \\ 4 \\ 2 \\ 0 \\ 2 \\ \end{array}$
3/9 3/13 <b>201(</b> <b>Date</b> 11/11 11/14 11/16 11/18 11/21 11/28 12/1 12/5 12/7 12/10 12/18 12/21 12/29 12/31 1/7 1/12 1/12	*at PSU at BSC Tou 6-17 Seas Opponent at Wash. St UL Laf Rocky JMU at Rice Dela St Ariz Christi at Utah Milwaukee at South Dak South Dako Central Mic Weber St Idaho St at Idaho North Dako Northern Co	scon S         GSM           1         1           7         8           9         4           1         1           an 5         7           8         k           1         1           1         1           1         1           1         1           1         5           5         ta 8           black         1           5         ta 8           5         ta 8           6         0	<b>fin</b> 4 0 2 2 2 2	FG           0-1           1-1           0-0           1-1           1-1           1-1           1-1           1-1           1-2           0-1           1-2           0-1           1-2           0-1           1-2           0-0           2-2           1-1           0-0           1-2           0-0           1-2           0-0	3FG 0-0 0-0 0-0 0-0 0-0 0-0 0-0 0-0 0-0 0-	0-0 0-0 2-2 0-0 1-2 0-0 1-2 0-0 1-2 0-0 0-0 1-2 0-0 0-0 0-0 0-0 0-0 0-0 0-0 0-0 1-3		$ \begin{array}{c} 1 \\ 0 \\ 1 \\ 1 \\ 0 \\ 0 \\ 0 \\ 0 \\ 0 \\ 0 \\ 1 \\ 0 \\ 1 \\ 0 \\ 1 \\ 0 \\ 1 \\ 0 \\ 0 \\ 1 \\ 0 \\ 0 \\ 0 \\ 0 \\ 0 \\ 0 \\ 0 \\ 0 \\ 0 \\ 0$	$\begin{array}{c} 2 \\ 0 \\ 0 \\ 2 \\ 0 \\ 1 \\ 2 \\ 0 \\ 0 \\ 1 \\ 1 \\ 1 \\ 0 \\ 0 \\ 0 \\ 0 \\ 0$	$\begin{array}{c} 3 \\ 0 \\ 1 \\ 3 \\ 0 \\ 3 \\ 2 \\ 0 \\ 0 \\ 1 \\ 0 \\ 2 \\ 2 \\ 1 \\ 1 \\ 0 \\ 1 \\ 0 \\ 0 \\ 1 \\ 0 \\ 0 \\ 1 \\ 0 \\ 0$	$ \begin{array}{c} 1 \\ 1 \\ 5 \\ 1 \\ 2 \\ 1 \\ 1 \\ 1 \\ 2 \\ 2 \\ 0 \\ 1 \\ 1 \\ 2 \\ 2 \\ 2 \\ 2 \\ 2 \\ 2 \\ 2 \\ 2 \\ 2 \\ 2$	,	0 0 0 0 1 0 0 0 0 0 0 0 0 0 0 0 0 0 0 0	$\begin{array}{c} 0 \\ 0 \\ 1 \\ 0 \\ 2 \\ 0 \\ 0 \\ 0 \\ 0 \\ 0 \\ 1 \\ 3 \\ 2 \\ 0 \\ 0 \\ 2 \\ 0 \\ 0 \\ 1 \\ 1 \\ 1 \end{array}$	0       (0)         0       (0)         0       (0)         0       (0)         0       (0)         0       (0)         0       (0)         0       (0)         0       (0)         1       (0)         0       (0)         0       (0)         0       (0)         0       (0)         0       (0)         0       (0)         0       (0)		$\begin{array}{c} 0 \\ 2 \\ 2 \\ 2 \\ 0 \\ 2 \\ 3 \\ 2 \\ 0 \\ 3 \\ 0 \\ 2 \\ 1 \\ 0 \\ 4 \\ 2 \\ 0 \\ 2 \\ 1 \\ \end{array}$
3/9 3/13 <b>2011(</b> <b>Date</b> 11/11 11/14 11/16 11/18 11/21 11/26 11/28 12/1 12/10 12/10 12/10 12/12 12/29 12/31 1/5 1/7 1/12 1/14 1/19	*at PSU at BSC Tou at BSC Tou at BSC Tou at BSC Tou at Wash. St UL Laf Rocky JMU at Rice Dela St Ariz Christi at Utah Milwaukee at South Dai at Omaha South Dako Central Mic Weber St Idaho St at Eastern Wa at Idaho Northern Cc at Sac State	scon S         GSM           GSM         1           7         8           9         4           1         1           an 55         7           8         8           8         8           1         1           1         1           1         1           1         1           1         5           5         5           1         8           8         1           1         1           1         1           1         5           5         5           6         4           7         7	1in 4 0 2 2 2 2	FG           0-1           1-1           0-0           1-1           0-1           1-1           1-1           1-2           0-1           1-2           0-1           1-2           0-2           1-1           0-0           2-2           1-1           0-0           1-2           0-0           1-2           0-0           1-2           0-0	3FG 0-0 0-0 0-0 0-0 0-0 0-0 0-0 0-0 0-0 0-	$\begin{array}{c} 0 - 0 \\ 0 - 0 \\ 0 - 0 \\ 2 - 2 \\ 0 - 0 \\ 0 - 2 \\ 0 - 0 \\ 1 - 2 \\ 0 - 0 \\ 0 - 0 \\ 1 - 2 \\ 0 - 0 \\ 0 - 0 \\ 0 - 0 \\ 0 - 0 \\ 0 - 0 \\ 0 - 0 \\ 0 - 0 \\ 0 - 0 \\ 1 - 3 \\ 1 - 2 \end{array}$		$ \begin{array}{c} 1 \\ 0 \\ 1 \\ 1 \\ 0 \\ 0 \\ 0 \\ 0 \\ 0 \\ 0 \\ 1 \\ 0 \\ 1 \\ 0 \\ 1 \\ 0 \\ 1 \\ 0 \\ 1 \\ 0 \\ 1 \\ 0 \\ 1 \\ 0 \\ 1 \\ 0 \\ 1 \\ 0 \\ 1 \\ 0 \\ 1 \\ 0 \\ 1 \\ 0 \\ 1 \\ 0 \\ 1 \\ 0 \\ 0 \\ 1 \\ 0 \\ 0 \\ 1 \\ 0 \\ 0 \\ 0 \\ 0 \\ 0 \\ 0 \\ 0 \\ 0 \\ 0 \\ 0$	$\begin{array}{c} 2 \\ 0 \\ 0 \\ 2 \\ 0 \\ 1 \\ 2 \\ 0 \\ 0 \\ 1 \\ 1 \\ 1 \\ 0 \\ 0 \\ 0 \\ 0 \\ 1 \\ 1$	$\begin{array}{c} 3 \\ 0 \\ 1 \\ 3 \\ 0 \\ 0 \\ 0 \\ 1 \\ 0 \\ 0 \\ 1 \\ 0 \\ 1 \\ 1$	$ \begin{array}{c} 1 \\ 1 \\ 1 \\ 2 \\ 1 \\ 0 \\ 1 \\ 1 \\ 2 \\ 0 \\ 1 \\ 1 \\ 2 \\ 2 \\ 0 \\ 0 \\ 4 \\ 1 \\ 1 \\ 2 \\ 2 \\ 0 \\ 0 \\ 0 \\ 0 \\ 0 \\ 0 \\ 0 \\ 0 \\ 0 \\ 0$	·	0 0 0 0 0 0 0 0 0 0 0 0 0 0 0 0 0 0 0	$\begin{array}{c} 0 \\ 0 \\ 1 \\ 0 \\ 2 \\ 0 \\ 0 \\ 0 \\ 0 \\ 0 \\ 0 \\ 1 \\ 3 \\ 2 \\ 0 \\ 0 \\ 1 \\ 1 \\ 0 \\ \end{array}$	$\begin{array}{c} 0 & ( \\ 0 \\ 0 \\ 0 \\ ( \\ 0 \\ 0 \\ ( \\ 0 \\ 0 \\$		$\begin{array}{c} 0 \\ 2 \\ 2 \\ 2 \\ 0 \\ 2 \\ 3 \\ 2 \\ 0 \\ 3 \\ 0 \\ 2 \\ 1 \\ 0 \\ 4 \\ 2 \\ 0 \\ 2 \\ 1 \\ 1 \\ 1 \end{array}$
3/9 3/13 <b>201(</b> Date 11/11 11/14 11/16 11/28 11/28 12/1 12/5 12/7 12/10 12/18 12/21 12/29 12/21 12/21 1/2 1/7 1/12 1/14 1/19 1/21	*at PSU at BSC Tou at BSC Tou at BSC Tou at BSC Tou at BSC Tou at State at Ut Laf Rocky JMU at Rice Dela St Ariz Christi at Utah Milwaukee at South Dako Central Mic Weber St Idaho St at Eastern Wa at Idaho North Dako North Dako South Dako St at Saster at South Dako St at Eastern Wa at Idaho	son S <u>GSM</u> 1 1 7 8 8 9 9 4 1 1 an 5 7 7 8 8 k. 1 1 1 1 1 5 5 ta 8 8 h 1 1 7 8 8 9 9 9 9 9 9 9 9 9 9 9 9 4 4 1 1 7 8 8 8 8 8 8 8 8 8 8 8 8 8	1in 4 0 2 2 2 2 2	FG           0-1           1-1           0-0           1-1           0-1           1-1           1-1           1-1           1-2           0-1           1-2           0-1           1-2           0-1           1-2           0-1           1-2           0-0           2-2           1-1           0-0           2-2           1-1           0-0           2-2           1-1           0-0           0-0           0-0           0-0           0-0           1-2           0-0           0-0           0-0	3FG 0-0 0-0 0-0 0-0 0-0 0-0 0-0 0-0 0-0 0-	$\begin{array}{c} 0 - 0 \\ 0 - 0 \\ 2 - 2 \\ 0 - 0 \\ 0 - 2 \\ 0 - 0 \\ 0 - 2 \\ 0 - 2 \\ 0 - 0 \\$		$ \begin{array}{c} 1\\ 0\\ -1\\ -1\\ -2\\ 0\\ 0\\ 0\\ 0\\ 0\\ 0\\ -1\\ 0\\ -1\\ 0\\ 1\\ 0\\ 1\\ 1\\ 0 \end{array} $	$\begin{array}{c} 2 \\ 0 \\ 0 \\ 2 \\ 0 \\ 1 \\ 2 \\ 0 \\ 0 \\ 1 \\ 1 \\ 1 \\ 0 \\ 0 \\ 0 \\ 0 \\ 1 \\ 0 \\ 0$	$\begin{array}{c} 3 \\ 0 \\ 1 \\ 3 \\ 0 \\ 0 \\ 0 \\ 1 \\ 0 \\ 0 \\ 1 \\ 0 \\ 2 \\ 1 \\ 1 \\ 0 \\ 1 \\ 0 \\ 2 \\ 1 \\ 1 \\ 0 \\ 0$	$ \begin{array}{c} 1\\ 1\\ -\\ -\\ -\\ -\\ -\\ -\\ -\\ -\\ -\\ -\\ -\\ -\\ -\\$	·	0 0 0 0 0 0 0 0 0 0 0 0 0 0 0 0 0 0 0	$\begin{array}{c} 0 \\ 0 \\ 1 \\ 0 \\ 0 \\ 0 \\ 0 \\ 0 \\ 0 \\ 0 \\$	$\begin{array}{c} 0 & ( \\ 0 & ( \\ 0 & ( \\ 0 & ( \\ 0 & ( \\ 0 & ( \\ 0 & ( \\ 0 & ( \\ 0 & ( \\ 0 & ( \\ 1 & ( \\ 1 & ( \\ 0 & ( \\$		$\begin{array}{c} 0 \\ 2 \\ 2 \\ 2 \\ 0 \\ 2 \\ 3 \\ 2 \\ 0 \\ 3 \\ 0 \\ 2 \\ 1 \\ 0 \\ 4 \\ 2 \\ 0 \\ 2 \\ 1 \\ 1 \\ 0 \\ \end{array}$
3/9 3/13 <b>201(</b> Date 11/11 11/14 11/16 11/28 11/21 11/26 11/28 12/1 12/5 12/7 12/10 12/18 12/21 12/29 12/21 1/5 1/7 1/12 1/14 1/19 1/21	*at PSU at BSC Tou at BSC Tou at BSC Tou at BSC Tou at Wash. St UL Laf Rocky JMU at Rice Dela St Ariz Christi at Utah Milwaukee at South Dai at Omaha South Dako Central Mic Weber St Idaho St at Eastern Wa at Idaho Northern Cc at Sac State	son S <u>GSM</u> 1 1 7 8 8 9 9 4 1 1 an 5 7 7 8 8 k. 1 1 1 1 1 5 5 ta 8 8 h 1 1 7 8 8 9 9 9 9 9 9 9 9 9 9 9 9 4 4 1 1 7 8 8 8 8 8 8 8 8 8 8 8 8 8	1in 4 0 2 2 2 2	FG           0-1           1-1           0-0           1-1           0-1           1-1           1-1           1-2           0-1           1-2           0-1           1-2           0-2           1-1           0-0           2-2           1-1           0-0           1-2           0-0           1-2           0-0           1-2           0-0	3FG 0-0 0-0 0-0 0-0 0-0 0-0 0-0 0-0 0-0 0-	$\begin{array}{c} 0 - 0 \\ 0 - 0 \\ 0 - 0 \\ 2 - 2 \\ 0 - 0 \\ 0 - 2 \\ 0 - 0 \\ 1 - 2 \\ 0 - 0 \\ 0 - 0 \\ 1 - 2 \\ 0 - 0 \\ 0 - 0 \\ 0 - 0 \\ 0 - 0 \\ 0 - 0 \\ 0 - 0 \\ 0 - 0 \\ 0 - 0 \\ 1 - 3 \\ 1 - 2 \end{array}$		$ \begin{array}{c} 1 \\ 0 \\ 1 \\ 1 \\ 0 \\ 0 \\ 0 \\ 0 \\ 0 \\ 0 \\ 1 \\ 0 \\ 1 \\ 0 \\ 1 \\ 0 \\ 1 \\ 0 \\ 1 \\ 0 \\ 1 \\ 0 \\ 1 \\ 0 \\ 1 \\ 0 \\ 1 \\ 0 \\ 1 \\ 0 \\ 1 \\ 0 \\ 1 \\ 0 \\ 1 \\ 0 \\ 1 \\ 0 \\ 0 \\ 1 \\ 0 \\ 0 \\ 1 \\ 0 \\ 0 \\ 0 \\ 0 \\ 0 \\ 0 \\ 0 \\ 0 \\ 0 \\ 0$	$\begin{array}{c} 2 \\ 0 \\ 0 \\ 2 \\ 0 \\ 1 \\ 2 \\ 0 \\ 0 \\ 1 \\ 1 \\ 1 \\ 0 \\ 0 \\ 0 \\ 0 \\ 1 \\ 0 \\ 0$	$\begin{array}{c} 3 \\ 0 \\ 1 \\ 3 \\ 0 \\ 0 \\ 0 \\ 1 \\ 0 \\ 0 \\ 1 \\ 0 \\ 1 \\ 1$	$ \begin{array}{c} 1 \\ 1 \\ 1 \\ 2 \\ 1 \\ 0 \\ 1 \\ 1 \\ 2 \\ 0 \\ 1 \\ 1 \\ 2 \\ 2 \\ 0 \\ 0 \\ 4 \\ 1 \\ 1 \\ 2 \\ 2 \\ 0 \\ 0 \\ 0 \\ 0 \\ 0 \\ 0 \\ 0 \\ 0 \\ 0 \\ 0$	,	0 0 0 0 0 0 0 0 0 0 0 0 0 0 0 0 0 0 0	$\begin{array}{c} 0 \\ 0 \\ 1 \\ 0 \\ 0 \\ 0 \\ 0 \\ 0 \\ 0 \\ 0 \\$	$\begin{array}{c} 0 & ( \\ 0 \\ 0 \\ 0 \\ ( \\ 0 \\ 0 \\ ( \\ 0 \\ 0 \\$		$\begin{array}{c} 0 \\ 2 \\ 2 \\ 2 \\ 0 \\ 2 \\ 3 \\ 2 \\ 0 \\ 3 \\ 0 \\ 2 \\ 1 \\ 0 \\ 4 \\ 2 \\ 0 \\ 2 \\ 1 \\ 1 \\ 1 \end{array}$
3/9 3/13 201( Date 11/11 11/14 11/16 11/28 11/28 11/28 12/1 12/5 12/7 12/10 12/18 12/2 12/7 12/10 12/29 12/21 1/5 1/7 1/12 1/12 1/12 1/12	*at PSU at BSC Tou at BSC Tou at BSC Tou at BSC Tou at BSC Tou at SC Tou at Vash. St UL Laf Rocky JMU at Rice Dela St Ariz Christi at Utah Milwaukee at South Dai at Omaha South Dako Central Mic Weber St Idaho St at Eastern Wa at Idaho North Dako North Dako Northern Cc at Sac State at Portland 3 Idaho Eastern Was	scon S         GSM           GSM         1           7         8           9         9           4         1           an 5         7           8         k           1         1           1         1           1         5           5         5           5         6           7         7           8         h           1         1           1         1           5         5           6         0           7         7           7         8           8         1           1         1           1         1           5         5           6         7           7         7           8         4           4         4	fin 4 0 2 2 2 2 2	FG           0-1           1-1           0-0           1-1           0-1           1-1           1-1           1-1           1-2           0-1           1-2           0-1           1-2           0-1           1-2           0-1           1-2           0-0           2-2           1-1           0-0           2-2           1-1           0-0           2-2           1-1           0-0           0-0           0-0           0-0           0-0           1-2           0-0           0-0           0-0	3FG 0-0 0-0 0-0 0-0 0-0 0-0 0-0 0-0 0-0 0-	$\begin{array}{c} 0 - 0 \\ 0 - 0 \\ 2 - 2 \\ 0 - 0 \\ 0 - 2 \\ 0 - 0 \\ 0 - 2 \\ 0 - 2 \\ 0 - 0 \\$		$ \begin{array}{c} 1\\ 0\\ -1\\ -1\\ -2\\ 0\\ 0\\ 0\\ 0\\ 0\\ 0\\ -1\\ 0\\ -1\\ 0\\ 1\\ 0\\ 1\\ 1\\ 0 \end{array} $	$\begin{array}{c} 2 \\ 0 \\ 0 \\ 2 \\ 0 \\ 1 \\ 2 \\ 0 \\ 0 \\ 1 \\ 1 \\ 1 \\ 0 \\ 0 \\ 0 \\ 0 \\ 1 \\ 0 \\ 0$	$\begin{array}{c} 3 \\ 0 \\ 1 \\ 3 \\ 0 \\ 0 \\ 0 \\ 1 \\ 0 \\ 0 \\ 1 \\ 0 \\ 2 \\ 1 \\ 1 \\ 0 \\ 1 \\ 0 \\ 2 \\ 1 \\ 1 \\ 0 \\ 0$	$ \begin{array}{c} 1\\ 1\\ -\\ -\\ -\\ -\\ -\\ -\\ -\\ -\\ -\\ -\\ -\\ -\\ -\\$	,	0 0 0 0 0 0 0 0 0 0 0 0 0 0 0 0 0 0 0	$\begin{array}{c} 0 \\ 0 \\ 1 \\ 0 \\ 0 \\ 0 \\ 0 \\ 0 \\ 0 \\ 0 \\$	0       (0)         0       (0)         0       (0)         0       (0)         0       (0)         0       (0)         0       (0)         0       (0)         0       (0)         1       (0)         0       (0)		$\begin{array}{c} 0 \\ 2 \\ 2 \\ 2 \\ 0 \\ 2 \\ 3 \\ 2 \\ 0 \\ 3 \\ 0 \\ 2 \\ 1 \\ 0 \\ 4 \\ 2 \\ 0 \\ 2 \\ 1 \\ 1 \\ 0 \\ \end{array}$
3/9 3/13 <b>201(</b> Date 11/11 11/14 11/16 11/28 11/21 11/28 12/1 12/5 12/7 12/10 12/18 12/21 12/7 12/10 12/18 12/21 1/7 1/12 1/14 1/19 1/21 1/26 1/28	*at PSU at BSC Tou at BSC Tou at BSC Tou at BSC Tou at BSC Tou at SC Tou at Christi at UL Laf Rocky JMU at Rice Dela St Ariz Christi at Utah Milwaukee at South Da at Omaha South Dako Central Mic Weber St Idaho St at Easten Wa at Idaho North Dako North Dako North Dako Su State at Portland S Idaho	scon S         GSM           GSM         1           7         8           9         9           4         1           an 5         7           8         k           1         1           1         1           1         5           5         5           5         6           7         7           8         h           1         1           1         1           5         5           6         0           7         7           7         8           8         1           1         1           1         1           5         5           6         7           7         7           8         4           4         4	fin 4 0 2 2 2 2	FG           0-1           1-1           0-0           1-1           1-1           1-1           1-2           0-1           1-2           0-1           1-1           1-2           0-0           2-2           1-1           0-0           1-2           0-0           1-2           0-0           1-2           0-0           1-1	3FG 0-0 0-0 0-0 0-0 0-0 0-0 0-0 0-0 0-0 0-	$\begin{array}{c} 0 - 0 \\ 0 - 0 \\ 2 - 2 \\ 0 - 0 \\ 0 - 2 \\ 0 - 0 \\ 0 - 2 \\ 0 - 2 \\ 0 - 2 \\ 0 - 2 \\ 0 - 0 \\$		$ \begin{array}{c} 1\\ 0\\ 1\\ 1\\ 0\\ 0\\ 0\\ 0\\ 0\\ 0\\ 0\\ 0\\ 1\\ 0\\ 1\\ 0\\ 1\\ 0\\ 1\\ 0\\ 1\\ 0\\ 0\\ 0\\ 0\\ 0\\ 0\\ 0\\ 0\\ 0\\ 0\\ 0\\ 0\\ 0\\$	$\begin{array}{c} 2 \\ 0 \\ 0 \\ 2 \\ 0 \\ 1 \\ 2 \\ 0 \\ 0 \\ 1 \\ 1 \\ 1 \\ 0 \\ 0 \\ 0 \\ 0 \\ 1 \\ 0 \\ 1 \\ 1$	$\begin{array}{c} 3 \\ 0 \\ 1 \\ 3 \\ 0 \\ 3 \\ 2 \\ 0 \\ 0 \\ 1 \\ 0 \\ 2 \\ 1 \\ 1 \\ 0 \\ 1 \\ 0 \\ 2 \\ 1 \\ 1 \\ 1 \\ 0 \\ 1 \\ 1 \\ 1 \\ 1 \\ 0 \\ 1 \\ 1$	$ \begin{array}{c} 1\\ 1\\ 5\\ 1\\ 2\\ 1\\ 0\\ 1\\ 1\\ 2\\ 0\\ 0\\ 1\\ 1\\ 2\\ 0\\ 0\\ 0\\ 0\\ 0\\ 0\\ 0\\ 0\\ 0\\ 0\\ 0\\ 0\\ 0\\$	,		$\begin{array}{c} 0 \\ 0 \\ 1 \\ 0 \\ 0 \\ 0 \\ 0 \\ 0 \\ 0 \\ 0 \\$	$\begin{array}{c} 0 & ( \\ 0 \\ 0 \\ 0 \\ 0 \\ 0 \\ 0 \\ 0 \\ 0 \\ 0 \\$		$\begin{array}{c} 0 \\ 2 \\ 2 \\ 2 \\ 2 \\ 0 \\ 2 \\ 3 \\ 2 \\ 0 \\ 3 \\ 0 \\ 2 \\ 1 \\ 0 \\ 1 \\ 0 \\ 2 \\ 1 \\ 0 \\ 1 \\ 0 \\ 2 \\ 1 \\ 0 \\ 0$
3/9 3/13 <b>201(</b> <b>Date</b> 11/11 11/14 11/16 11/18 11/21 11/26 12/1 12/29 12/31 12/21 12/29 12/31 1/7 1/12 1/14 1/19 1/26 1/28 2/4	*at PSU at BSC Tou at BSC Tou at BSC Tou at BSC Tou at BSC Tou at SC Tou at Vash. St UL Laf Rocky JMU at Rice Dela St Ariz Christi at Utah Milwaukee at South Dai at Omaha South Dako Central Mic Weber St Idaho St at Eastern Wa at Idaho North Dako North Dako Northern Cc at Sac State at Portland 3 Idaho Eastern Was	scon S         GSM           GSM         1           1         7           8         4           4         1           an 5         7           8         8           h         1           1         1           1         1           1         5           ta         8           h         1           5         ta           8         4           4         4	fin 4 0 2 2 2 2	FG           0-1           1-1           0-0           1-1           1-1           1-1           1-2           0-1           1-2           0-1           1-2           0-0           1-1           1-2           0-0           1-1           0-0           1-2           0-0           1-1           0-0           1-2           0-0           1-1           0-1           1-1           0-1	3FG 0-0 0-0 0-0 0-0 0-0 0-0 0-0 0-0 0-0 0-	$\begin{array}{c} 0 - 0 \\ 0 - 0 \\ 2 - 2 \\ 0 - 0 \\ 0 \\ - 0 \\ 0 \\ - 0 \\ 0 \\ - 0 \\ 0 \\$		$ \begin{array}{c} 1 \\ 0 \\ 1 \\ 1 \\ 0 \\ 0 \\ 0 \\ 0 \\ 0 \\ 0 \\ 0 \\ 1 \\ 0 \\ 0 \\ 0 \\ 0 \\ 0 \\ 0 \\ 0 \\ 0 \\ 0 \\ 0$	$\begin{array}{c} 2 \\ 0 \\ 0 \\ 2 \\ 0 \\ 1 \\ 2 \\ 0 \\ 0 \\ 1 \\ 1 \\ 0 \\ 0 \\ 0 \\ 1 \\ 0 \\ 0$	$\begin{array}{c} 3 \\ 0 \\ 1 \\ 3 \\ 0 \\ 2 \\ 0 \\ 0 \\ 1 \\ 0 \\ 2 \\ 1 \\ 1 \\ 0 \\ 1 \\ 0 \\ 1 \\ 1 \\ 1 \\ 1 \\ 1$	$ \begin{array}{c} 1\\1\\\\ \\ \\ \\ \\ \\ \\ \\ \\ \\ \\ \\ \\ \\ \\ \\ \\ $	,		$\begin{array}{c} 0 \\ 0 \\ 1 \\ 0 \\ 0 \\ 2 \\ 0 \\ 0 \\ 0 \\ 0 \\ 0 \\ 0 \\ 1 \\ 1 \\ 0 \\ 0$	0       (0)         0       (0)         0       (0)         0       (0)         0       (0)         0       (0)         0       (0)         0       (0)         0       (0)         1       (0)         0       (0)		$\begin{array}{c} 0 \\ 2 \\ 2 \\ 2 \\ 0 \\ 2 \\ 3 \\ 2 \\ 0 \\ 3 \\ 2 \\ 0 \\ 3 \\ 0 \\ 2 \\ 1 \\ 0 \\ 2 \\ 1 \\ 0 \\ 2 \\ 1 \\ 0 \\ 2 \\ 0 \\ 0 \\ 0 \\ 0 \\ 0 \\ 0 \\ 0 \\ 0$
3/9 3/13 <b>201(</b> <b>Date</b> 11/11 11/14 11/16 11/18 11/21 11/26 11/28 12/1 12/10 12/18 12/21 12/29 12/31 1/5 1/7 1/12 1/14 1/19 1/21 1/28 2/4 2/9	*at PSU at BSC Tou at BSC Tou at BSC Tou at BSC Tou at BSC Tou at Case at Case at Wash. St UL Laf Rocky JMU at Rice Dela St Ariz Christi at Utah Milwaukee at South Dai South Dako Central Mic Weber St Idaho St at Idaho North Dako Northern Cc at Sac State at Portland S Idaho Eastern Was at Montana	scon S         GSM           GSM         1           1         7           8         4           4         1           an 5         7           8         8           h         1           1         1           1         1           1         5           ta         8           h         1           5         ta           8         4           4         4		FG           0-1           1-1           0-0           1-1           0-1           1-1           0-1           1-1           1-2           0-1           1-2           0-2           1-1           0-2           1-1           0-0           2-2           1-1           0-0           0-0           0-0           0-1           1-1           0-1           0-1           0-1           0-1	3FG 0-0 0-0 0-0 0-0 0-0 0-0 0-0 0-0 0-0 0-	$\begin{array}{c} 0\text{-}0\\ 0\text{-}0\\ 2\text{-}2\\ 0\text{-}0\\ 0\text{-}2\\ 0\text{-}2\\ 0\text{-}0\\ 1\text{-}2\\ 0\text{-}0\\ 0\text{-}0\\$		$ \begin{array}{c} 1 \\ 0 \\ 1 \\ 1 \\ 0 \\ 0 \\ 0 \\ 0 \\ 0 \\ 0 \\ 0 \\ 0 \\ 1 \\ 0 \\ 1 \\ 0 \\ 1 \\ 0 \\ 1 \\ 0 \\ 0 \\ 0 \\ 0 \\ 0 \\ 0 \\ 0 \\ 0 \\ 0 \\ 0$	$\begin{array}{c} 2 \\ 0 \\ 0 \\ 2 \\ 0 \\ 1 \\ 2 \\ 0 \\ 0 \\ 1 \\ 1 \\ 0 \\ 0 \\ 0 \\ 1 \\ 1 \\ 0 \\ 0$	$\begin{array}{c} 3 \\ 0 \\ 1 \\ 3 \\ 0 \\ 3 \\ 2 \\ 0 \\ 0 \\ 1 \\ 0 \\ 2 \\ 1 \\ 1 \\ 0 \\ 1 \\ 1 \\ 0 \\ 1 \\ 1 \\ 0 \\ 1 \\ 0 \\ 1 \\ 0 \\ 1 \\ 0 \\ 1 \\ 0 \\ 1 \\ 0 \\ 1 \\ 0 \\ 0$	$\begin{array}{c} 1 \\ 1 \\ 1 \\ 2 \\ 1 \\ 0 \\ 1 \\ 1 \\ 2 \\ 2 \\ 0 \\ 1 \\ 1 \\ 2 \\ 2 \\ 0 \\ 0 \\ 1 \\ 1 \\ 1 \\ 1 \\ 1 \\ 1 \\ 1 \\ 1$	,		$\begin{array}{c} 0 \\ 0 \\ 1 \\ 0 \\ 0 \\ 2 \\ 0 \\ 0 \\ 0 \\ 0 \\ 0 \\ 0 \\ 1 \\ 1 \\ 0 \\ 0$	0       (0)         0       (0)         0       (0)         0       (0)         0       (0)         0       (0)         0       (0)         0       (0)         0       (0)         1       (0)         0       (0)         0       (0)         0       (0)         0       (0)         0       (0)         0       (0)		$\begin{array}{c} 0 \\ 2 \\ 2 \\ 2 \\ 2 \\ 0 \\ 3 \\ 2 \\ 0 \\ 2 \\ 0 \\ 2 \\ 1 \\ 0 \\ 4 \\ 2 \\ 0 \\ 1 \\ 1 \\ 0 \\ 2 \\ 1 \\ 1 \\ 0 \\ 2 \\ 0 \\ 0 \\ 0 \\ 0 \\ 0 \\ 0 \\ 0 \\ 0$
3/9 3/13 <b>2011(</b> <b>Date</b> 11/11 11/14 11/16 11/18 11/21 11/26 12/1 12/5 12/7 12/10 12/18 12/21 12/29	*at PSU at BSC Tou at BSC Tou at BSC Tou at BSC Tou at BSC Tou at BSC Tou at Case at UL Laf Rocky JMU at Rice Dela St Ariz Christi at Utah Milwaukee at South Dak at Omaha at Omaha at Omaha at Omaha south Dako Central Mic Central Mic Central Mic Central Mic Central Mic Central Mic Central Mic South Dako Central Mic South Dako Northeren Cc at Sac State at Montana at Montana at NAU at SUU	son S         GSM           GSM         1           7         8           9         4           1         7           an 5         7           8         k           1         1           1         1           1         1           1         1           1         5           5         ta 8           bolo         4           4         1	1in_4 4 0 2 2 2 2 2 2	FG           0-1           1-1           0-0           1-1           0-1           1-1           0-1           1-1           0-1           1-1           0-1           1-2           0-1           1-2           0-2           1-1           0-0           2-2           1-1           0-0           2-2           1-1           0-0           0-0           0-1           1-1           0-1           0-1           0-1           0-1	3FG 0-0 0-0 0-0 0-0 0-0 0-0 0-0 0-0 0-0 0-	$\begin{array}{c} 0 - 0 \\ 0 - 0 \\ 0 - 0 \\ 2 - 2 \\ 0 - 0 \\ 0 - 2 \\ 0 - 2 \\ 0 - 0 \\ 1 - 2 \\ 0 - 0 \\ 0 - 0 \\ 0 - 0 \\ 1 - 2 \\ 0 - 2 \\ 0 - 0 \\ 0 \\$		$ \begin{array}{c} 1 \\ 0 \\ 1 \\ 1 \\ 0 \\ 0 \\ 0 \\ 0 \\ 0 \\ 0 \\ 0 \\ 1 \\ 0 \\ 0 \\ 0 \\ 0 \\ 0 \\ 0 \\ 0 \\ 0 \\ 0 \\ 0$	$\begin{array}{c} 2 \\ 0 \\ 0 \\ 2 \\ 0 \\ 0 \\ 1 \\ 1 \\ 0 \\ 0 \\ 0 \\ 1 \\ 1 \\ 0 \\ 0$	$\begin{array}{c} 3 \\ 0 \\ 1 \\ 3 \\ 0 \\ 3 \\ 2 \\ 0 \\ 0 \\ 1 \\ 0 \\ 2 \\ 1 \\ 1 \\ 0 \\ 1 \\ 1 \\ 0 \\ 1 \\ 1 \\ 0 \\ 4 \\ \end{array}$	$\begin{array}{c} 1 \\ 1 \\ 5 \\ 1 \\ 2 \\ 1 \\ 0 \\ 1 \\ 1 \\ 2 \\ 2 \\ 0 \\ 0 \\ 1 \\ 1 \\ 2 \\ 2 \\ 0 \\ 0 \\ 0 \\ 1 \\ 1 \\ 2 \\ 2 \\ 0 \\ 0 \\ 1 \\ 1 \\ 2 \\ 2 \\ 0 \\ 0 \\ 0 \\ 1 \\ 1 \\ 2 \\ 2 \\ 0 \\ 0 \\ 0 \\ 1 \\ 1 \\ 2 \\ 2 \\ 0 \\ 0 \\ 0 \\ 1 \\ 1 \\ 2 \\ 2 \\ 0 \\ 0 \\ 0 \\ 0 \\ 1 \\ 1 \\ 2 \\ 2 \\ 0 \\ 0 \\ 0 \\ 0 \\ 0 \\ 1 \\ 1 \\ 2 \\ 2 \\ 0 \\ 0 \\ 0 \\ 0 \\ 0 \\ 0 \\ 0 \\ 0$	,	$\begin{array}{c} 0 \\ 0 \\ 0 \\ 0 \\ 0 \\ 0 \\ 0 \\ 0 \\ 0 \\ 0 $	$\begin{array}{c} 0 \\ 0 \\ 1 \\ 0 \\ 2 \\ 0 \\ 0 \\ 0 \\ 0 \\ 0 \\ 0 \\ 0 \\ 1 \\ 3 \\ 2 \\ 0 \\ 0 \\ 1 \\ 1 \\ 0 \\ 0 \\ 0 \\ 0 \\ 0 \\ 0$	0       (0)         0       (0)         0       (0)         0       (0)         0       (0)         0       (0)         0       (0)         0       (0)         0       (0)         1       (0)         0       (0)         0       (0)         0       (0)         0       (0)         0       (0)         0       (0)         1       (0)         1       (0)		$\begin{array}{c} 0 \\ 2 \\ 2 \\ 2 \\ 2 \\ 0 \\ 2 \\ 3 \\ 0 \\ 2 \\ 0 \\ 2 \\ 1 \\ 0 \\ 4 \\ 2 \\ 0 \\ 1 \\ 1 \\ 0 \\ 2 \\ 1 \\ 1 \\ 0 \\ 2 \\ 0 \\ 0 \\ 0 \\ 0 \\ 0 \\ 0 \\ 0 \\ 0$
3/9 3/13 <b>201(</b> <b>Date</b> 11/11 11/14 11/16 11/28 11/28 12/1 12/5 12/7 12/10 12/18 12/21 12/29 12/31 1/5 1/7 1/12 1/12 1/14 1/19 1/21 1/26 1/28 2/4 2/9 2/11	*at PSU at BSC Tou at BSC Tou at BSC Tou at BSC Tou at BSC Tou at Case at Vash. St UL Laf Rocky JMU at Rice Dela St Ariz Christi at Utah Milwaukee at South Dai Ariz Christi at Utah Milwaukee at South Dai South Dako North Dako Northern Cc at Sac State at Portland S Idaho Eastern Was at Montana at NAU	son S <u>GSM</u> 1 1 7 8 8 4 1 1 1 5 7 7 8 8 8 8 8 8 8 8 8 8 8 8 8	1in_4 4 0 2 2 2 2 2 2	FG           0-1           1-1           0-0           1-1           1-1           1-2           0-1           1-2           0-1           1-2           0-1           1-2           0-2           1-1           1-2           0-0           2-2           1-1           0-0           1-2           0-0           0-0           0-1           0-1           0-1           0-1           0-1           0-1	3FG 0-0 0-0 0-0 0-0 0-0 0-0 0-0 0-0 0-0 0-	$\begin{array}{c} 0 - 0 \\ 0 - 0 \\ - 2 - 2 \\ 0 - 0 \\ - 2 \\ 0 - 0 \\ - 2 \\ 0 - 0 \\ - 2 \\ 0 - 0 \\ 0 \\ - 0 \\ 0 \\ - 0 \\ 0 \\ - 0 \\ 0 \\$		$ \begin{array}{c} 1 \\ 0 \\ 1 \\ 1 \\ 0 \\ 0 \\ 0 \\ 0 \\ 0 \\ 0 \\ 0 \\ 1 \\ 0 \\ 1 \\ 0 \\ 1 \\ 0 \\ 1 \\ 0 \\ 1 \\ 0 \\ 1 \\ 0 \\ 0 \\ 1 \\ 0 \\ 0 \\ 0 \\ 0 \\ 0 \\ 0 \\ 0 \\ 0 \\ 0 \\ 0$	$\begin{array}{c} 2 \\ 0 \\ 0 \\ 2 \\ 0 \\ 0 \\ 1 \\ 2 \\ 0 \\ 0 \\ 0 \\ 1 \\ 1 \\ 0 \\ 0 \\ 0 \\ 0 \\ 1 \\ 0 \\ 0$	$\begin{array}{c} 3 \\ 0 \\ 1 \\ 3 \\ 0 \\ 0 \\ 3 \\ 2 \\ 0 \\ 0 \\ 1 \\ 0 \\ 2 \\ 1 \\ 1 \\ 0 \\ 1 \\ 1 \\ 0 \\ 1 \\ 0 \\ 1 \\ 0 \\ 4 \\ 0 \\ \end{array}$	$\begin{array}{c} 1 \\ 1 \\ 5 \\ 1 \\ 2 \\ 1 \\ 0 \\ 1 \\ 1 \\ 2 \\ 2 \\ 0 \\ 0 \\ 1 \\ 1 \\ 2 \\ 2 \\ 0 \\ 0 \\ 0 \\ 1 \\ 1 \\ 2 \\ 1 \\ 1 \\ 2 \\ 1 \\ 1 \\ 1 \\ 2 \\ 1 \\ 1$	,	$\begin{array}{c} 0 \\ 0 \\ 0 \\ 0 \\ 0 \\ 0 \\ 0 \\ 0 \\ 0 \\ 0 $	$\begin{array}{c} 0 \\ 0 \\ 1 \\ 0 \\ 0 \\ 2 \\ 0 \\ 0 \\ 0 \\ 0 \\ 0 \\ 0 \\ 1 \\ 3 \\ 2 \\ 0 \\ 0 \\ 0 \\ 1 \\ 0 \\ 0 \\ 0 \\ 0 \\ 0 \\ 1 \\ 1$	0       (0)         0       (0)         0       (0)         0       (0)         0       (0)         0       (0)         0       (0)         1       (0)         0       (0)         0       (0)         0       (0)         0       (0)         0       (0)         0       (0)         0       (0)         0       (0)         1       (0)         0       (0)         1       (0)		$\begin{array}{c} 0 \\ 2 \\ 2 \\ 2 \\ 2 \\ 0 \\ 3 \\ 0 \\ 2 \\ 0 \\ 3 \\ 0 \\ 2 \\ 1 \\ 0 \\ 2 \\ 1 \\ 0 \\ 2 \\ 1 \\ 1 \\ 0 \\ 2 \\ 0 \\ 0 \\ 0 \\ 0 \\ 0 \\ 0 \\ 0 \\ 0$

0-0 0-0 0-0

0-0 0-0 2-2

1-2 0-0 2-2

0-0 0-0

6

14 1-3

11

0 0 0

2 0 2

3

7

3 0 3

4

0 0 0 0

0 2 0 0

0 0 0 0

0 1 0 0

0

2

4

2018-19 Season Statistics

### **Career Statistics**

3/2

3/4

3/7

2/25 Montana

at Idaho St

at Weber St

\$vs So Utah

			Total		3-Point		F-Throw	s		Rebo	unds								Scori	ng
Season	gp-gs	min/avg	fg-fga	pct	fg-fga	pct	ft-fta	pct	off	def	tot	avg	pf	fo	ast	to	blk	stl	pts	avg
2016-17	32-0	250/7.8	16-34	.471	0-0	.000	11-21	.524	23	24	47	1.5	43	1	4	19	8	0	43	1.3
2018-19	4-4	80/20.0	11-16	.688	0-0	.000	5-10	.500	9	12	21	5.3	16	2	1	10	2	1	27	6.8
TOTAL	36-4	330/9.2	27-50	.540	0-0	.000	16-31	.516	32	36	68	1.9	59	3	5	29	10	1	70	1.9



### #32 Maximilian Schuecker

Montana State: (2019) Enters the season in line for playing time at center.

Date	Opponent	S Min	FG	3FG	FT	<u> </u>	<u>R DI</u>	Reb	PF	Α	Т	B	S	Pts
11/6	Utah St	3	0-0	0-0	0-0	0	0	0	2	0	2	0	0	0
11/9	at Indiana	4	0-0	0-0	0-1	0	1	1	2	0	0	0	0	0
	Presentat.	6	1-1	0-0	2-3	0	0	0	1	0	3	0	0	4
11/14	at CSU	Did 1	not pla	v										
11/17	at UCSB													
11/21	at Ark.	_												
11/24	at Omaha													
11/27	North Dak.	_												
12/9	vs Wash St	_												
12/18	at Denver	_												
12/29	*at SUU	_												
12/31	*at NAU	_												
1/3	*PSU	_												
1/5	*Sac St	_												
1/10	*at Idaho	_												
1/14	*UNC	_												
1/19	*at EWU	_												
1/24	*Weber	_												
1/26	*ISU	_												
2/2	*UM	_												
2/4	*at UNC	_												
2/7	*EWU	_												
2/9	*Idaho	_												
2/14	*at ISU	_												
2/16	*at Weber	_												
2/23	*at UM	_												
3/2	*NAU	_												
3/4	*SUU	_												
3/7	*at Sac	_												
3/9	*at PSU	-												
3/13	at BSC Tou	1												

### **2018-19 Season Superlatives**

Points	4	PRESENTATION (11/11/18)
Field Goals Made	1	PRESENTATION (11/11/18)
Field Goal Attempts	1	PRESENTATION (11/11/18)
Free Throws Made	2	PRESENTATION (11/11/18)
Free Throw Attempts	3	PRESENTATION (11/11/18)
Rebounds	1	at Indiana (11/09/18)
Turnovers	3	PRESENTATION (11/11/18)
Fouls	2	twice
Minutes	6	PRESENTATION (11/11/18)

	Career Statistics																			
	Total 3-Point F-Throws Rebounds																		Scori	ng
Season	gp-gs	min/avg	fg-fga	pct	fg-fga	pct	ft-fta	pct	off	def	tot	avg	pf	fo	ast	to	blk	stl	pts	avg
2019-20	3-0	13/4.3	1-1	1.000	0-0	.000	2-4	.500	0	1	1	0.3	5	0	0	5	0	0	4	1.3
TOTAL	3-0	13/4.3	1-1	1.000	0-0	.000	2-4	.500	0	1	1	0.3	5	0	0	5	0	0	4	1.3

### The Last Time MSU

Scored 100 points or more 104 vs. Southern	Utah, 12/28/17
Scored 50 points or less	
Shot 60 percent or better from the field	Idaho, 2/18/06
Shot 80 percent or better in a half 80% (2nd half) vs.	EWU, 1/12/02
Shot 25 percent or less from the field 19.7% at Kent	ucky, 11/23/14
Hit 15 three-pointers 15 vs. UM We	stern, 11/15/17
Shot 30 three-pointers	
Attempted 50 free throws	vada, 12/11/00
Made 30 free throws 35 vs Rad	dford, 12/30/00
Had 50 rebounds	
Had 30 assists 30 vs Rocky Me	ountain, 1/3/00
Had less than 5 steals	ndiana, 11/9/18
Had 15 steals 16 vs. Northern New Me	exico, 12/12/09
Had 20 turnovers or more25 at Ir	
Had 5 turnovers or less 3 vs. Walla	
Forced 35 Turnovers	Mary, 12/22/03
Forced 30 Turnovers	
Had two players with 30 points Hall (36)/H. Frey (30) at	SUU, 12/28/17
Had five players with 10 pointsvs. Portland	State, 1/11/18
Had six players with 10 pointsvs. Northern New Me	exico, 12/12/09
Had two players with 20 points Hall (36)/H. Frey (30) at	

### The Last Time an Opponent...

Scored 100 points or more	
Scored 40 points or less	
Shot 70 percent or better from the field	70.0%, Portland State, 2/28/08
Shot 60 to 69 percent from the field	60.4%, Portland State, 2/5/16
Shot 30 percent or less from the field	South Dakota, 29.8%, 12/18/14
Shot 80 percent or better in a half	80.0% by Northern Colo., 2/15/14
Hit 12 three-pointers	12 by Southern Utah, 12/28/17
Shot 30 three-pointers	36 by Central Michigan, 12/21/16
Attempted 50 free throws	54 by Louisiana, 11/14/16
Made 30 free throws	
Had 50 rebounds	53 by Kentucky, 11/23/14
Had 30 assists	
Had 10 steals	
Had five players with 10 points	5 by Portland State, 1/11/18
Had two players with 20 points Jefferies (	25)/Ely (29), Fresno State, 11/13/01

### The Last Time a Bobcat had...

40 points	Tyler Hall, 42 vs. Milwaukee, 12/5/16
30-39 pointsTyler Hall	, 36 & Harald Frey, 30 at Southern Utah, 12/28/17
5 three-pointers	Tyler Hall, 8 at Southern Utah, 12/28/17
15 rebounds	Quinton Everett, 15 at Sacramento State, 2/7/16
10 assists	Nahjee Matlock, 10 vs. NAU, 2/11/16
5 steals	Marcus Colbert, 6 vs. SD Mines, 12/6/15
5 blocks	Eric Norman, 5 vs. Northern Colorado, 2/12/15

### The Last Time an Opponent had...

40 points	
•	
5 three-pointers	
15 rebounds	
10 assists	10 by Kareem Jamar, Montana, 1/19/13
10 turnovers	11 by Slobodan Ocokoljic, Weber State, 1/15/04
5 steals	
5 blocks	6 by Karl-Anthony Towns, Kentucky, 11/23/14

### Margin of Victory/Defeat

MARGIN	1	2	3	4	5	6	7	8	9	10	11	12	13	14	15-19	20-+
RECORD	0-0	0-0	0-0	0-1	0-0	0-0	0-0	0-0	0-0	0-0	0-0	0-0	0-0	0-0	1-0	0-2

#### 1 3 4 71

MSU Record When Leading at halftime
Leading with 5 min left in reg
Held a lead during last minute/reg 1-0 Trailing throughout last minute/reg 0-3 Tied throughout last minute/reg 0-0
Shooting better than opp
Outrebounding opp
Getting more assists than TOs
Holding opp below 50% 1-2 Allowing opp to shoot 50% or better 0-1
Shooting more FTs than opp0-1 Shooting fewer FTs than opp1-2 Shooting same # FTs as opp0-0
Scoring 80 points or more1-0 Scoring fewer than 80 points0-3
MSU's bench outscores opp's

### **Miscellaneous Stats**

Double-Figure Scoring: Keljin Blevins-2, Harald Frey-2, Tyler Hall-3, Devin Kirby-1, Ladan Ricketts-2 Double-Figure Scoring off the Bench: Ladan Ricketts-2 Double-Figure Rebounding: Keljin Blevins-1 Double-Doubles (Pts/Reb): Keljin Blevins-1 (26/15) 20-Point Games: Tyler Hall-1 30-Point Games: Tyler Hall-1 MSU's Top Scorer: Keljin Blevins-2, Tyler Hall-2 MSU's Top Rebounder: Keljin Blevins-1, Devin Kirby-1, Kirby/Frey-1, Kirby/Neumann-1 MSU Assists Leader: Daniels-2, Frey-2

### Montana State 2018-19 Season Statistics

RECORD:	ALL	HOM	E AWA	YNEU	ſRAL																			
ALL GAMES	1-3	1-1	0-2	0-0																				
CONFERENCE	0-0	0-0	0-0	0-0																				
NON-CONFERENCE	1-3	1-1	0-2	0-0																				
## Player	G GS	Min	Avg	FG	FGA	Pct	3FG	FGA	Pct	FT	FTA	Pct	Off	Def	Tot	Avg	PF	FO	А	TO	Blk	Stl	Pts	Avg
03 HALL, Tyler	4 4	121	30.3	23	61	.377	13	40	.325	8	11	.727	3	12	15	3.8	12	1	9	10	3	4	67	16.8
02 BLEVINS, Keljin	4 4	110	27.5	22	43	.512	1	9	.111	9	14	.643	7	21	28	7.0	12	1	5	11	0	3	54	13.5
11 RICKETTS, Ladan	4 0	98	24.5	14	33	.424	11	27	.407	0	0	.000	5	4	9	2.3	11	1	2	6	1	0	39	9.8
05 FREY, Harald	4 4	126	31.5	13	42	.310	6	22	.273	7	9	.778	3	15	18	4.5	10	1	16	6	0	4	39	9.8
31 KIRBY, Devin	4 4	80	20.0	11	16	.688	0	0	.000	5	10	.500	9	12	21	5.3	16	2	1	10	2	1	27	6.8
21 HARUNA, Usman	4 0	41	10.3	4	5	.800	0	0	.000	5	8	.625	0	9	9	2.3	5	0	0	3	2	0	13	3.3
04 NEUMANN, Sam	4 0	60	15.0	5	12	.417	1	3	.333	0	1	.000	7	7	14	3.5	7	1	2	1	0	0	11	2.8
20 DANIELS, Russell	4 4	75	18.8	1	4	.250	1	3	.333	3	6	.500	0	3	3	0.8	7	0	10	8	1	1	6	1.5
32 SCHUECKER, Max	3 0	13	4.3	1	1	1.000	0	0	.000	2	4	.500	0	1	1	0.3	5	0	0	5	0	0	4	1.3
13 NIKKARINEN, Lass	si 4 0	50	12.5	1	7	.143	0	4	.000	3	5	.600	0	8	8	2.0	8	1	10	3	0	2	5	1.3
00 QUINLAN, Zeke	4 0	17	4.3	0	0	.000	0	0	.000	1	2	.500	0	4	4	1.0	4	0	1	3	0	0	1	0.3
12 GULIFORD, Quentir	n30	8	2.7	0	1	.000	0	0	.000	0	1	.000	0	1	1	0.3	0	0	0	0	0	0	0	0.0
TM TEAM													4	3	7	1.8	0			2			0	
Total	4			95	225	.422	33	108	.306	43	71	.606	38	100	138	34.5	97	8	56	68	9	15	266	66.5
Opponents	4			115	243	.473	27	96	.281	73	101	.723	43	108	151	37.8	81	-	55	45	13	23	330	82.5
SCORE BY PERIODS:	1st	2nd	Total		DEAL	BALL	REBO	UNDS:		0	OFF	DEF		TOTA	AL.									
Montana State	129	137	266		Monta	ina State	e			1	1	0		11										
Opponents	152	178	330		Oppor	nents				1	3	1		14										

### Montana State Big Sky Conference Statistics

## Player	G GS Min	Avg FG	FGA	Pct	3FG	FGA	Pct	FT	FTA	Pct	Off	Def	Tot	Avg	PF	FO	А	TO	Blk	Stl	Pts	Avg	
none																							

<b>All Games</b>	S		<b>Conference Games</b>	Se	ason Results			
TEAM STATISTICS	MSU	OPP	TEAM STATISTICS MSU OPP	11/6	Utah	L	71-101	2,354
SCORING	266	330	none	11/9	at Indiana	Ĺ	35-80	17,222
Points per game	66.5	82.5		11/1	Presentation	W	83-68	· · ·
Scoring margin FIELD GOALS-ATT	-16.0 95-225	- 115-243						1,268
Field goal pct	.422	.473		11/14	at Colorado State	L	77-81	2,243
3 POINT FG-ATT	33-108	27-96		11/17	at UCSB	3 pr	n MT	
3-point FG pct	.306	.281		11/21	at Arkansas	6 pm	n MT	
3-pt FG made per game	8.3	6.8		11/24	at Omaha	12 n	oon MT	
FREE THROWS-ATT	43-71	73-101		11/27	North Dakota	7 pm		
Free throw pct	.606	.723						
F-Throws made per game REBOUNDS	10.8 138	18.3 151		12/9	Washington State at Kennewick	- 1		
Rebounds per game	34.5	37.8		12/18	at Denver	7 pr	1	
Rebounding margin	-3.2	-		12/29	*at Southern Utah	2 pm	ı	
ASSISTS	56	55		12/31	*at Northern Arizona	12 n	oon	
Assists per game	14.0	13.8		1/3	*Portland State	7 pm	ı	
TURNOVERS	68	45		1/5	*Sacramento State	2 pm		
Turnovers per game	17.0	11.3		1/10	*at Idaho			
Turnover margin Assist/turnover ratio	-5.7 0.8	1.2					n MT	
STEALS	15	23		1/14	*Northern Colorado	7 pr		
Steals per game	3.8	5.8		1/19	*at Eastern Washington	3 pr	n MT	
BLOCKS	9	13		1/24	*Weber State	7 pm	ı	
Blocks per game	2.3	3.3		1/26	*Idaho State	2 pm		
ATTENDANCE	3622	19465		2/2	*Montana	7 pm		
Home games-Avg/Game	2-1811	2-9732		2/4	*at Northern Colorado	7 pm		
				2/4				
					*Eastern Washington	7 pm		
				2/9	*Idaho	2 pm	1	
				2/14	*at Idaho State	7 pr	1	
				2/16	*at Weber State	7 pm	1	
				2/23	*at Montana	7 pm	n	
				3/2	*Northern Arizona	2 pm		
				3/4	*Southern Utah	7 pm		
				3/7	*at Sacramento State	8 pm		
				3/9	*at Portland State	8 pm		

+-overtime \* - Conference game \$-BSC Tourney Mountain time

### **Bobcats at Home**

##	Player	G	GS	Min	Avg	FG	FGA	Pct	3FG	FGA	Pct	FT	FTA	Pct	Off	Def	Tot	Avg	PF	FO	А	TO	Blk	Stl	Pts	Avg
02	BLEVINS, Keljin	2	2	52	26.0	14	22	.636	1	4	.250	5	8	.625	4	13	17	8.5	6	0	5	5	0	2	34	17.0
03	HALL, Tyler	2	2	52	26.0	10	27	.370	5	16	.313	5	6	.833	3	5	8	4.0	6	0	5	4	3	1	30	15.0
11	RICKETTS, Ladan	2	0	45	22.5	8	15	.533	5	11	.455	0	0	.000	2	3	5	2.5	6	1	0	3	1	0	21	10.5
05	FREY, Harald	2	2	62	31.0	6	21	.286	3	10	.300	3	4	.750	0	7	7	3.5	3	0	7	1	0	4	18	9.0
31	KIRBY, Devin	2	2	32	16.0	7	10	.700	0	0	.000	3	5	.600	3	3	6	3.0	10	2	1	4	2	0	17	8.5
21	HARUNA, Usman	2	0	23	11.5	3	3	1.000	0	0	.000	5	8	.625	0	4	4	2.0	5	0	0	1	1	0	11	5.5
04	NEUMANN, Sam	2	0	31	15.5	4	7	.571	1	2	.500	0	1	.000	3	5	8	4.0	1	0	2	0	0	0	9	4.5
20	DANIELS, Russell	2	2	48	24.0	1	3	.333	1	2	.500	3	6	.500	0	2	2	1.0	5	0	6	3	1	0	6	3.0
32	SCHUECKER, Max	2	0	9	4.5	1	1	1.000	0	0	.000	2	3	.667	0	0	0	0.0	3	0	0	5	0	0	4	2.0
13	NIKKARINEN, Lassi	2	0	27	13.5	0	3	.000	0	2	.000	3	5	.600	0	5	5	2.5	6	1	7	1	0	2	3	1.5
00	QUINLAN, Zeke	2	0	13	6.5	0	0	.000	0	0	.000	1	2	.500	0	2	2	1.0	2	0	1	1	0	0	1	0.5
	GULIFORD, Quentin	2	0	6	3.0	0	0	.000	0	0	.000	0	0	.000	0	0	0	0.0	0	0	0	0	0	0	0	0.0
TN	/I TEAM														1	3	4	2.0	0			0			0	
	Total	2				54	112	.482	16	47	.340	30	48	.625	16	52	68	34.0	53	4	34	28	8	9	154	77.0
	Opponents	2				56	124	.452	15	45	.333	42	54	.778	24	54	78	39.0	48	-	24	24	7	5	169	84.5

### G GS Min Avg FG FGA Pct 3FG FGA Pct FT FTA Pct Off Def Tot Avg PF FO A TO Blk Stl Pts Avg

## Player	G	GS	Min	Avg	FG	FGA	Pct	3FG	FGA	Pct	FT	FTA	Pct	Off	Def	Tot	Avg	PF	FO	А	TO	Blk	Stl	Pts	Avg
03 HALL, Tyler	2	2	69	34.5	13	34	.382	8	24	.333	3	5	.600	0	7	7	3.5	6	1	4	6	0	3	37	18.5
05 FREY, Harald	2	2	64	32.0	7	21	.333	3	12	.250	4	5	.800	3	8	11	5.5	7	1	9	5	0	0	21	10.5
02 BLEVINS, Keljin	2	2	58	29.0	8	21	.381	0	5	.000	4	6	.667	3	8	11	5.5	6	1	0	6	0	1	20	10.0
11 RICKETTS, Ladan	2	0	53	26.5	6	18	.333	6	16	.375	0	0	.000	3	1	4	2.0	5	0	2	3	0	0	18	9.0
31 KIRBY, Devin	2	2	48	24.0	4	6	.667	0	0	.000	2	5	.400	6	9	15	7.5	6	0	0	6	0	1	10	5.0
13 NIKKARINEN, Lassi	2	0	23	11.5	1	4	.250	0	2	.000	0	0	.000	0	3	3	1.5	2	0	3	2	0	0	2	1.0
21 HARUNA, Usman	2	0	18	9.0	1	2	.500	0	0	.000	0	0	.000	0	5	5	2.5	0	0	0	2	1	0	2	1.0
04 NEUMANN, Sam	2	0	29	14.5	1	5	.200	0	1	.000	0	0	.000	4	2	6	3.0	6	1	0	1	0	0	2	1.0
32 SCHUECKER, Max	1	0	4	4.0	0	0	.000	0	0	.000	0	1	.000	0	1	1	1.0	2	0	0	0	0	0	0	0.0
20 DANIELS, Russell	2	2	27	13.5	0	1	.000	0	1	.000	0	0	.000	0	1	1	0.5	2	0	4	5	0	1	0	0.0
12 GULIFORD, Quentin	1	0	2	2.0	0	1	.000	0	0	.000	0	1	.000	0	1	1	1.0	0	0	0	0	0	0	0	0.0
00 QUINLAN, Zeke	2	0	4	2.0	0	0	.000	0	0	.000	0	0	.000	0	2	2	1.0	2	0	0	2	0	0	0	0.0
TM TEAM														3	0	3	1.5	0			2			0	
Total	2				41	113	.363	17	61	.279	13	23	.565	22	48	70	35.0	44	4	22	40	1	6	112	56.0
Opponents	2				59	119	.496	12	51	.235	31	47	.660	19	54	73	36.5	33	-	31	21	6	18	161	80.5

### **Bobcats at Neutral Sites**

## Player	G GS Min	Avg	FG	FGA	Pct	3FG	FGA	Pct	FT	FTA	Pct	Off	Def	Tot	Avg	PF	FO	А	TO	Blk	Stl	Pts	Avg
none																							

### **Bobcats in Games Won**

ŧ	## Player	G	GS	Min	Avg	FG	FGA	Pct	3FG	FGA	Pct	FT	FTA	Pct	Off	Def	Tot	Avg	PF	FO	А	TO	Blk	Stl	Pts	Avg
	02 BLEVINS, Keljin	1	1	29	29.0	12	15	.800	0	0	.000	2	4	.500	4	11	15	15.0	3	0	3	3	0	1	26	26.0
	03 HALL, Tyler	1	1	26	26.0	5	14	.357	2	8	.250	3	3	1.000	3	3	6	6.0	3	0	3	3	2	1	15	15.0
	11 RICKETTS, Ladan	1	0	22	22.0	5	9	.556	3	7	.429	0	0	.000	2	2	4	4.0	5	1	0	1	1	0	13	13.0
	31 KIRBY, Devin	1	1	11	11.0	5	5	1.000	0	0	.000	2	2	1.000	0	2	2	2.0	5	1	1	1	1	0	12	12.0
	04 NEUMANN, Sam	1	0	18	18.0	3	4	.750	0	1	.000	0	0	.000	2	2	4	4.0	0	0	2	0	0	0	6	6.0
	05 FREY, Harald	1	1	32	32.0	2	8	.250	1	3	.333	0	0	.000	0	4	4	4.0	0	0	3	1	0	2	5	5.0
	32 SCHUECKER, Max	1	0	6	6.0	1	1	1.000	0	0	.000	2	3	.667	0	0	0	0.0	1	0	0	3	0	0	4	4.0
1	21 HARUNA, Usman	1	0	6	6.0	1	1	1.000	0	0	.000	0	0	.000	0	1	1	1.0	1	0	0	1	0	0	2	2.0
1	20 DANIELS, Russell	1	1	26	26.0	0	1	.000	0	0	.000	0	2	.000	0	2	2	2.0	3	0	5	1	0	0	0	0.0
	13 NIKKARINEN, Lassi	1	0	12	12.0	0	1	.000	0	1	.000	0	1	.000	0	2	2	2.0	5	1	4	0	0	1	0	0.0
	12 GULIFORD, Quentin	1	0	3	3.0	0	0	.000	0	0	.000	0	0	.000	0	0	0	0.0	0	0	0	0	0	0	0	0.0
	00 QUINLAN, Zeke	1	0	9	9.0	0	0	.000	0	0	.000	0	0	.000	0	2	2	2.0	1	0	1	1	0	0	0	0.0
	TM TEAM														0	1	1	1.0	0			0			0	
	Total	1				34	59	.576	6	20	.300	9	15	.600	11	32	43	43.0	27	3	22	15	4	5	83	83.0
	Opponents	1				22	55	.400	5	21	.238	19	28	.679	8	19	27	27.0	19	-	8	12	4	0	68	68.0

### **Bobcats in Games Lost**

## DI

#1	# Player	G	GS	Mın	Avg	FG	FGA	Pct	3FG	FGA	Pct	FT	FIA	Pct	Off	Def	Tot	Avg	PF	FO	A	10	Blk	Stl	Pts	Avg
03	3 HALL, Tyler	3	3	95	31.7	18	47	.383	11	32	.344	5	8	.625	0	9	9	3.0	9	1	6	7	1	3	52	17.3
0.	5 FREY, Harald	3	3	94	31.3	11	34	.324	5	19	.263	7	9	.778	3	11	14	4.7	10	1	13	5	0	2	34	11.3
02	2 BLEVINS, Keljin	3	3	81	27.0	10	28	.357	1	9	.111	7	10	.700	3	10	13	4.3	9	1	2	8	0	2	28	9.3
11	1 RICKETTS, Ladan	3	0	76	25.3	9	24	.375	8	20	.400	0	0	.000	3	2	5	1.7	6	0	2	5	0	0	26	8.7
3	1 KIRBY, Devin	3	3	69	23.0	6	11	.545	0	0	.000	3	8	.375	9	10	19	6.3	11	1	0	9	1	1	15	5.0
2	1 HARUNA, Usman	3	0	35	11.7	3	4	.750	0	0	.000	5	8	.625	0	8	8	2.7	4	0	0	2	2	0	11	3.7
20	0 DANIELS, Russell	3	3	49	16.3	1	3	.333	1	3	.333	3	4	.750	0	1	1	0.3	4	0	5	7	1	1	6	2.0
13	3 NIKKARINEN, Lassi	3	0	38	12.7	1	6	.167	0	3	.000	3	4	.750	0	6	6	2.0	3	0	6	3	0	1	5	1.7
04	4 NEUMANN, Sam	3	0	42	14.0	2	8	.250	1	2	.500	0	1	.000	5	5	10	3.3	7	1	0	1	0	0	5	1.7
- 00	0 QUINLAN, Zeke	3	0	8	2.7	0	0	.000	0	0	.000	1	2	.500	0	2	2	0.7	3	0	0	2	0	0	1	0.3
32	2 SCHUECKER, Max	2	0	7	3.5	0	0	.000	0	0	.000	0	1	.000	0	1	1	0.5	4	0	0	2	0	0	0	0.0
12	2 GULIFORD, Quentin	2	0	5	2.5	0	1	.000	0	0	.000	0	1	.000	0	1	1	0.5	0	0	0	0	0	0	0	0.0
T	M TEAM														4	2	6	2.0	0			2			0	
	Total	3				61	166	.367	27	88	.307	34	56	.607	27	68	95	31.7	70	5	34	53	5	10	183	61.0
	Opponents	3				93	188	.495	22	75	.293	54	73	.740	35	89	124	41.3	62	-	47	33	9	23	262	87.3

## **Bobcats Game-by-Game**

Date												
Opponent	S	Attnd	FG- FGAPct	3P-3PA/Pct	FT-FTA/Pct	Off-Def/Tot	PF	AT	TO	BS	ST	Pts
11/6/18	н	2,354	20-53/.377	10-27/.370	21-33/.636	5-20/25	26	12	13	4	4	71
Utah State			34-69/.493	10-24/.417	23-26/.885	16-35/51	29	16	12	3	5	101
11/9/18	А	17,222	14-55/.255	3-26/.115	4-10/.400	13-22/35	18	8	25	0	3	35
at Indiana		,	32-57/.561	6-21/.286	10-19/.526	8-32/40	17	22	14	5	10	80
11/11/18	Н	1,268	34-59/.576	6-20/.576	9-15/.600	12-33/45	27	22	15	4	5	83
		1,200						22			5	
Presentation	•	0.040	22-56/393	5-22/.227	19-28/.679	12-33/45	27		15	4		68
11/14/18	А	2,243	27-58/.466	14-35/.400	9-13/.692	9-26/35	26	14	15	1	3	77
at Colorado Sta	ate		27-62/.435	6-30/.200	21-28/.750	11-22/33	16	9	7	1	8	81
11/17/18												
at UCSB												
11/21/18												
at Arkansas												
11/24/18			_									
at Omaha												
11/27/18												
North Dakota			_									
12/9/18												
Washington St	ate at	Kennewick										
12/18/18												
at Denver												
12/29/18												
at Southern Ut	ah											
12/31/18	an											
at Northern Aria	zona		_									
1/3/19												
Portland State												
1/5/19												
Sacramento St	tate											
1/10/19												
at Idaho												
1/14/19												
	rodo											
Northern Color	auo		_									
1/19/19												
at Eastern Was	shingto	on										
1/24/19												
Weber State			_									
1/26/19												
Idaho State												
2/2/19												
Montana												
2/4/19												
	lorodo											
at Northern Co	lorado	1	_									
2/7/19												
Eastern Washi	ngton		_									
2/9/19												
Idaho												
2/14/19												
at Idaho State												
2/16/19												
at Weber State	<u> </u>											
	,											
2/23/19												
at Montana			_									
3/2/19												
Northern Arizor	na											
3/4/19												
Southern Utah												
3/7/19			_									
at Sacramento	Stata											
	Sidle											
2/0/40												
3/9/19	nto.		_									
at Portland Sta	le											
at Portland Sta 3/13/19												
at Portland Sta		at Boise										

# Career Records

#### **Points**

1.	2,034	Larry Chanay, 1956-60
2.	1,928	Tyler Hall, 2015-
3.	1,864	Nate Holmstadt, 1995-99
4.	1,841	Tom Domako, 1984-88
5.	1,543	Jack Gillespie, 1966-69
6.	1,539	"Cat" Thompson, 1926-30
7.	1,497	Danny Sprinkle, 1995-99
8.	1,473	Craig Finberg, 1975-79
9.	1,437	Les Curry, 1948-51
10.	1,419	Kermit Young, 1962-65
11.	1,413	Frank Ward, 1927-30
12.	1,372	Marcus Colbert, 2012-
13.	1,367	Bill Salonen, 1952-56
14.	1,366	Bobby Howard, 2007-11
15.	1,357	Doug Hashley, 1978-82
16.	1,365	Boyd DeTonancour, 1944-48
17.	1,324	Ray Willis, Jr., 1984-88
18.	1,314	Kral Ferch, 1983-87
19.	1,227	Jason Erickson, 2000-04
20.		John Bryant, 1959-62
	1,214	Joe McKethen, 1949-52
	1,209	Jeff Epperly, 1981-85
	1,191	Don Rae, 1962-65
	1,151	Erik Rush, 2006-11
	1,138	Fred Ingaldson, 1952-56
	1,116	Nick Dissly, 2003-07
	1,108	Kwesi Coleman, 1991-95
28.		Pete Conway, 1999-03
29.		Tom Storm, 1964-67
30.		Ed Exum, 1934-38
31.	1,078	Johnny Mack, 1989-93
	1,064	John Lazosky, 1996-01
	1,059	Nico Harrison, 1993-96
	1,056	Bill Ogle, 1933-38
35.	1,033	
	1,016	Tryg Johnson, 1981-85
37.	1,013	Aaron Rich, 1998-02

### **Scoring Average**

- 20.6 Jack Gillespie, 1966-69 1. 19.3 Larry Chanay, 1956-60 2. 18.9 Kermit Young, 1962-65 3. 18.1 Willie Weeks, 1970-74 4 17.7 Craig Finberg, 1975-79 17.5 Bill Brickhouse, 1969-71 5. 6.
- 16.9 John Brvant, 1959-62 7.
- 16.6 Tom Storm, 1964-67 8.
- 16.2 Alonzo Stephens, 1988-90 9
- 10. 15.9 Arnold McDowell, 1978-80
- 15.9 Don Rae, 1962-65 11.
- 12. 15.7 Nate Holmstadt. 1995-99
- 13. 15.6 Tom Domako, 1985-88
- 14.
   15.4
   Cat Thompson, 1927-30

   15.
   15.3
   Carlos Taylor, 2006-08

### Field Goals

- 1. 723 Nate Holmstadt, 1995-99
- 707 Tom Domako, 1984-88 2.
- 669 Larry Chanay, 1957-60 3.
- 4. 639 Tyler Hall, 2015-
- 605 Jack Gillespie, 1966-69 5.
- 603 Les Curry, 1948-51 6.
- 543 Craig Finberg, 1975-79 7.
- 541 Doug Hashley, 1978-82 8.
- 9. 529 Danny Sprinkle, 1995-99 10. 518 Kermit Young, 1962-65
- 10. 518 Boyd DeTonancour, 1944-48

### **Field Goal Attempts**

- 1467 Tom Domako, 1984-88 1. 2
- 1435 Larry Chanay, 1957-60 3.
- 1435 Tyler Hall, 2015-1349 Jack Gillespie, 1966-69 4
- 1330 Nate Holmstadt, 1995-99 5.
- 1176 Bobby Howard, 2008-6.
- 1172 Jeff Epperly, 1981-85 7
- 8. 1169 Kermit Young, 1962-65
- 1130 Craig Finberg, 1975-79 9
- 10. 1118 Danny Sprinkle, 1995-99

### Field Goal Percentage

(min. 150 att.)										
.671	Quadre Lollis, 1994-96									
.665	Greg Powell, 1989-91									
.655	Allen Lightfoot, 1989-91									
.619	Al Beye, 2004-06									
.611	Nico Harrison, 1993-96									
.609	Kenny Plummer, 2000-02									
.586	Doug Hashley, 1978-82									
.572	Scott Pieper, 1985-89									
.556	Tryg Johnson, 1981-85									
.544	Clamon Jacobs, 1985-88									
	.671 .665 .655 .619 .611 .609 .586 .572 .556									

### **Three-Point Field Goals**

1.	328	Tyler Hall, 2015-
2.	263	Danny Sprinkle, 1995-99
3.	195	Casey Durham, 2004-08
4.	188	Pete Conway, 1999-03
5.	176	Marcus Colbert, 2012-
6.	176	Scott Hatler, 1992-96
7.	170	Danny Piepoli, 2006-
8.	160	Bobby Howard, 2007-
9.	157	Jason Erickson, 2000-04
10.	154	Tom Domako, 1984-88

### **Three-Point Attempts**

1.	809	Tyler Hall, 2015-
2.	628	Danny Sprinkle, 1995-99
3.	546	Casey Durham, 2004-08
4.	516	Bobby Howard, 2007-
5.	460	Marcus Colbert, 2012-
6.	451	Danny Piepoli, 2006-
7.	446	Scott Hatler, 1992-96
8.	440	Nick Dissly, 2003-07
9.	434	Pete Conway, 1999-03
10.	389	Alonzo Stephens, 1988-90

### **Three-Point Percentage**

1.	.467	Ray	Willis,	1984-88

			· · · · · · · · · · · · · · · · · · ·	
2.	.451	Kral	Ferch,	1983-87

- 3. .434 Jason Erickson, 2000-04
- 4. 433 Pete Conway, 1999-03
   423 Dan Dullivan, 1994-98
   419 Danny Sprinkle, 1995-99
- 7.
   .412
   Dexter Griffen, 1988-89

   8.
   .409
   Justin Brown, 1998-01

   9.
   .405
   Tom Domako, 1984-88

- 10. .405 Brian Elve, 1988-90

### Career Free Throws Made

- 1. 696 Larry Chanay, 1956-60
- 2. 387 Craig Finberg, 1975-79
- 3. 386 Nate Holmstadt, 1995-99
- 383 Kermit Young, 1962-65 4.
- 5. 362 Joe McKethen, 1949-52
- 6. 357 Bill Salonen, 1952-56
- 7. 335 Kral Ferch, 1983-87
   8. 333 Jack Gillespie, 1966-69
- 9. 329 Boyd DeTonancour, 1944-48 10. 322 Tyler Hall, 2015-

### Eroo Throw Attompts

Free Throw Attempts			
1.	947	Larry Chanay, 1956-60	
2.	526	Kermit Young, 1962-65	
3.	512	Nate Holmstadt, 1995-99	
4.	501	Joe McKethen, 1949-52	
5.	495	Holgrim Hollo, 1951-54	
6.	479	Jack Gillespie, 1966-69	
7.	465	Craig Finberg, 1975-79	
8.	455	Erik Rush, 2006-	
9.	421	Kral Ferch, 1983-87	
10.	418	Doug Hashley, 1978-82	

### **Free Throw Percentage**

(min. 200 att.)		
1.	.850	Danny Sprinkle, 1995-99
2.	.842	Jason Erickson, 2000-04
3.	.832	Craig Finberg, 1975-79
4.	.816	Mick Durham, 1975-80
5.	.800	Alonzo Stephens, 1988-90
6.	.797	Pete Conway, 1999-03
7.	.796	Kral Ferch, 1983-87
8.	.784	Tom Domako, 1984-88
9.	.781	Paul Kinne, 1974-76
10.	.776	Tony Hampton, 1983-86

### Rebounds

1.	1,011	Jack Gillespie, 1966-69
2.	890	Doug Hashley, 1978-82
3.	785	Nate Holmstadt, 1995-99
4.	752	Kermit Young, 1962-65
5.	711	Dwayne Michaels, 1991-95
6.	709	John Bryant, 1959-62
7.	704	Larry Chanay, 1956-60
8.	679	Mark Beckwith, 1970-73
9.	668	Tryg Johnson, 1981-85
10.	660	Mike Fellows, 1985-89

#### Steals

- 162 Jason Erickson, 2000-04 1.
- 2. 159 Ray Willis, Jr., 1984-88
- 155 Kwesi Coleman, 1991-95 3.
- 4. 145 Casey Durham, 2004-08
- Chris Conway, 1986-88 5. 137
- 132 Jeff Epperly, 1981-85 6.
- 126 Aaron Rich, 1998-02 7.
- 121 Nico Harrison, 1993-96 8.
- 9. 120 Tom Domako, 1984-88 10. 119 Johnny Perkins, 1990-92

### Assists

- 1. 608 Scott Hatler, 1992-96
- 453 Marcus Colbert, 2012-2.
- 3. 428 Craig Finberg, 1975-79
- 2. 382 Tony Hampton, 1983-86 362 Mick Durham, 1975-80
- 5. 350 Jeff Epperly, 1981-85
- 6. 7. 345 Tom Domako, 1984-88
- 337 Casey Durham, 2004-08
- 8. 8. 303 Chris Conway, 1986-88
- 10. 302 Johnny Perkins, 1990-92

### **Blocked Shots**

- 1. 149 Dwayne Michaels, 1991-95
- 2. 113 Tryg Johnson, 1981-85
- 3. 105 Al Beye, 2004-06
- 4. 96 Bill Krieger, 1979-81
- 4. 96 Bill Kildgel, 1979-81
   5. 93 Divaldo Mbunga, 2007-09
   6. 83 Nate Holmstadt, 1995-99
   7. 76 Eric Norman, 2012-15
   8. 74 Mike Fellows, 1984-88
   9. 63 Aaron Rich, 1998-02
   10. 61 Adrian Zamora, 2006-08

Fouls

311

Games Played

124

1.

2.

3.

4.

5.

6.

7.

8.

9

1.

2.

3.

4.

4.

4

10.

366 Aaron Rich, 1999-02 357 Mike Fellows, 1986-89

346 Tryg Johnson, 1982-85

341 Ray Johnson, 1949-51

Jeff Epperly, 1982-85 310 Dwavne Michaels, 1992-95

336 Bill Peden, 1947-50

309 Kral Ferch, 1983-87

301 Marcus Colbert, 2012-

288 Doug Hashley, 1979-82

Zach Green, 2014-

Zach Green, 2014 Marcus Colbert, 2012 Bill Salonen, 1952-56
 Holmstadt, 95-99;
 Erik Rush, 2007-11
 Erik Rush, 2007-11

119 Bobby Howard, 07-11

# **Single Season Records**

### **Points**

1.	739	Tyler Hall, 2017
2.	667	Tom Domako, 1988
3.	629	Cat Thompson, 1928
4.	602	Nate Holmstadt, 1999
5.	597	Cat Thompson, 1929
6.	592	Larry Chanay, 1960
7.	589	Tom Domako, 1987
8.	579	Craig Finberg, 1978
9	578	Tyler Hall, 2016
10.	571	Frank Ward, 1929
11.	544	Tyler Hall, 2018
<b>11.</b> 11.	<b>544</b> 544	<i>Tyler Hall, 2018</i> Carlos Taylor, 2008
11.	544	Carlos Taylor, 2008
11. 13.	544 538	Carlos Taylor, 2008 Quadre Lollis, 1996
11. 13. 14.	544 538 537	Carlos Taylor, 2008 Quadre Lollis, 1996 Les Curry, 1950
11. 13. 14. 15.	544 538 537 533	Carlos Taylor, 2008 Quadre Lollis, 1996 Les Curry, 1950 Alonzo Stephens, 1989
11. 13. 14. 15. 16.	544 538 537 533 531	Carlos Taylor, 2008 Quadre Lollis, 1996 Les Curry, 1950 Alonzo Stephens, 1989 Jack Gillespie, 1969
11. 13. 14. 15. 16. 17.	544 538 537 533 531 529	Carlos Taylor, 2008 Quadre Lollis, 1996 Les Curry, 1950 Alonzo Stephens, 1989 Jack Gillespie, 1969 Nate Holmstadt, 1997
11. 13. 14. 15. 16. 17. 18.	544 538 537 533 531 529 529	Carlos Taylor, 2008 Quadre Lollis, 1996 Les Curry, 1950 Alonzo Stephens, 1989 Jack Gillespie, 1969 Nate Holmstadt, 1997 Les Curry, 1951

### Scoring Average

oconing Average			
23.7	Larry Chanay, 1960		
23.6	Tom Storm, 1966		
23.1	Tyler Hall, 2017		
22.2	Craig Finberg, 1978		
22.2	Tom Domako, 1988		
21.2	Kermit Young, 1965		
21.2	Jack Gillespie, 1969		
21.0	Jack Gillespie, 1968		
20.9	Larry Chanay, 1959		
20.8	Nate Holmstadt, 1999		
Field Goals			
274	Cat Thompson, 1928		
	23.7 23.6 <b>23.1</b> 22.2 21.2 21.2 21.2 21.0 20.9 20.8		

- 262 Cat Thompson, 1929 2
- 3. 252 Frank Ward, 1929
- 247 Tom Domako, 1988 4
- 5. 240 Tyler Hall, 2017 6. 237 Nate Holmstadt, 1999
- 229 Les Curry, 1950 7.
- 8. 226 Tom Domako, 1987
- 217 Johnny Maclin, 1982 9.
- 10. 216 Les Curry, 1951

### **Field Goal Attempts**

- 509 Tom Domako, 1988 1.
- 504 Tyler Hall, 2017 2. 491 Jerry Gleason, 1953 3.
- 466 Jack Gillespie, 1968 4.
- 5. 464 Tom Storm, 1967
- 457 Tom Domako, 1987 6.
- 7. 448 Jack Gillespie, 1969
- 445 Marcus Colbert, 2016 8.
- 444 Don Rae, 1964 9.
- 10. 443 Craig Finberg, 1978

### Field Goal Percentage

- .704 Greg Powell, 1990 1. .675 Quadre Lollis, 1996 2.
- 3. .663 Quadre Lollis, 1995
- 4. .663 Allen Lightfoot, 1991
- 5. .655 Kenny Plummer, 2001
- .640 Allen Lightfoot, 1990 6.
- .636 Al Beye, 2005 7.
- .629 Greg Powell, 1991 8.
- .624 Nico Harrison, 1994 9 10. .619 Rod Smith, 1979

### Three-Point Field Goals

Inr	ee-r	oint Field Goals
1.	120	Tyler Hall, 2017
2.	99	Tyler Hall, 2018
3.	96	Tyler Hall, 2016
4.	88	Danny Sprinkle, 1999
5.	82	Alonzo Stephens, 1989
6.	70	Harald Frey, 2017
7.	69	Pete Conway, 2003
8.	68	Willard Dean, 1992
9.	66	Branden Miller, 2005
9.	66	Alonzo Stephens, 1990
10.	65	Ja'Ron Jefferson, 2006
Thr	ee-F	Point Attempts
1.	280	Tyler Hall, 2017
2.	261	Tyler Hall, 2018
3.	223	Tyler Hall, 2016
4.	208	Alonzo Stephens, 1989
5.	207	Danny Sprinkle, 1999
5.	207	Branden Miller, 2005
7.	181	Alonzo Stephens, 1990
8.	177	Danny Sprinkle, 1998
9.	173	Willard Dean, 1992
10.	172	Harald Frey, 2017

### **Three-Point Percentage**

1.	.489	Pete Conway, 2000
2.	.488	Danny Sprinkle, 1997
3.	.464	Jason Erickson, 2004
4.	.462	Justin Brown, 2001
5.	.459	Chris Conway, 1988
6.	.449	Jeff Riggs, 1998-2000
7.	.447	Glenn Allen, 1993
8.	.446	Johnny Perkins, 1991
9.	.439	Danny Piepoli, 2011
10.	.437	Danny Sprinkle, 1996
10.	.437	John Lazosky, 1999
Fre	e Th	rows

1.	246	Larry Chanay, 1960
2.	165	Larry Chanay, 1959
3.	153	Craig Finberg, 1978
4.	151	Larry Chanay, 1957
5.	143	Joe Mckethen, 1951
6.	142	Kermit Young, 1964
7.	139	Tyler Hall, 2017
7.	139	Kral Ferch, 1986
9.	134	Larry Chanay, 1958
10.	132	Kermit Young, 1965
10.	132	Joe McKethen, 1950

### **Free Throw Attempts**

1. 2. 3. 4. 5.	329 224 218 205 197	Larry Chanay, 1960 Holgrim Hollo, 1953 Larry Chanay, 1959 Chuck Mitchell, 1952 Joe McKethen, 1950		
6.	191	Larry Chanay, 1958		
7.	189	Kermit Young, 1964		
7.	189	Jack Gillespie, 1969		
9.	187	Joe McKethen, 1951		
10.	185	Kermit Young, 1965		
10.	185	Art Menefee, 1993		
Fre	Free Throw Percentage			
1.	.907	Tyler Hall, 2018		
1.	.902	R. J. Belton, 1993		
2.	.895	Danny Sprinkle, 1999		
3.	.890	Danny Sprinkle, 1998		
4.	.875	Mick Durham, 1980		
5.	`.867	Tvler Hall. 2016		

### an, zu

- 5. .867 Justin Brown, 1999
- 7. .863 Pete Conway, 2003
- .854 Jason Erickson, 2004 8.
- 9. .853 Jason Erickson, 2002
  - .849 Craig Finberg, 1977

### Pohounds

Reb	oour	nds
1. 2.	383 344	Jack Gillespie, 1969 Jack Gillespie, 1968
3. 4.	340	Quadre Lollis, 1996 Doug Hashley, 1982
5.	313 309	Ted Carter, 1955
6. 7.	291 284	Mark Beckwith, 1973 Jack Gillespie, 1967
8. 8.	272 272	Larry Chanay, 1958 Bill Salonen, 1955
0. 10.	268	Damon Ollie, 1998
Ass	sists	
1. 2.	194 177	Chris Conway, 1988 Scott Hatler, 1996
3. 4.	167 159	Scott Hatler, 1996 Scott Hatler, 1993 Johnny Perkins, 1992
5.	158	Marcus Colbert, 2016
6. 7.	157 156	Tony Hampton, 1986 Scott Hatler, 1995
8. 9.	150 148	Shann Ferch, 1987 Craig Finberg, 1979
9.	148	Jeff Riggs, 2000
Ste		
1. 2.	94 76	Chris Conway, 1988 Ray Willis, Jr., 1988
3. 4.	67 64	Johnny Perkins, 1991 Jason Erickson, 2004
5.	59	Will Bynum, 2009
6. 6.	55 55	Kwesi Coleman, 1995 Johnny Maclin, 1982
8. 9.	54 53	Tom Domako, 1988 Nico Harrison, 1995
10.	52	Johnny Perkins, 1992
		d Shots
1. 2.	62 60	Al Beye, 2006 Dwayne Michaels, 1995
3. 4.	57 50	Divaldo Mbunga, 2009 Eric Norman, 2014-15
5. 6.	49 47	Bill Krieger, 1981 Bill Krieger, 1980
7.	43	Al Beye, 2005
8. 8.	42 42	Tom Duffy, 2001 Dwayne Michaels, 1994
10. 10.	40 40	Art Menefee, 1992 Mike Fellows, 1989
Fοι	ıls	
1.	140	Ray Johnson, 1951 Chuck Mitchell, 1952
2. 3.	123 119	Kral Ferch, 1986
4. 5.	115 113	Bill Peden, 1950 Aaron Rich, 2000
6. 7.	109 108	Mike Fellows, 1988 Zach Green, 2017
8. 9.	106 104	Jerry Gleason, 1953 Joe McKethen, 1951
10.	102	Danny Robison, 2016
10. 10.	102 102	Holgrim Hollo, 1953 Ray Johnson, 1949
10.	102	Aaron Rich, 2001
<b>Gai</b>	mes 38	Played Cat Thompson, 1928
2.	37	Max Worthington, 1928
2. 2.	37	Frank Ward, 1928 Frank Ward, 1929
	37	
2. 2.	37 37 37	Olin Ward, 1928 Olin Ward, 1929
2. 2. 2.	37 37 37	Olin Ward, 1929 Cat Thompson, 1929
2. 2. 2. 8. 8.	37 37 37 36 36	Olin Ward, 1929 Cat Thompson, 1929 Les Curry, 1951 Joe McKethen, 1951
2. 2. 2. 8.	37 37 37 36	Olin Ward, 1929 Cat Thompson, 1929 Les Curry, 1951

36 Bob Miller, 1952 8. 36 Chuck Mitchell, 1952

# Single Game Records

Since 1983-84 season Points 1. 44 Tom Storm vs. Port. St., 1966-67 42 Tyler Hall vs. Milwaukee, 12/5/16 2. 2. 42 Greg Harris vs. Port. St., 1967-68 4. 41 Don Rae vs. Montana, 1963-64 5. 40 Kirk Rocheleau vs. Gonzaga, 1/11/74 40 Jack Gillespie vs. Montana, 1967-68 5. 40 Larry Chanay vs. Whitworth, 1958-59 5. 5. 40 Orland Ward vs. Livingston Railway, 1928-29 39 Tom Domako vs. Weber State, 2/12/87 9 10. 38 Bill Brickhouse vs. Idaho State, 2/20/71 10. 38 Willie Weeks vs. Idaho State, 2/20/71 10. 38 Boyd DeTonancour vs. Carroll, 1944-45 13. 37 Tyler Hall vs. Montana, 2/25/17 13. 37 Danny Sprinkle vs. Sac State, 2/27/99 13. 37 Danny Sprinkle vs. Northridge, 2/4/99 13. 37 Tom Domake vs. Weber State, 2/20/88 13. 37 Larry Chanay vs. Wash. St, 1959-60 18. 36 Tyler Hall vs. So. Utah, 12/28/17 18. 36 Tyler Hall vs. So .Utah, 12/31/15 18. 36 Jack Gillespie vs. Texas, 1965-66 18. 36 Larry Chanay vs. Xavier, 1958-59 22. 35 Marcus Colbert vs. Omaha, 12/6/15 22. 35 Alonzo Stephens vs. Nevada, 1/19/89 22. 35 Jack Gillespie vs. Montana, 1968 22. 35 Don Rae vs. Seattle, 1964-65 22. 35 John Bryant vs. Tenn. St, 1961-62 22. 34 Carlos Taylor vs. Sac St, 1/10/08 28. 34 Carlos Taylor vs. Montana, 1/5/08 28. 34 Johnny Perkins vs. Idaho St. 2/4/92 30. 33 Tyler Hall vs. Southern Utah, 3/7/17 30. 33 Tyler Hall at Eastern Wash., 1/5/17 30. 33 Tom Domako vs. Idaho, 3/5/88 30 33 Larry Chanay vs. Regis, 1959-60 30. 33 Tyler Hall at Idaho, 1/7/17 35. 32 Tyler Hall vs. SE Missouri, 11/23/17 35. 32 Tyler Hall vs. UM Western, 11/15/17 35. 32 Tyler Hall at South Dakota, 12/18/16 35. 32 Tyler Hall at Washington St., 11/11/16 35. 32 Michael Dison vs. UT Arlington, 11/28/14 35. 32 Nate Holmstadt vs. CSN, 2/7/98 35. 32 Danny Sprinkle vs. ISU, 1/31/98 35. 32 Nate Holmstadt vs. Rocky Mtn, 12/5/96 35. 32 A. Stephens vs. No. III., 12/3/88 35. 32 Larry Chanay vs. Oregon, 1958-59 44. 31 Carlos Taylor vs. Portland St, 2/2/08 44. 31 Quadre Lollis vs. Weber St, 2/10/96 44. 31 Tom Domako vs. BYU, 11/27/87 47. 30 Harald Frey vs. So. Utah, 12/28/17 47. 30 Tyler Hall at CSU, 11/14/2018 47. 30 Tyler Hall vs. Montana, 2/20/16 45. 30 Flavien Davis vs. Montana, 3/2/13 45. 30 Carlos Taylor vs. Pepperdine, 12/1/07 45. 30 Calvin Ento vs. Montana, 2/21/04 45. 30 Jason Erickson vs. CSU, 1/5/04 45. 30 Danny Sprinkle vs. MVSU, 12/29/97 45. 30 Danny Sprinkle vs. Weber St, 3/9/96 45. 30 Kral Ferch vs. Weber State, 2/14/86

### Field Goals

- 1. 18 Bill Brickhouse vs. Idaho State, 2/20/71
- 2. 17 Tom Storm vs. PSU, 1966-67
- 3. 16 Nate Holmstadt vs. Carroll, 12/5/98
- 4. 15 Nate Holmstadt vs. Port. St., 2/21/98
- 15 Nate Holmstadt vs. CSN, 2/7/98 4
- 4. 15 Tom Domako vs. Weber, 2/20/88
- 15 Tom Domako vs. Nevada, 2/13/88 4.
- 4. 15 Tom Domako vs. Weber, 2/12/87
- 4. 15 Kral Ferch vs. Weber, 2/14/86
- 10. 14 by 8 players

### Field Goal Attempts

- 36 Tom Storm vs. PSU, 1966-67 1.
- 28 Tom Domako vs. Weber St, 2/20/88 2.
- 3. 27 Tyler Hall vs. SUU, 3/7/17
- 4. 26 Bobby Howard vs. Sac St. 2/13/11
- 5. 26 Tom Domako vs. Nevada, 2/13/88
- 6. 24 A. Stephens vs. Nevada, 1/19/89
- 6. 24 Tom Domako vs. Montana, 3/10/88 24
- 6. Tom Domako vs. Evansville, 12/1/86 24
- Tom Domako vs. E. Montana, 12/13/86 6. 24 Harry Heineken vs. Boise St, 2/21/81 6.
- 6. 24 John Maclin vs. Nevada, 1/30/82

- Field Goal Percentage (min. 8 att)
- 1. 13-13 Calvin Ento vs. Dickinson. 12/10/02
- 1. 13-13 Doug Hashley vs. Idaho St, 2/5/82
- 1. 9-9 Doug Hashley vs. Nevada, 2/5/81

#### **Three-Point Field Goals**

- 1. 9 Danny Sprinkle vs. Sac State, 2/4/91
- 2. 8 Tom Domako vs. BYU, 11/27/87
- 2. 8 Tyler Hall vs. So. Utah, 12/28/17
- 2. 8 Tyler Hall vs. SE Missouri, 11/23/17
- 2. 8 Tyler Hall vs. Northern Ariz., 2/11/16
- Tyler Hall vs. UM Western 11/15/17 6. 7
- 6. 7 Tyler Hall vs. Southern Utah, 3/7/17
- 6 7 Michael Dison vs. UT Arlington, 11/28/14
- 6. 7 Stephan Holm vs. UT Arlington, 11/28/14
- 7 Pete Conway vs. S. Carolina St, 12/29/02 6.
- 6. 7 Danny Sprinkle vs. Weber, 3/9/96 7 Willard Dean vs. St. Louis, 12/14/91 6.
- 6. 7 Alonzo Stephens vs. Nevada, 1/19/89
- 6. 7 Alonzo Stephens vs. La Tech, 12/10/88
- 6. 7 Alonzo Stephens vs. Pepperdine, 11/28/88
- 6. 7 Tom Domako vs. Montana, 3/1/86

#### **Three-Point Attempts**

- 1. 18 Tyler Hall vs. Southern Utah, 3/7/17
- Tom Domako vs. BYU, 11/27/87 2. 16
- 3 15 Tyler Hall vs. SE Missouri, 11/23/17 3.
  - 15 Danny Sprinkle vs. Sac St, 2/4/99
- Tyler Hall vs. So. Utah, 12/28/17 5 14
- 13 Tyler Hall vs. Omaha, 12/21/17 6.
- 6. 13 Johnny Mack vs. Boise St, 2/29/92
- 13 A. Stephens vs. Montana, 2/3/90 6. 9.
  - 12 Tyler Hall vs. Milwaukee, 12/5/16 12
- 9. Stephan Holm vs. UT Arlington, 11/28/14
- 9 12 Pete Conway vs. SC St, 12/29/00
- 12 Branden Miller vs. Wyoming, 12/4/04 9.
- 9. 12 Eric Talley vs. Boise St, 2/26/94
- 9. 12 A. Stephens vs. Idaho St, 1/26/89

### Three-Point Percentage (min. 5 att)

- 1. 1.000 Justin Brown vs. Oklahoma, 1999-00
- 1.000 Sam Neumann vs. NAU, 2/11/16 1.
- 2. .875 Michael Dison vs. UT Arlington, 11/28/14

### **Free Throws**

- 20 Larry Chanay vs. Oregon, 1959-60 1
- 2. 15 Mick Durham vs. Nevada, 1979-80
- Ja'Ron Jefferson vs. EWU, 3. 13
- 3. 13 Tony Hampton vs. Loyola M't, 1/3/86
- Jamie Stewart vs. SJSU, 12/1/12 4. 12
- 4 12 Will Bynum vs. Montana, 2/27/10 4. Nick Dissly vs. Great Falls, 12/18/06 12
- 4. 12 Mike Fellows vs. La Tech, 12/10/88
- 4. 12 Chris Brazier vs. Weber St, 2/23/84
- 9 11 Carlos taylor vs Sac State, 1/10/08
- 9. 11 Nick Dissly vs. CSU, 1/5/04
- Bo Segeberg vs. Jacksonville, 12/7/02 9. 11
- Quadre Lollis vs. Idaho, 2/29/96 9. 11
- 11 Quadre Lollis vs. EWU, 3/2/96 9.
- Harald Frey vs. Omaha, 11/10/17 9. 11

#### Free Throw Attempts

- 1. 27 Larry Chanay vs. Oregon, 1959-60
- 17 Will Bynum vs. Montana, 2/27/10 2. 2.
- Mike Fellows vs. La Tech, 12/10/88 17
- 2. Mick Durham vs. Nevada, 1979-80 17
- 5. 15 Tony Hampton vs. Loyola M't, 1/3/86 Will Bynum vs PSU, 2/1/09 6. 14
- 6. 14
  - Nick Dissly vs. CSU, 1/5/04
- 14 Nate Holmstadt vs. Weber St, 2/14/97 6.
- Chris Brazier vs. Weber St, 2/27/84 14 6.
- 10.13 Jamie Stewart vs. SJSU, 12/1/12 10.13
  - Xavier Blount vs. UCR, 12/11/11
- 10. 13 Shawn Reid vs UNC, 2/10/11 10. 13 Nick Dissly vs. Great Falls, 12/18/06
- 10. 13 Ted Morris vs. UCSB, 11/13/06
- 10. 13 Al Beye vs Sac State, 2/27/06
- 10. 13 Marvin Moss vs Denver, 12/22/05
- 10. 13 Casey Reynolds vs. Montana, 1/25/03

### Free Throw Percentage

1.

2.

3. 21

4. 18

4.

6. 17

6. 17

6. 17

9.

9.

9 16

9 16

9 16

9.

1. 16

3. 15

4. 13

4. 13

6. 12

6.

6. 12

6. 12

6. 12

6. 12

6.

2.

2. 7

2. 7

2. 7

2. 7

2. 7

8.

18

16

16

Assists

12

Steals

7

6

1. 7

7

6

6

1. 7

1.

4. 6

4.

4.

4. 6

4 6 17 players

**Blocked Shots** 

1. 8

(min. 10 attempts)

Rebounds

- 1. 11-11 Harald Frey vs. Omaha, 11/10/17
- 10-10 Danny Sprinkle vs. ISU. 1/31/98 1 1. 10-10 Nate Holmstadt vs. Ohio, 12/6/97

1. 10-10 A. Stephens vs. McNeese St, 12/9/89

10-10 Tom Domako vs. Alabama, 12/19/87

1. 24 Doug Hashley vs. Nevada, 2/26/82

23 Jack Gillespie vs. Idaho, 1968

16 Quadre Lollis vs. ISU, 2/24/96

Doug Hashley vs. Nevada, 1/30/82

Quadre Lollis vs. Weber St, 2/10/96

Art Menefee vs. EWU. 2/15/92

Quadre Lollis vs. SUU, 12/16/95

Quadre Lollis vs. Idaho, 2/29/96

Tom Domako vs. Indiana, 11/29/86

Quadre Lollis vs. Weber St, 1/12/96

Doug Hashley vs. Nevada, 1/10/81

1. 16 Craig Finberg vs. St. Joe's, 12/21/77

Tryg Johnson vs. UW-Superior, 11/26/83

Doug Hashley vs. St Cloud St, 11/28/80

Doug Hashley vs. No. Iowa, 12/20/80

Paul Kinne vs. Portland St., 1976-77

Scott Hatler vs. Texas Tech, 12/27/92

Tony Hampton vs. Montana, 3/1/86

Scott Hatler vs. Weber St, 2/10/96

Mike Elliott vs. Chadron St., 1/4/95

Scott Hatler vs. Weber St., 3/11/93

Scott McDonald vs. C. Mich., 12/29/73

Chris Conway vs. La Tech. 12/3/87

Will Bynum vs. Portland St., 2/1/09

Kwesi Coleman vs. S. Utah, 12/21/91

Alonzo Stephens vs. NAU, 1989-90

Divaldo Mbunga vs. Sac State, 1/8/09

Divaldo Mbunga vs. CSF, 12/22/08

Dewey Michaels vs. Weber, 2/11/95

Eric Norman vs. UT Arlington, 11/28/14

Adrian Zamora vs. Portland St, 2/3/07

Eric Norman vs. Montana, 1/17/15

Al Beye vs. Portland St., 2/23/06

Al Beye vs. Idaho St., 1/7/05

Antonio Biglow vs. NAU, 3/7/13

Antonio Biglow vs. NAU. 3/7/13

Will Bynum vs. PSU, 2/1/09

Brian Elve vs. S. Utah, 3/3/90

12 Brian Elve vs. SUU, 3/3/90

Chris Conway vs. NAU, 2/11/88

Johnny Perkins vs. NAU, 3/5/92

10-10 Nico Harrison vs. Montana, 2/5/94

# Single Game Team Records

### **Points**

- 1. 123 Chadron State, 1/4/94
- 1. 123 Rocky Mountain, 11/28/90
- 3. 121 Alcorn State, 12/22/95
- 3. 121 Cal Poly Pomona, 12/27/86
- 5. 116 Livingston Railway, 1929-30
- 6. 114 at Weber State, 2/14/86
- 7. 113 Nevada, 1/10/87
- 7. 113 Wisconsin-Superior, 11/26/83
   9. 112 Western State, 12/28/89
- 9. 112 Western State, 12/28/8 10. 111 St. Joseph's, 12/21/75
- 10. 111 at NAU, 2/27/75
- 10. 111 Northern New Mexico, 11/13/11

### **Field Goals**

1. 59 Alcorn State, 1995-96

### **Field Goal Attempts**

1. 98 Portland, 1966-67

### **Field Goal Percentage**

1. .678 Weber State, 1985-86 (40-59)

### **Three-Point Field Goals**

- 1. 25 Northern Arizona, 2/11/16
- 2. 18 Southern Utah, 3/7/17
- 2. 18 Delaware State, 11/26/16
- 18 UT Arlington, 11/28/14
   18 SD Mines, 12/3/14
- 18 SD Mines, 12/3/14
   16 at Omaha, 12/10/16
- 7. 15 UM Western 11/15/17
- 7. 15 Omaha, 12/6/15
- 7. 15 Great Falls, 2006-07

### **Three-Point Attempts**

- 1. 49 Southern Utah, 3/7/17
- 2. 43 Northern Arizona, 2/11/16
- 3. 41 at Omaha, 12/10/16
- 4. 35 Delaware State, 11/26/16
- 4. 35 Central Michigan, 12/21/16
- 4. 35 Sacramento State, 1998-99

### **Three-Point Percentage**

1. .753 North Texas, 1988-89 (11-15) (min. 5 attempts)

### **Free Throws**

1. 36 Montana, 1979-80

### **Free Throw Attempts**

1. 56 Nevada, 2000-01

### **Free Throw Percentage**

1. 1.000 Wyoming, 1999-00 (25-25) (min. 10 attempts)

### Rebounds

- 1. 68 at Idaho State, 1/26/89
- 2. 62 Wisconsin-Superior, 11/26/83
- 3. 58 at TCU, 1/7/96
- 4. 57 Mississippi Valley St, 12/29/97
- 5. 56 Southern Utah, 3/7/17
- 5. 56 Rocky Mountain, 11/28/90
- 5. 56 Texas Southern, 12/29/90
- 7. 54 Sacramento State, 2/4/99
- 7. 54 Chadron State, 1/9/93
- 9. 53 at Portland State, 1/21/17
- 9. 53 Willamette, 12/7/11

### Assists

- 1. 38 Chadron State, 1/4/95
- 2. 35 Weber State, 1976-77
- 3. 34 Idaho State, 1/5/98
- 3. 34 Cal Poly Pomona, 12/27/86
- 5. 33 Eastern Washington, 12/5/86
- 6. 32 Alcorn State, 12/22/95
- 6. 32 Western Montana, 12/3/94
- 8. 31 Mississippi Valley State, 12/29/97
- 8. 31 Simon Fraser, 11/8/97
- 8. 31 Rocky Mountain, 11/28/90

### **Steals**

- 1. 18 Montana Tech, 12/6/12
- 1. 18 Western State, 12/28/89
- 3. 17 Eastern Washington, 1/4/01
- 3. 17 Western Montana, 12/3/94
- 3. 17 Weber State, 1/9/88
- 6. 16 Northern New Mexico, 12/12/09
- 6. 16 Weber State, 1/15/04
- 8. 15 Evergreen State, 12/28/07
- 8. 15 Southern Cal College, 11/22/97
- 8. 15 Alcorn State, 12/29/94
- 8. 15 St. Martin's, 11/25/89
- 8. 15 Stephen F. Austin, 12/4/89
- 8. 15 Warner Pacific, 12/30/86

### **Blocked Shots**

- 1. 12 Sacramento State, 1/8/09
- 2. 11 SD Mines, 12/3/14
- 3. 9 Idaho State, 1/26/89++++
- 4. 8 Sacramento State, 1/10/08
- 4. 8 Portland State, 2/24/05
- 4. 8 NAU, 1/22/05
- 4. 8 Idaho State, 1/7/05
- 4. 8 Nevada, 3/4/89
- 9. 7 nine tied

#### Records Available Since 1980-81 season

### BOBCAT LEADERS BY YEAR IN SCHOOL

BY FRESHMEN Points in a Season, Freshman				
578	Tyler Hall	2015-16		
407	Larry Chanay	1956-57		
406	Boyd DeTonancour			
400 406	Harald Frey	2016-17		
296	Bill Salonen	1952-53		
Reh	ounds in a Seaso			
163	Tyler Hall	2015-16		
161	Dwayne Michaels	1991-92		
128	Tryg Johnson	1981-82		
120	Nate Holmstadt	1981-82 1995-96		
122	Mike Stanny	1993-96		
121	Mike Stanny	19/7-78		
Bloc	ks in a Season, Fi	reshman		
21	Nate Holmstead	1995-96		
19	Tre Johnson	2010-11		
17	Tryg Johnson	1981-82		
15	Shea Washington	2002-03		
14	Quinn Price	2014-15		
Steals in a Season, Freshman				
Stea	als in a Season, Fr	reshman		
<b>Stea</b> 37	als in a Season, Fr Jason Erickson	<b>eshman</b> 2000-01		
37	Jason Erickson	2000-01		
37 32	Jason Erickson Casey Durham	2000-01 2004-05		
37 32 29	Jason Erickson Casey Durham Kwesi Coleman	2000-01 2004-05 1991-93		
37 32 29 <b>28</b>	Jason Erickson Casey Durham Kwesi Coleman <i>Tyler Hall</i>	2000-01 2004-05 1991-93 <b>2015-16</b>		
<ol> <li>37</li> <li>32</li> <li>29</li> <li>28</li> <li>28</li> <li>27</li> </ol>	Jason Erickson Casey Durham Kwesi Coleman <i>Tyler Hall</i> Scott Hatler Marcus Colbert	2000-01 2004-05 1991-93 <b>2015-16</b> 1992-93 2012-13		
<ul> <li>37</li> <li>32</li> <li>29</li> <li>28</li> <li>28</li> <li>27</li> <li>Assi</li> </ul>	Jason Erickson Casey Durham Kwesi Coleman <i>Tyler Hall</i> Scott Hatler Marcus Colbert sts in a Season, Fi	2000-01 2004-05 1991-93 <b>2015-16</b> 1992-93 2012-13 reshman		
37 32 29 <b>28</b> 27 <b>Assi</b> 167	Jason Erickson Casey Durham Kwesi Coleman <i>Tyler Hall</i> Scott Hatler Marcus Colbert <b>sts in a Season, F</b> Scott Hatler	2000-01 2004-05 1991-93 <b>2015-16</b> 1992-93 2012-13 reshman 1992-93		
37 32 29 <b>28</b> 27 <b>Assi</b> 167 129	Jason Erickson Casey Durham Kwesi Coleman <i>Tyler Hall</i> Scott Hatler Marcus Colbert <b>sts in a Season, F</b> Scott Hatler Jamie Hooper	2000-01 2004-05 1991-93 <b>2015-16</b> 1992-93 2012-13 <b>reshman</b> 1992-93 1997-98		
37 32 29 <b>28</b> 27 <b>Assi</b> 167 129 <i>110</i>	Jason Erickson Casey Durham Kwesi Coleman <i>Tyler Hall</i> Scott Hatler Marcus Colbert <b>sts in a Season, F</b> Scott Hatler Jamie Hooper <i>Harald Frey</i>	2000-01 2004-05 1991-93 <b>2015-16</b> 1992-93 2012-13 <b>reshman</b> 1992-93 1997-98 <b>2016-17</b>		
37 32 29 <b>28</b> 27 <b>Assi</b> 167 129 <b>110</b> 83	Jason Erickson Casey Durham Kwesi Coleman <i>Tyler Hall</i> Scott Hatler Marcus Colbert <b>sts in a Season, Fr</b> Scott Hatler Jamie Hooper <i>Harald Frey</i> Frank Brown	2000-01 2004-05 1991-93 <b>2015-16</b> 1992-93 2012-13 <b>reshman</b> 1992-93 1997-98 <b>2016-17</b> 2003-04		
37 32 29 <b>28</b> 27 <b>Assi</b> 167 129 <b>110</b> 83 79	Jason Erickson Casey Durham Kwesi Coleman <i>Tyler Hall</i> Scott Hatler Marcus Colbert <b>sts in a Season, F</b> Scott Hatler Jamie Hooper <i>Harald Frey</i>	2000-01 2004-05 1991-93 <b>2015-16</b> 1992-93 2012-13 <b>reshman</b> 1992-93 1997-98 <b>2016-17</b> 2003-04 2000-01		
37 32 29 <b>28</b> 27 <b>Assi</b> 167 129 <b>110</b> 83 79	Jason Erickson Casey Durham Kwesi Coleman <i>Tyler Hall</i> Scott Hatler Marcus Colbert <b>sts in a Season, F</b> i Scott Hatler Jamie Hooper <i>Harald Frey</i> Frank Brown Jason Erickson <b>e-Pointers in a Seas</b>	2000-01 2004-05 1991-93 <b>2015-16</b> 1992-93 2012-13 <b>reshman</b> 1992-93 1997-98 <b>2016-17</b> 2003-04 2000-01		
37 32 29 <b>28</b> 27 <b>Assi</b> 167 129 <b>110</b> 83 79 <b>Thre</b>	Jason Erickson Casey Durham Kwesi Coleman <i>Tyler Hall</i> Scott Hatler Marcus Colbert <b>sts in a Season, Fr</b> Scott Hatler Jamie Hooper <i>Harald Frey</i> Frank Brown Jason Erickson <b>e-Pointers in a Seas</b> <i>Tyler Hall</i>	2000-01 2004-05 1991-93 <b>2015-16</b> 1992-93 2012-13 <b>reshman</b> 1992-93 1997-98 <b>2016-17</b> 2003-04 2000-01 <b>on, Frosh</b>		
37 32 29 28 27 <b>Assi</b> 167 129 110 83 79 <b>Thre</b> 96	Jason Erickson Casey Durham Kwesi Coleman <i>Tyler Hall</i> Scott Hatler Marcus Colbert <b>sts in a Season, Fr</b> Scott Hatler Jamie Hooper <i>Harald Frey</i> Frank Brown Jason Erickson <b>e-Pointers in a Seas</b> <i>Tyler Hall</i> <i>Harald Frey</i>	2000-01 2004-05 1991-93 2015-16 1992-93 2012-13 reshman 1992-93 1997-98 2016-17 2003-04 2000-01 on, Frosh 2015-16 2016-17		
37 32 29 <b>28</b> 27 <b>Assi</b> 167 129 <b>110</b> 83 79 <b>Thre</b> <b>96</b> <b>70</b> 52	Jason Erickson Casey Durham Kwesi Coleman <i>Tyler Hall</i> Scott Hatler Marcus Colbert <b>sts in a Season, Fr</b> Scott Hatler Jamie Hooper <i>Harald Frey</i> Frank Brown Jason Erickson <b>e-Pointers in a Seas</b> <i>Tyler Hall</i> <i>Harald Frey</i> Danny Sprinkle	2000-01 2004-05 1991-93 <b>2015-16</b> 1992-93 2012-13 <b>reshman</b> 1992-93 1997-98 <b>2016-17</b> 2003-04 2000-01 <b>on, Frosh</b> <b>2015-16</b> <b>2016-17</b> 1995-96		
37 32 29 28 27 <b>Assi</b> 167 129 <i>110</i> 83 79 <b>Thre</b> 96 70	Jason Erickson Casey Durham Kwesi Coleman <i>Tyler Hall</i> Scott Hatler Marcus Colbert <b>sts in a Season, Fr</b> Scott Hatler Jamie Hooper <i>Harald Frey</i> Frank Brown Jason Erickson <b>e-Pointers in a Seas</b> <i>Tyler Hall</i> <i>Harald Frey</i>	2000-01 2004-05 1991-93 2015-16 1992-93 2012-13 reshman 1992-93 1997-98 2016-17 2003-04 2000-01 on, Frosh 2015-16 2016-17		

<b>BY SOPHOMORE</b> Points in a Season, Soph.			
		•	
739	Tyler Hall	2016-17	
629	Cat Thompson	1927-28	
529	Nate Holmstadt	1996-97	
512	Larry Chanay	1957-58	
498	Willie Weeks	1970-71	
Reb	ounds in a Sea	son, Soph.	
284	Jack Gillespie	1966-67	
266	Kermit Young	1962-63	
245	John Bryant	1959-60	
232	Nate Holmstadt	1996-97	
228	Doug Hashley	1979-80	
Blog	cks in a Season	, Soph.	
42	Tom Duffy	2000-01	
39	Dewey Michaels	1992-93	
29	Tre Johnson	2011-12	
24	Nate Holmstead	1996-97	
19	Austin Brown	2009-10	
Stea	als in a Season,	Soph.	
45	Casey Durham	2005-06	
39	Kwesi Coleman	1992-93	
36	Jason Erickson	2001-02	
33	Nico Harrison	1993-94	
32	Justin Brown	1999-2000	
32	Shann Ferch	1986-87	
Ass	ists in a Seasor	. Soph.	
150	Shann Ferch	1986-87	
144	Jeff Riggs	1998-99	
144	Craig Finberg	1977-78	
139	Jeff Epperly	1982-83	
119	Tony Hampton	1983-84	
3-Po	pinters in a Sea	son, Soph.	
120	Tyler Hall	2016-17	
64	Harald Frey	2017-18	
61	Danny Sprinkle	1996-97	
57	Danny Piepoli	2008-09	
56	Justin Brown	1999-2000	

### THRU SOPH YR

PointsThru Soph. Season						
1,317 Tyler Hall 2015-17						
919	Larry Chanay	1956-58				
818	Harald Frey	2016-				
776	Boyd DeTonancour	1944-46				
756	Nate Holmstad	1995-97				
Reb	oundsThru Soph.	Season				
354	Nate Holmstead	1995-97				
343	Doug Hashley	1978-80				
336	Tyler Hall	2015-17				
Bloc	ksThru Soph. Se	ason				
48	Tre Johnson	2010-12				
45	Nate Holmstead	1995-97				
42	Tom Duffy	2000-01				
Stea	alsThru Soph. Sea	ason				
77	Casey Durham	2004-06				
73	Jason Erickson	2000-02				
68	Kwesi Coleman	1991-93				
Assi	istsThru Soph. Se	ason				
275	Scott Hatler	1992-94				
212	Shann Ferch	1984-86				
211	Harald Frey	2016-18				
3-PointersThru Soph. Season						
216	Tyler Hall	2015-17				
132	Harald Frey	2016-				
113	Danny Sprinkle	1995-97				
91	Stephan Holm	2013-15				

#### **BY JUNIOR**

BY JUNIOR							
Points in a Season, Junior							
597	Cat Thompson	1928-29					
589	Tom Domako	1986-87					
579	Craig Finberg	1977-78					
571	Frank Ward 1928-2						
544	Tyler Hall 2017-1						
Reb	ounds in a Seaso	n, Junior					
344	Jack Gillespie	1967-68					
257	Rusty Smith	1974-75					
255	John Bryant	1960-61					
253	Kermit Young	1963-64					
249	Art Menefee	1991-92					
Bloc	ks in a Season, .	Junior					
47	Bill Krieger	1979-80					
43	Al Beye	2004-05					
42	Dewey Michaels	1993-94					
40	Art Menefee	1990-91					
36	Mohamed Fall	2011-12					
36	Divaldo Mbunga	2007-08					
Stea	als in a Season, J	lunior					
67	Johnny Perkins	1990-91					
59	Will Bynum	2009-10					
53	Nico Harrison	1994-95					
51	Ray Willis, Jr.	1986-87					
48	Tony Hampton	1984-85					
Assi	ists in a Season,	Junior					
156	Scott Hatler	1994-95					
144	Jeff Riggs	1998-99					
143	Johnny Perkins	1990-91					
140	Marcus Colbert	2014-15					
130	Mike Elliott	1995-96					
3-Po	ointers in a Seaso	n, Junior					
<i>99</i>	Tyler Hall	2017-18					
82	Alonzo Stephens	1988-89					
62	Danny Sprinkle	1997-98					
60	Justin Brown	2000-01					
58	Christian Moon	2011-12					

### THRU JUNIOR YR

Points I nru Junior Season				
1861 Tyler Hall	2015-			
1442 Larry Chanay	1956-59			
1226 Cat Thompson	1927-29*			
1174 Tom Domako	1984-87			
1121 Boyd DeTonancou	ır 1944-47			

#### ReboundsThru Junior Season

628	Jack Gillespie	1966-68
577	Doug Hashley	1978-81
556	Nate Holmstead	1995-98

#### BlocksThru Junior Season

89	Dewey Michaels	1991-94
63	Nate Holmstead	1995-98
48	Tre Johnson	2010-12

#### StealsThru Junior Season

108	Casey Durham	2004-07
100	Johnnie Mack	1989-92
100	Kwesi Coleman	1991-94

#### AssistsThru Junior Season

431	Scott Hatler	1992-95
295	Marcus Colbert	2012-14
257	Tom Domako	1984-87

#### 3-PointersThru JuniorSeason

315	Tyler Hall	2015-
195	Danny Sprinkle	1995-98
137	Harald Frey	2015-
130	Casey Durham	2004-07

BY SENIOR
Points in a Season, Senior

Points in a Season, Senior						
667	Tom Domako	1987-88				
602	Nate Holmstadt	1998-99				
592	Larry Chanay	1959-60				
544	Carlos Taylor	2007-08				
531	Jack Gillespie 1968-6					
Reb	ounds in a Seaso	n, Senior				
383	Jack Gillespie	1968-69				
340	Quadre Lollis	1995-96				
313	Doug Hashley	1981-82				
291	Mark Beckwith	1972-73				
258	Mike Fellows	1988-89				
Blog	ks in a Season,	Senior				
62	Al Beye	2005-06				
60	Dewey Michaels	1994-95				
57	Divaldo Mbunga	2008-09				
49	Bill Krieger	1980-81				
47	Eric Norman	2014-15				
40	Art Menefee	1991-92				
	als in a Season, S	Senior				
94	Chris Conway	1987-88				
76	Ray Willis, Jr.	1987-88				
64	Jason Erickson	2003-04				
59	Will Bynum	2008-09				
55	Kwesi Coleman 1994-9					
55	Johnny Maclin	1981-82				
Ass	ists in a Season,	Senior				
194	Chris Conway	1987-88				
177	Scott Hatler	1995-96				
159	Johnny Perkins	1991-92				
158	Marcus Colbert	2015-16				
157	Tony Hampton	1985-86				
148	Craig Finberg	1978-79				
3-Pointers in a Season, Senior						
88	Danny Sprinkle	1998-99				
69	Pete Conway	2002-03				
68	Willard Dean	1991-92				
66	Alonzo Stephens	1989-90				
65	Ja'Ron Jefferson	2005-06				

Fieldhouse Individual Scoring Records			MSU Scoring	MSU E	Big Sky Awards
Pts Player, School	Date	Opponent	Records in FF	Big Sky	<u>/ MVP</u>
,	2/20/71	MSU	Pts Team (Opp) Ye	ar 2001-02	Jason Erickson, so.
	3/3/18	MSU	123 vs. Chadron 93-		
,	2/21/16	MSU	123 vs. Rocky Mtn 90-	91 1986-87	Tom Domako, jr.
4. 44 Tom Storm, MSU	3/4/67	Portland St	121 vs. Alcorn St 95-		
	1/3/76	MSU	121 vs. Cal Poly Pomona 86-		<u>/ Newcomer of Year</u>
,	2/10/69	MSU	114 vs. Western Mont. 94- 113 vs. Nevada 86-	<sup>30</sup> 2001 02	
7. 42 Tyler Hall, MSU	12/5/16	Milwaukee	113 vs. UW-Superior 83-		
	2/8/64	MSU	112 vs. Western State 89-	90 Bia Sky	<u>/ Freshman of Year</u>
9. 41 Don Rae, MSU	1/25/64	Montana	111 vs. St. Joseph's (Ind.)75-	76 2016-17	
10. 40 Larry Chanay, MSU	12/1/59	Whitworth	111         vs. Northern NM         11-           109         vs. UM Western         17-	12 2015 16	
19. 40 Jack Gillespie, MSU	1/20/68	Montana	109 vs. Nevada 79-	0000 04	Jason Erickson
	2/1287	Weber St.	109 vs. Eastern Wash. 84-		Danny Sprinkle
11. 39 Scott Fisher, UCSB	12/23/85	MSU	109 vs. Walla Walla 13-		
13. 38 Devin Patterson, Omaha 13. 38 <b>Bill Brickhouse, MSU</b>	2/20/71	MSU Idaho St	108 vs. Alaska-Fairbanks 99-	00	
,	2/20/71	Idaho St	108vs. Mesa State78-7108vs. MSU-Billings93-7	Big Sky	/ Defensive Player of Year
16. 37 Sam Merrill, USU	11/6/18	MSU	107 vs. Montana 67-		
, - ,	2/25/17	Montana	107 vs. NAU 91-		/ a boyo
	2/4/99	Northridge	107 vs. Simon Fraser 97-		/ Top Reserve
	1/9/88	Weber St	107 vs. Miss Valley State 97-		<u>r top Keserve</u>
	2/27/60	MSU	106vs. Chadron State95-105vs. Idaho State70-		
	2/11/59	Xavier	104 vs. Texas-Arlington 14-	15	· Cooch of Voor
	2/26/60	MSU	104 vs. Portland 93-	94 DIY SKY	/ Coach of Year
	12/6/15	Omaha	104 vs. Sac State 91-		Mick Durham
23. 35 Craig Finberg, MSU	12/26/77	Seattle Pac.	104vs. CS Northridge90-1104vs. Centenary78-1		Mick Durham Mick Durham
	1/2/65	Seattle	104 vs. NAU 71-		
	1/19/68	Montana	104 vs. Portland State 66-	1000 00	Roger Craft
23. 35 S. Halimon, Utah St	1/29/68	MSU		1963-64	Roger Craft
23. 35 Ken Luckett, Idaho	2/21/86	MSU	Opp Scoring	1303-04	Roger Gran
	12/29/61	Tenn. St	Records in FF		
30. 34 Jacob Wiley, EWU	1/28/17	MSU	Records in FF		
30. 34 Carlos Taylor, MSU	1/5/08	Montana	Pts Team (Opp) Ye		
30. 34 Tony Ioane, Idaho St	3/1/69	MSU	108 Nevada 86-		
33. 33 Larry Chanay, MSU	2/3/60	Regis	106 Central Michigan 16- 105 Weber State 76-		
33. 33 Mick Durham, MSU	12/21/76	St. Joe's (Ind.)	105 Weber State 65-		
33. 33 Jared Stutzman, ISU	3/1/18	MSU	102 NAU 97-	98	
36. 32 Tyler Hall, MSU	11/15/17	UM Western	102 UCSB 85-		
36. 32 Tyler Hall, MSU	12/18/16	South Dak.	101 Utah State 18- 100 Omaha 15-		
36. 32 Michael Dison, MSU	11/28/14	UT Arlington	100 Omaha 15-	10	
	2/7/98	Northridge			
	12/5/96	Rocky Mtn.			
36. 32 Alonzo Stephens, MSU		Northern III.			
36. 32 Larry Chanay, MSU	12/12/59	Oregon			